

October 31, 2018



Vision

To Be The Best

Mission

Building Champions For Life

Focus

Student-Athlete Success



UH STRATEGIC GOALS

National Competitiveness

Student Success

Community Advancement



Local, Regional & National Recognition

Competitive Resource

http://www.uh.edu/president/vision-priorities/



DIVISION OF STUDENT AFFAIRS STRATEGIC INITIATIVES 2019-2023

- Student Success: Champion

 exceptional opportunities and
 services to support all UH students.
- Division Cohesion: Create and foster a cohesive division identity, culture, and community.

- Resources: Evaluate, actively pursue, and leverage resources to enhance the UH experience.
- Partnerships: Forge and strengthen partnerships to expand our reach into the university and greater community.




http://www.uh.edu/dsaes/about/strategic_plan/2019-2023/





2017-2018 Academic Success

- 443 Student-Athletes
- 11 Out Of 17 Teams With A 3.0 Team GPA
- 2.92 Cumulative GPA
- 2.98 Spring GPA
- 14.08 Avg. Hours Passed
- 26% of Student Athletes Made The Dean's List





Core 1101 Seminar

- Freshman Leadership
- Transitioning to College
- Vision, Goal Settings, and Motivation
- Time Management
- Mental Health
- Financial Literacy

STUDENT-ATHLETE DEVELOPMENT CURRICULUM

Leadership & Involvement

- SAAC
 - Team Impact
- Community Engagement
- Houston Women Empowered

Diversity & Inclusion

- Title IX
 - Prevention & Awareness Education

Career Development

- Financial Literacy
- Vocational Assessment
- Etiquette Dinner
- Resume Development
 - Career Fair

Estimated Time Allocation

Freshman: 1-Hour Credit Course

Sophomores:3–4 Workshops Per Year

Juniors: 3–4 Workshops Per Year

Seniors: 3–4 Workshops Per Year

















2017-18 ATHLETICS SUCCESS















2017-18 ATHLETICS SUCCESS

- 4 NCAA Individual National titles
- Men's Track & Field placed 3rd in the NCAA Championship, its first podium since 1959.
- Men's Basketball secured its 1st NCAA tournament win since 1984
- Football made its 5th straight bowl appearance.
- 13 of 17 Teams represented in NCAA post-season.
- 11 Teams posted a 3.0 or higher cumulative GPA.
- 32 American Conference individual or relay champions.
- Ed Oliver becomes the 1st underclassmen to win the prestigious Outland Trophy











LEARFIELD CUP STANDINGS

NCAA COMPETITIVE BENCHMARK FOR OVERALL PROGRAM PERFORMANCE



AMERICAN ATHLETIC CONFERENCE


	SCHOOL	17-18 RANK	# OF SPORTS	BUDGET (16-17)	
1	HOUSTON	67	17	\$55 million	
2	UCONN	84	24	\$83 million	
3	USF	85	19	\$48 million	
4	UCF	86	16	\$56 million	
5	Cincinnati	104	19	\$63 million	
6	Memphis	127	19	\$48 million	
7	SMU	128	17	Private	
8	Tulsa	135	17	Private	
9	Temple	174	19	Unreported	
10	ECU	240	20	\$48 million	
11	Tulane	258	16	Private	





NATIONAL COMPARATORS

NAIIC	INAL COMPANA	O _V 3			
ʻ18 RANK	SCHOOL		CONFERENCE	# OF SPORTS	BUDGET (16-17)
61	Utah	P5	PAC-12	19	\$82 million
67	HOUSTON	P6	American	17	\$55 million
72	Kansas State	P5	Big-12	16	\$74 million
80	Washington St.	P5	PAC-12	17	\$72 million
95	Boston College	P5	ACC	25	Private
107	Rutgers	P5	Big Ten	24	\$99 million
111	Pittsburgh	P5	ACC	19	Unreported
121	Ga. Tech	P5	ACC	17	\$85 million





UNIVERSITY EXPOSURE

- 2 Football Games Over 2 Million Viewers:
 - Houston-Texas Tech (4.2 million)
 - Houston-Fresno State (2.1 million)
- 4.6 Local Viewership Rating for Houston-Texas Tech Football Game :
 - Oklahoma-Ohio State (4.2)
 - Oklahoma-TCU (4.2)
 - Texas A&M-Florida (4.0)
 - Oklahoma-Texas (3.0)
- With Ed Oliver, Houston landed a Sports Illustrated cover for the second time in the last three years.
- More than 5.5 million watched Men's Basketball in NCAA Tournament.









FERTITTA CENTER





Opening December 1, 2018



INDOOR PRACTICE FACILITY





DOMINIC & ELLEN NG ACADEMIC CENTER FOR EXCELLENCE





Opened August 2018



COUGAR DEN





Opened June 2018





Completed February 2018

Softball Stadium Improvements: Hitting Facility & Video Board



Opening December 2018



BASEBALL CLUBHOUSE



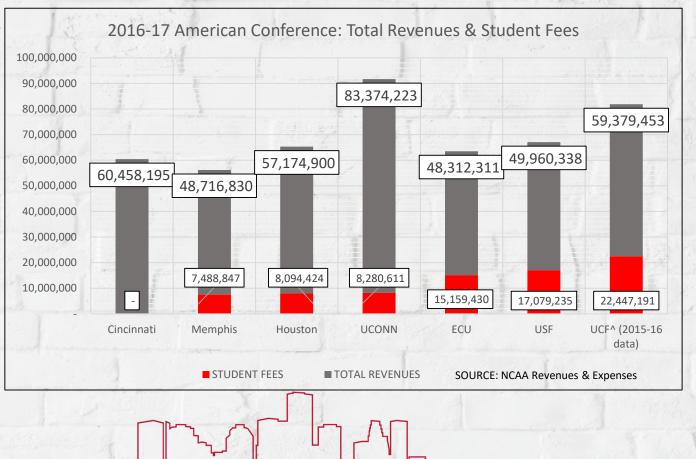


Opening March 2019



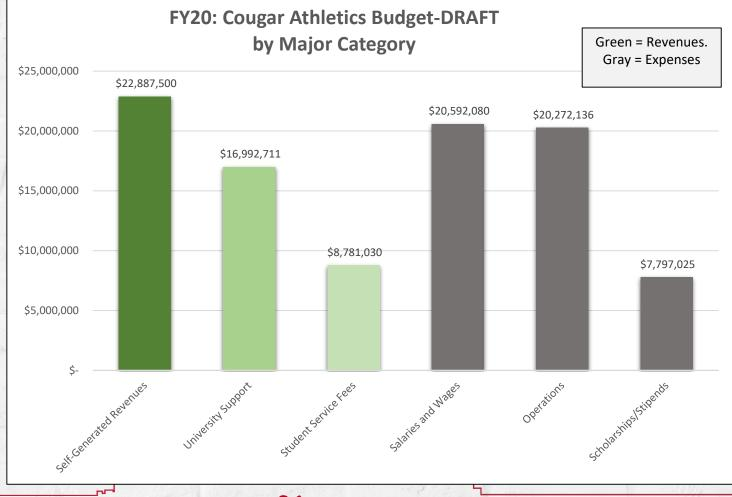
Student Service Fees: American Athletic Conference Comparisons

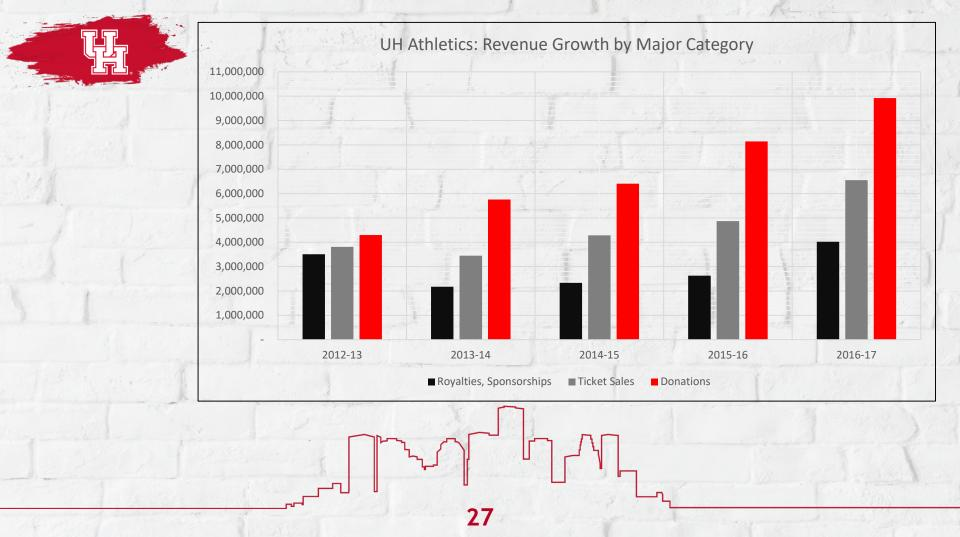
















ALLOCATION OF STUDENT FEE REFERENDUM FUNDING

Total Present Value

(Figure provided by UH A&F)

Commitment Toward TDECU Stadium

Remaining Balance

\$56,962,405

\$45,960,035

\$11,002,370

ALLOCATED PROJECTS

Guy V. Lewis Basketball Center

LED & Auxiliary Boards

Hofheinz Locker Room/Floor Renovation

Remaining Balance for Fertitta Center

\$5,000,000

\$984,558

\$458,988

\$4,558,824



Your support is greatly appreciated

GO COOGS!

