Transferring a Call

Transfer a Call Using Blind Transfer

When you use Blind call transfers, calls transfer as soon as the recipient's line connects.

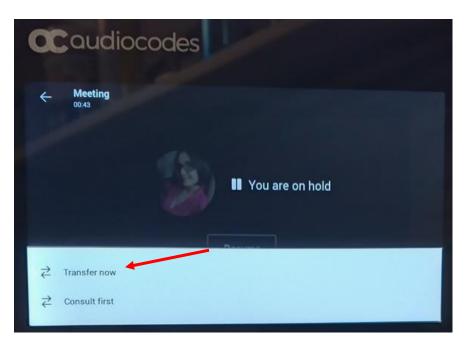
1. During an active call, tap the **three dots**.



2. Tap Transfer.

	Caudiocodes
00	Put call on hold
CC	Turn on live captions
₹	Transfer
C.F	Park Call
	Dial pad

3. Tap Transfer now.



4. Search for a **contact** and tap the **name**.



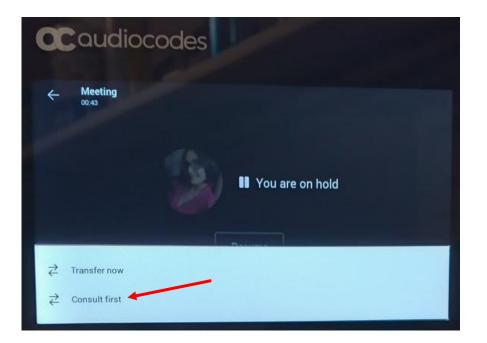
Transfer a Call Using Consultative Transfer

When you use consultative call transfers, you can speak with the recipient and then manually complete the transfer.

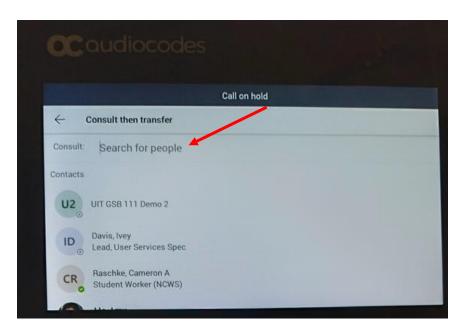
1. During an active call, tap the **three dots**.



2. Tap **Consult first**.



3. Search for a **contact** and tap the **name**.



- 4. Consult with the contact and then tap the phone icon.
- 5. Tap **OK** to confirm transfer.

