UNIVERSITY OF HOUSTON SYSTEM ADMINISTRATION

IPEDS Survey

Finance Section for Public Institutions

For The Year Ended August 31, 2007

Finance 2007-08

Institution: University of Houston-System Administration (229407)

Finance - Public institutions

Reporting Standard

Please indicate which reporting standards are used to prepare your financial statements:

- GASB (Governmental Accounting Standard Board), using standards of GASB 34 & 35
- FASB (Financial Accounting Standard Board)

Please consult your business officer for the correct response before saving this screen. Your response to this question will determine the forms you will receive for reporting finance data.

Institution: University of Houston-System Administration (229407)

Finance - Public institutions

General Information

Finance - Public Institutions

To the extent possible, the finance data requested in this report should be provided from your institution's audited General Purpose Financial Statement (GPFS). Please refer to the instructions specific to each page of the survey for detailed instruction and references.

1. Fiscal Year calendar

This report covers financial activities for the 12-month fiscal year: (The fiscal year reported should be the most recent fiscal year ending before October 1, 2007.)

Beginning: month/year (MMYYYY)Month:9Year:2006And ending: month/year (MMYYYY)Month:8Year:2007

2. Audit Opinion

Did your institution receive an unqualified opinion on its General Purpose Financial Statements from your auditor for the fiscal year noted above? (If your institution is audited only in combination with another entity, answer this question based on the audit of that entity.)

Unqualified
O
Qualified
O
Don't know

3. GASB Statement No. 34 offers three alternative reporting models for special-purpose governments like colleges and universities. Which model is used by your institution ?

- Business Type Activities
- O Governmental Activities
- O Governmental Activities with Business-Type Activities

4. If your institution participates in intercollegiate athletics, are the expenses accounted for as auxiliary enterprises or treated as student services?

- O Auxiliary enterprises
- C Student services
- Obes not participate in intercollegiate athletics
- O Other (specify in caveats box below)

5. Does this institution or any of its foundations or other affiliated organizations own endowment assets ?

- Yes (report endowment assets)
- Ó No

6. Component Units

Each discretely presented <u>component unit</u> should be reported in the same manner and amounts as included on the face of the institution's GPFS. There should be one Finance Survey component unit form (Part F or G) completed for each column on the face of the GPFS **other than the institution itself**, whether that column represents a single component unit or a combination of component units.



Number of component unit columns on GPFS using FASB standards

Number of component unit columns on GPFS using GASB standards

Caveats:

Institution: University of Houston-System Administration (229407)

Part A - Statement of Net Assets

Fiscal Year 2007

Report in whole dollars only

Line no.		Current year amount	Prior year amount
	Current Assets		
01	Total <u>Current Assets</u>	54,305,862	92,189,835
	Noncurrent Assets		
02	Capital assets - depreciable (gross)	13,355,161	13,181,977
03	Accumulated depreciation (enter as a positive amount)	3,711,153	3,095,908
04	Other noncurrent assets (CV) CV=[A05-(A02-A03)]	650,141,390	572,757,450
05	Total noncurrent assets	659,785,398	582,843,519
06	Total assets (CV) CV =(A01+A05)	714,091,260	675,033,354
	Current Liabilities		
07	Long-term debt, current portion	0] 0
08	Other <u>current liabilities</u> (CV) CV=(A09-A07)	491,687,825	487,939,792
09	Total current liabilities	491,687,825	487,939,792
	Noncurrent Liabilities		
10	Long-term debt	0	0
11	Other noncurrent liabilities (CV) CV=(A12-A10)	517,693	427,091
12	Total noncurrent liabilities	517,693	427,091
13	Total liabilities (CV) CV =(A09+A12)	492,205,518	488,366,883
	Net Assets		
14	Invested in capital assets, net of related debt	24,414,331	23,025,237
15	Restricted-expendable	10,822,529	9,958,600
16	Restricted-nonexpendable	51,741,253	49,866,676
17	<u>Unrestricted</u> (CV) CV=[A18-(A14+A15+A16)]	134,907,629	103,815,958

Total Net assets (CV)

18	CV=(A06-A13)	221,885,742	186,666,471

CV= Calculated Value

CAVEATS

Institution: University of Houston-System Administration (229407)


Part A - Plant, Property, and Equipment

Fiscal Year 2007

Report in whole dollars only

Line No	. Description	Beginning balance	Additions	Retirements (CV)	Ending balance
	Plant, Property, and Equipment				
21	Land & land improvements	5,852,980	3,590	0	5,856,570
22	Infrastructure	0	0	0	0
23	Buildings	10,067,550	0	0	10,067,550
24	Equipment	2,521,927	514,752	341,568	2,695,111
25	Art and library collections	592,500	0	0	592,500
	Property obtained under capital leases	~			
26	(if not included in equipment)	0	0	0	0
27	Construction in progress	1,181,521	2,556,805	0	3,738,326
28	Accumulated depreciation	3,095,908	930,408	315,163	3,711,153

CV = (Beginning Balance + Additions - Ending Balance)



Institution: University of Houston-System Administration (229407)

Part B - Revenues and Other Additions

Fiscal Year 2007

Report in whole dollars only

Line No.	Source of Funds	Current year amount	Prior year amount
	Operating Revenues		
01	Tuition & fees, after deducting discounts & allowances	0	0
	Grants and contracts - operating		
02	Federal operating grants and contracts	5,000	78,000
03	State operating grants and contracts	66	44
04	Local/private operating grants and contracts	0	0
05	Sales & services of <u>auxiliary enterprises,</u> after deducting <u>discounts & allowances</u>	0	0
08	Other sources - operating (CV) CV= [B09-(B01++B07)]	C	0
09	Total operating revenues	5,066	78,044

Institution: University of Houston-System Administration (229407)

Part B - Revenues and Other Additions

Fiscal Year 2007

Report in whole dollars only

Line No.	Source of funds	Current year amount	Prior year amount
	Nonoperating Revenues		
10	Federal appropriations	0] 0
11	State appropriations	3,807,472	3,630,585
12	Local appropriations, education district taxes, & similar support	0] 0
	Grants-nonoperating		
13	Federal nonoperating grants	0] 0
14	State nonoperating grants	0] 0
15	Local nonoperating grants	0] 0
16	Gifts, including contributions from affiliated organizations	509,951	655,045
17	Investment income	35,977,847	17,287,453
18	Other nonoperating revenues (CV) CV=[B19-(B10++B17)]	27,051,192	2 22,924,229
19	Total nonoperating revenues	67,346,462	44,497,312

Institution: University of Houston-System Administration (229407)

Part B - Revenues and Other Additions

Fiscal Year 2007

Report in whole dollars only

Line No.	Resource of funds	Current year amount	Prior year amount	
	Other Revenues and Additions			
20	Capital appropriations	0] 0	
21	Capital grants & gifts	0] 0	
22	Additions to permanent endowments	2,000	1,947,392	
23	Other revenues & additions (CV) CV=[B24-(B20++B22)]	5,584,561	4,400,770	
24	Total other revenues and additions	5,586,561	6,348,162	
25	Total all revenues and other additions (CV) CV=(B09+B19+B24)	72,938,089	50,923,518	

CV = Calculated Value

	A DESCRIPTION OF THE OWNER OWNER OF THE OWNER OWNER OF THE OWNER
	A CONTRACTOR OF
	SUPERIOR DESCRIPTION

Institution: University of Houston-System Administration (229407)

Part C - Expenses and Other Deductions

	Fiscal Year 2007							
	Report in whole dollars only							
		1		2	3	4	5	
Line No.	Description	Cun	rent year total	Salaries & wages	Employee fringe benefits	Depreciation	All other	
	Operating Expenses							
01	Instruction		0	0	0	0	0	
02	Research		353,195	215,000	33,353	0	104,842	
03	Public service	-	0	0	0	0	0	
05	Academic support	-	3,443,455	876,796	177,652	0	2,389,007	
06	Student services		234,240	192,923	31,717	0	9,600	
07	Institutional support		8,713,126	4,773,056	1,581,036	0	2,359,034	
08	Operation & maintenance of plant		710,041	114,319	385,109	0	210,613	
09	Depreciation		930,408			930,408		
10	Scholarships and fellowships expenses, excluding discounts & allowances (do not include work study here)	٩	491,994				491,994	
11	Auxiliary enterprises		0	0	0	0	0	
14	Other expenses & deductions (CV) CV=[C15- (C01++C13)]		5,000	0	0	0	5,000	
15	Total operating expenses		14,881,459	6,172,094	2,208,867	930,408	5,570,090	
	Prior year amount		15,284,132	6,149,212	1,532,367	0	7,602,553	


Institution: University of Houston-System Administration (229407)

Part C - Expenses and Other Deductions

	Fiscal Year 2007						
	Report in whole dollars only						
		1	2	3	4	5	
Line No.	Description	Current year total	Salaries & wages	Employee fringe benefits		All other	
	Nonoperating Expenses and Deductions						
16	Interest	0				0	
17	Other nonoperating expenses & deductions (CV) CV=(C18-C16)	23,210,847	0	0	0	23,210,847	
18	Total nonoperating expenses & deductions (CV) CV=(C19-C15)	23,210,847	0	0	0	23,210,847	
19	Total expenses & deductions	38,092,306	6,172,094	2,208,867	930,408	28,780,937	
	Prior year amount	68,340,446	6,149,212	1,532,367	0	60,658,867	

CV = Calculated Value

CAVEATS



http://surveys.nces.ed.gov/IPEDS/DataForms.aspx

User ID: P72294071

Institution: University of Houston-System Administration (229407)

Part D - Summary of Changes In Net Assets

Fiscal Year 2007

Line No.	Description	Current year amount	Prior year amount
01	Total revenues & other additions (from B25)	72,938,089	50,923,518
02	Total expenses & deductions (from C19)	38,092,306	68,340,446
03	Increase in net assets during year (CV) CV =(D01-D02)	34,845,783	-17,416,928
04	Net assets beginning of year	186,666,471	204,083,399
05	Adjustments to beginning net assets (CV) CV=[D06-(D03+D04)]	373,488	0
06	Net assets end of year (from A18)	221,885,742	186,666,471

CV = Calculated Value



Institution: University of Houston-System Administration (229407) User ID: P72294071 **Part H - Details of Endowment Assets** Fiscal Year 2007 Report in whole dollars only **Prior Year** Line Value of Endowment Assets **Market Value** Amounts No. Include not only endowment assets held by the institution, but any assets held by private foundations affiliated with the institution. 149,308,055 165,092,401 01 Value of endowment assets at the beginning of the fiscal year 183,472,798 Value of endowment assets at the end of the fiscal year 149,308,055 02

Part J - Revenue Data for Bureau of Census

Institution: University of Houston-System Administration (229407)

Part J - Revenues (Census Bureau)

Fiscal Year 2007

				Amount		
S	ource and type	Total for all funds and operations (includes endowment funds, but excludes component units)	Education and general/independent operations	Auxiliary enterprises	Hospitals	Agriculture extension/experiment services
		(1)	(2)	(3)	(4)	(5)
01	Tuition and fees	0	0			
02	Sales and services	0	0	0		0
03	Federal grants/contracts (excludes Pell Grants)	5,000	5,000	0	0	0
	Revenue from th	e state government	:			
04	State appropriations, current & capital	3,807,472	3,807,472	0	0	0
05	State grants and contracts	66	66	0	0	0
	Revenue from lo	cal governments:				
06	Local appropriation, current & capital	0	0	0	0	0
07	Local government grants/contracts	0	0	0	0	0
08	Receipts from property and non-property taxes	0				
09	Gifts and private grants, including capital grants	509,951				
	Interest earnings	2,259,573				
	<u>Dividend</u> earnings	0				
12	Realized capital gains	13,394,306				


Part K - Expenditure Data for Bureau of Census

Institution: University of Houston-System Administration (229407)

Part K - Expenditures

Fiscal Year 2007

			Amount		
Category	Total for all funds and operations (includes endowment funds, but excludes component units)	Education and general/ independent operations	Auxiliary enterprises	Hospitals	Agriculture extension/ experiment services
	(1)	(2)	(3)	(4)	(5)
01 Salaries and wages	6,172,094	6,172,094	0		0
02 Employee benefits, total	2,208,867	2,208,867	0		0
Payment to state 03 retirement funds (maybe included in line 02 above)	475,876	475,876	0	0	0
04 Current expenditures other than salaries	6,008,505	6,008,505	0	0	0
Capital outlay:					
05 Construction	2,556,805	2,556,805	0	0	0
06 Equipment purchases	514,752	514,752	0	0	0
07 Land purchases	3,590	3,590	0	0	0
Interest on debt 08 outstanding, all funds & activities	0				
09 Scholarships/fellowships	;				




Institution: University of Houston-System Administration (229407)

Part L - Debt and Assets, page 1

Part L - Debt and Assets Fiscal Year 2007

Debt			
Cate	gory	Amount	
01	Long-term debt outstanding at beginning of fiscal year		0
02	Long-term debt issued during fiscal year		0
03	Long-term debt retired during fiscal year		0
04	Long-term debt outstanding at end of fiscal year		0
05	Short-term debt outstanding at beginning of fiscal year		0
06	Short-term debt outstanding at end of fiscal year		0

CAVEATS



User ID: P72294071

Print Forms (data)

User ID: P72294071

Institution: University of Houston-System Administration (229407)

Part L - Debt and Assets, page 2

Part L - Debt and Assets (page 2) Fiscal Year 2007

Assets

Category	Amount
07 Total cash and security assets held at end of fiscal year in sinking or debt service funds	0
08 Total cash and security assets held at end of fiscal year in bond funds	0
09 Total cash and security assets held at end of fiscal year in all other funds	31,015,475

	and the second	
The second se		Sweeze
		141
1		52000 E
1		
1		
1		
1		1923
		1956
		· · · · · · · · · · · · · · · · · · ·
		Linning

Institution: University of Houston-System Administration (229407) User ID: P72294071

Number	Source	Location	Description	Severity	Accepted
Screen: I	Part 1				
1	Row 15 Column 3	Screen Entry	The number entered, 5066, has an expected range of between 39022 and 117066 based on last year's amount. Please explain this difference.	Explanation	Yes
Reason:	of decrea		cted between fiscal year 2006 and 2007 Generation Grants received from the Texa		

Print Forms (data)

Print Form(s) GoBack