

Texas Poll





Q1. Many people are busy and don't get a chance to vote in every election. In many states, early voting and vote-by-mail has already started, while in other states voting only takes place on election day. Thinking ahead to the November 2020 election, what would you say the chances are that you will vote in the election for President, U.S. Congress, and other state offices?

	TX						Ind/			18-	30-		HS	Some		Pre	Post
	Reg	White	Lat	Oth	Dem	GOP	Oth	Male	Female	29	49	50+	or <	Coll	Coll	Debate	Debate
I have already voted- using absentee or mail ballot by US Mail	16%	15%	18%	18%	16%	16%	17%	19%	14%	21%	18%	13%	16%	17%	15%	17%	14%
I have already voted- dropping an absentee or mail ballot in drop box	3%	3%	2%	3%	4%	1%	3%	5%	1%	4%	2%	3%	4%	2%	3%	3%	2%
I have already voted - using early, in-person voting	29%	29%	30%	27%	29%	31%	25%	26%	32%	20%	20%	39%	24%	26%	35%	25%	37%
Almosť certain I will vote	42%	44%	37%	40%	44%	41%	41%	41%	43%		45%	39%	47%	44%	36%	45%	35%
Probably will vote	6%	6%	8%	4%	5%	8%	6%	7%	6%	8%	8%	5%	5%	5%	8%	6%	7%
Chances are 50-50	2%	2%	3%	4%	2%	2%	4%	3%	2%	2%	4%	1%	1%	3%	3%	2%	3%
Probably will NOT vote	1%	1%	1%	3%	1%	1%	3%	*%	3%		2%	1%	2%	2%	*%	2%	-
Certain that I won't vote	*%	-	1%	1%	1%	_	1%	*%	1%	1%	1%	*%	1%	*%		*%	1%
TOTAL VOTED	48%	47%	50%	48%	48%	48%	45%	50%	46%	45%	40%	54%	44%	45%	52%	45%	54%

Q2. During the 2020 election and campaign, did anyone from a campaign, political party, or a community organization contact you to ask you to vote, or register to vote?

	TX Reg	White	Lat	Oth	Dem	GOP	Ind/ Oth	Male	Female		30- 49	50+	HS or <	Some Coll	Co11	Pre Debate	Post Debate
Yes, people from the	35%	30%	40%	53%	52%	20%	35%	31%	40%	57%	29%	31%	33%	39%	35%	34%	39%
Democratic side Yes, people from the	29%	33%	24%	16%	14%	46%	23%	31%	26%	21%	31%	30%	18%	27%	38%	25%	36%
Republican side Yes, people from non-	4%	3%	6%	7%	3%	2%	9%	4%	4%	2%	2%	6%	5%	3%	5%	3%	7%
partisan community groups Yes, people from a Latino	1%	-	5%	-	1%	1%	1%	1%	1%	2%	2%	*%	*%	1%	1%	1%	1%
based community group No, nobody contacted me	46%	49%	43%	36%	44%	43%	54%	47%	45%	33%	46%	51%	56%	48%	36%	49%	40%

Q3. Were the people who contacted you Latinos, non-Latinos, or both?

	TX Reg	White	Lat	Oth	Dem	GOP	Ind/ Oth	Male	Female	18- 29	30- 49	50+	HS or <	Some Coll	Co11	Pre Debate	Post Debate
Latinos	8%	3%	27%	-	12%	7%	2%	10%	6%	8%	11%	5%	14%	4%	7%	9%	6%
Non-Latinos	30%	32%	12%	47%	32%	31%	27%	37%	25%	27%	32%	31%	28%	30%	33%	23%	43%
Both	25%	20%	38%	27%	30%	19%	27%	30%	20%	24%	33%	18%	27%	22%	25%	29%	17%
Don't know	37%	45%	24%	26%	27%	43%	43%	22%	50%	40%	23%	46%	32%	43%	35%	39%	34%



Latino Presidential Poll: Texas GenPop – October 2020



Q4. In which of the following ways were you contacted?

	TX Reg	White	Lat	Oth	Dem	GOP	Ind/ Oth	Male	Female	18- 29	30- 49	50+	HS or <	Some Coll	Co11	Pre Debate	Post Debate
Someone came to my home Phone call Text message Email Direct message on social	17% 41% 51% 37% 13%	50% 36%	13% 43% 46% 34% 12%	17% 31% 61% 43% 15%	16% 39% 57% 39% 16%	23% 47% 42% 39% 15%	5% 31% 58% 28% 3%	23% 43% 46% 43% 16%	11% 39% 55% 32% 10%	18% 34% 59% 26% 10%	26% 38% 52% 43% 17%	9% 47% 46% 37% 11%	20% 33% 51% 19% 11%	12% 47% 57% 33% 10%	18% 40% 47% 50% 16%	14% 40% 52% 34% 14%	20% 41% 49% 42% 11%
media Mail sent to my house Someone talked to me on the street, outside a store or something similar	35% 5%		28% 7%	33% 10%	28% 7%	42% 6%	34%	32% 8%	37% 3%	21% 2%	35% 9%	42% 4%	24% 9%	37% 3%	40% 5%	31% 5%	41% 6%





Q5. Overall, what are the most important issues that you want for the next president to address?

	TX Reg	White	Lat	Oth	Dem	GOP	Ind/ Oth	Male	Female	18- 29	30- 49	50+	HS or <	Some Coll	Co11	Pre Debate	Post Debate
Responding to Coronavirus /	45%	42%	56%	47%	58%	31%	49%	50%	41%	49%	44%	45%	46%	46%	45%	46%	45%
Lowering the costs of health care	32%	31%	33%	36%	36%	28%	32%	33%	32%	26%	26%	39%	32%	31%	33%	30%	35%
Improving wages and incomes Unemployment / Creating	21% 27%	19% 27%	26% 25%	21% 30%	19% 25%	19% 29%	26% 26%	18% 25%	23% 29%	27% 27%	29% 33%	12% 22%	25% 29%	20% 24%	18% 28%	21% 28%	19% 25%
more jobs Protecting immigrant rights	11%	9%	15%	12%	15%	9%	7%	11%	11%	19%	12%	7%	14%	7%	12%	11%	11%
Stopping discrimination against immigrants and Latinos	7%		16%	12%	10%	6%	7%	8%	7%	7%	10%	6%	12%	5%	6%	7%	9%
Criminal justice and police reform	13%	10%	11%	29%	19%	7%	12%	13%	12%	20%	15%	8%	12%	16%	10%	15%	9%
Improving K-12 education and schools	7%	7%	7%	7%	7%	9%	5%	6%	8%	7%	9%	5%	5%	5%	11%	6%	9%
Addressing the rising cost of college and vocational schooling	2%	2%	3%	2%	2%	2%	2%	2%	2%	2%	5%	1%	1%	1%	4%	2%	3%
Lowering taxes Decrease government	13% 6%	13% 8%	10% 5%	16% 2%	9% 2%	17% 10%	12% 8%	13% 8%	13% 5%	16% 1%	11% 2%	13% 12%	11% 6%	15% 6%	12% 8%	9% 7%	20% 6%
spending Combating climate change and pollution	7%	7%	5%	7%	11%	3%	7%	8%	6%	2%	5%	10%	4%	5%	11%	6%	8%
Creating more affordable	3%	4%	4%	2%	4%	3%	5%	1%	6%	12%	3%	1%	3%	7%	*%	3%	4%
housing Addressing rising rent and	3%	4%	2%	4%	4%	1%	5%	3%	4%	5%	5%	2%	4%	3%	3%	3%	3%
homelessness Addressing mass shootings	5%	6%	3%	3%	4%	6%	3%	4%	5%	3%	4%	6%	3%	7%	3%	3%	7%
and gun safety policy Lowering the cost of	3%	3%	4%	2%	5%	2%	1%	2%	4%	7%	3%	1%	3%	4%	2%	3%	2%
college Protecting women's	4%	4%	5%	3%	8%	1%	1%	2%	5%	6%	4%	3%	1%	3%	7%	3%	6%
reproductive health Limiting abortion	5%	7%	4%	1%	1%	11%	2%	3%	8%	2%	6%	7%	9%	5%	3%	6%	5%
Stopping Pelosi and the Democratic agenda	16%	22%	5%	5%	1%	30%	17%	17%	15%	2%	9%	27%	11%	18%	18%	17%	14%
Stopping Trump and the Republican agenda	11%	9%	13%	20%	22%	2%	10%	11%	12%	13%	9%	12%	9%	15%	9%	10%	13%
Border security to control immigration	13%	18%	4%	2%	2%	23%	14%	15%	11%	3%	9%	20%	7%	15%	15%	13%	13%
Combating terrorism Reducing crime	5% 9%	5% 10%	6% 5%	1% 9%	2% 7%	6% 11%	5% 9%	7% 10%	2% 7%	1% 10%	6% 12%	5% 6%	2% 10%	5% 6%	7% 11%	5% 8%	4% 9%
Getting gangs and drugs off the streets	3%	3%	3%	4%	1%	4%	5%	2%	3%	5%	1%	3%	3%	4%	2%	3%	4%
Eliminating voter	2%	1%	2%	5%	4%	*%	*%	3%	*%	1%	*%	3%	2%	2%	1%	1%	3%
suppression Other	4%	4%	2%	5%	3%	3%	6%	4%	4%	4%	4%	4%	3%	7%	1%	5%	2%

Q6. Overall, do you approve or disapprove of the way Donald Trump is handling his job as President?

	TX Reg	White	Lat	Oth	Dem	GOP	Ind/ Oth	Male	Female	18- 29	30- 49	50+	HS or <	Some Coll	Co11	Pre Debate	Post Debate
Strongly approve Somewhat approve	32% 19%		21% 14%	13% 21%	5% 5%	68% 21%	13% 39%	33% 19%	31% 19%	17% 14%	37% 22%	33% 20%	31% 18%		40% 17%	32% 20%	31% 19%
Somewhat disapprove	12%	10%	15%	18%	16%	5%	18%	14%	10%	21%	12%	9%	14%	12%		12%	12%
Strongly disapprove	37%		50%		73%		31%	34%	39%	48%	29%	38%				36%	39%
TOTAL APPROVE TOTAL DISAPPROVE	51% 49%		35% 65%	34% 66%	10% 90%	89% 11%	52% 48%	52% 48%	50% 50%	31% 69%	59% 41%	54% 46%	499 519			52% 48%	50% 50%





Q7. Overall, do you approve or disapprove of the way Donald Trump is handling the U.S. economy?

	TX Reg	White	Lat	Oth	Dem	GOP	Ind/ Oth	Male	Female	18- 29	30- 49	50+	HS or <	Some Coll		Pre Debate	Post Debate
Strongly approve Somewhat approve Somewhat disapprove Strongly disapprove TOTAL APPROVE TOTAL DISAPPROVE	36% 19% 12% 33% 55% 45%	19% 8% 27% 65%	21% 18% 18% 44% 38% 62%	15% 17% 21% 47% 32% 68%	69% 14%	74% 16% 4% 6% 90%	24% 34% 18% 24% 59% 41%	39% 17% 13% 30% 57% 43%	34% 19% 11% 36% 53% 47%	20% 46% 34%	40% 20% 14% 27% 60% 40%	42% 18% 7% 33% 60% 40%	34% 18% 14% 34% 52% 48%	11% 39% 49%	17% 10% 27% 63%	37% 20% 11% 32% 56% 44%	36% 16% 13% 35% 52% 48%

Q8. Overall, do you approve or disapprove of the way Donald Trump is handling the coronavirus pandemic?

	TX						Ind/			18-	30-		HS	Some		Pre	Post
	Reg	White	Lat	Oth	Dem	GOP	Oth	Male	Female	29	49	50+	or <	Coll	Coll	Debate	Debate
Strongly approve	28%	35%	17%	11%	5%	59%	13%	30%	26%	16%	35%	28%	29%	24%	32%	28%	28%
Somewhat approve	19%	21%	15%	16%	5%	25%	32%	19%	20%	11%	20%	22%	18%	16%	24%	19%	20%
Somewhat disapprove	12%	11%	12%	16%	12%	9%	18%	14%	10%	19%	11%	11%	13%	14%	10%	14%	10%
Strongly disapprove	40%	32%	55%	57%	78%	8%	37%	36%	44%	54%	34%	40%	40%	46%	35%	39%	43%
TOTAL APPROVE	47%	57%	32%	27%	10%	83%	45%	49%	46%	27%	55%	50%	46%	40%	55%	47%	47%
TOTAL DISAPPROVE	53%	43%	68%	73%	90%	17%	55%		54%	73%	45%	50%			45%	53%	53%

Q8. What about your governor, do you approve or disapprove of the way the governor here in [STATE] is handling the coronavirus pandemic?

	TX Reg	White	Lat	oth	Dem	GOP	Ind/ Oth	ма1е	Female	18- 29	30- 49	50+	HS or <	Some Coll	Co11	Pre Debate	Post Debate
Strongly approve Somewhat approve Somewhat disapprove Strongly disapprove TOTAL APPROVE TOTAL DISAPPROVE	24% 36% 20% 20% 60% 40%	28% 39% 17% 16% 67% 33%	23% 27% 50%	13% 34% 30% 23% 47% 53%	29% 34% 38%		12% 44% 21% 23% 56% 44%	28% 35% 18% 19% 63% 37%	21% 37% 22% 20% 58% 42%	22% 26% 25% 26% 49% 51%	30% 37% 19% 14% 67% 33%	21% 39% 19% 21% 60% 40%		22% 23%	28% 40% 15% 17% 68% 32%	24% 39% 18% 19% 62% 38%	25% 31% 24% 20% 56% 44%

Q10. Please indicate your overall opinion of: Former Vice President Joe Biden

	TX						Ind/			18-	30-		HS	Some		Pre	Post
	Reg	White	Lat	Oth	Dem	GOP	Oth	Male	Female	29	49	50+	or <	Co11	Coll	Debate	Debate
Very favorable	29%	24%	38%	39%	56%	11%	17%	31%	27%	34%	27%	28%	31%	26%	29%	31%	25%
Somewhat favorable	21%	16%	29%	34%	33%	12%	16%	18%	24%	28%	25%	15%	16%	22%	24%	19%	25%
Somewhat unfavorable	11%	13%	7%	13%	5%	13%	19%	14%	10%	14%	12%	10%	8%	12%	13%	10%	15%
Very unfavorable	33%	43%	19%	12%	4%	59%	36%	34%	33%	20%	26%	44%	34%	33%	33%	35%	31%
TOTAL FAVORABLE	50%	39%	67%	73%	89%	23%	33%	49%	51%	62%	52%	43%	47%	48%	53%	50%	50%
TOTAL UNFAVORABLE	45%	55%	26%	25%	9%	72%	55%	47%	43%		38%	54%	43%	45%	46%		46%
No opinion	4%	4%	6%	-	2%	3%	8%	3%	4%	3%	6%	2%	6%	4%	1%	4%	3%
Haven't heard enough to say	2%	2%	1%	3%	*%	1%	4%	1%	2%	1%	4%	1%	3%	2%	*%	3%	*%





Q11. Please indicate your overall opinion of: President Donald Trump

	TX						Ind/			18-	30-		HS	Some		Pre	Post
	Reg	White	Lat	Oth	Dem	GOP	Oth	Male	Female	29	49	50+	or <	Coll	Coll	Debate	Debate
Very favorable	33%	42%	20%	9%	5%	69%	15%	34%	32%	17%	36%	37%	33%	25%	40%	33%	33%
Somewhat favorable	15%	16%	10%	19%	4%	18%	28%	16%	15%	12%	18%	15%	12%	18%	15%	16%	13%
Somewhat unfavorable	8%	8%	11%	6%	10%	5%	10%	10%	6%	12%	9%	6%	8%	9%	7%	9%	7%
Very unfavorable	42%	33%	55%	65%	80%	7%	42%	39%	44%	56%	34%	42%	43%	46%	37%	40%	46%
TOTAL FAVORABLE	48%	58%	30%	28%	9%	88%	43%	50%	47%	29%	54%	51%	45%	43%	55%	49%	46%
TOTAL UNFAVORABLE	50%	40%	66%	71%	90%	12%	52%	50%	51%	68%	43%	48%	51%	55%	44%	49%	53%
No opinion	2%	1%	4%	1%	1%	*%	5%	1%	2%	2%	3%	1%	3%	2%	*%	2%	1%
Haven't heard enough to say	*%	_	*%	-	*%	-	_	-	*%	-	-	*%	*%	_	-	*%	_

Q12. Please indicate your overall opinion of: Vice President Mike Pence

	TX Reg	White	Lat	oth	Dem	GOP	Ind/ Oth	ма1е	Female	18- 29	30- 49	50+	HS or <	Some Coll	Co11	Pre Debate	Post Debate
Very favorable Somewhat favorable Somewhat unfavorable Very unfavorable TOTAL FAVORABLE TOTAL UNFAVORABLE No opinion Haven't heard enough to say	28% 18% 11% 32% 47% 43% 7% 3%	27% 56% 35% 6%	16% 17% 14% 41% 33% 55% 8% 4%	20% 41% 25% 61%	10% 14% 63% 14% 77%	58% 25% 6% 6% 82% 12% 4% 2%	18% 21% 14% 28% 39% 42% 13%	31% 22% 11% 29% 54% 41% 5%		11% 9% 19% 43% 20% 62% 13%	27% 24% 11% 24% 50% 35% 10% 4%	36% 18% 8% 34% 55% 42% 2% 1%	11% 30% 40%	24% 16% 13% 36% 40% 48% 10% 2%	36% 23% 10% 30% 59% 40% *%	28% 19% 10% 31% 48% 41% 8% 3%	29% 17% 13% 35% 45% 48% 5% 2%

Q13. Please indicate your overall opinion of: California Senator Kamala Harris

	TX	والمراجعة والمراجعة		0.1			Ind/	7 -	1-	18-	30-	ΕΔ.	HS	Some	0-11	Pre	Post
	Reg	White	Lat	Oth	Dem	GOP	Oth	мате	Female	29	49	50+	or <	Coll	COLL	Debate	рерате
Very favorable Somewhat favorable	26% 21%	21% 17%	32% 24%	38% 29%	54% 26%	8% 15%	12% 22%	28% 17%	24% 24%	35% 15%	23% 27%	24% 18%	23% 19%	27% 17%	27% 25%	24% 21%	29% 20%
Somewhat unfavorable Very unfavorable	9% 30%	10% 38%	8% 19%	9% 11%	7% 3%	11% 54%	10% 32%	10% 34%	9% 27%	14%	13% 18%	5% 45%	7% 25%	9% 32%	11%	8% 30%	11% 31%
TOTAL FAVORABLE TOTAL UNFAVORABLE	46% 39%	39% 48%	57% 27%	67% 20%		23% 65%	34% 42%		48% 35%	50%	51% 31%	42% 50%			52%	45%	49% 42%
No opinion Haven't heard enough to say	8% 6%	8% 6%	10% 6%		6% 4%	7% 5%	13% 11%	7% 4%	9% 8%		12% 6%	4% 3%	16% 10%	8% 7%	2% 1%	9% 7%	6% 3%

Q14. Please indicate your overall opinion of: Former President Barack Obama

	TX Reg	White	Lat	Oth	Dem	GOP	Ind/ Oth	маје	Female	18- 29	30- 49	50+	HS or <	Some Coll	Co11	Pre Debate	Post Debate
Very favorable	37%	27%	53%	58%	73%	10%	27%	38%	36%	54%	34%	33%	41%	38%	33%	38%	35%
Somewhat favorable	19%		19%	22%	19%	18%	24%	16%	23%	21%	27%	13%	21%	19%	19%	20%	18%
Somewhat unfayorable	10%	12%	7%	6%	3%	16%	12%	13%	8%	6%	12%	11%	5%	5%	19%	8%	14%
Very unfavorable	29%	38%	14%	11%	2%	54%	29%	30%	28%	13%	20%	42%	27%	31%	28%	29%	28%
TOTAL FAVORABLE	57%	46%	73%	80%	92%	27%	51%	54%	59%	75%	61%	46%	61%	57%	52%	58%	53%
TOTAL UNFAVORABLE	39%	50%	21%	17%	5%	70%	41%	43%	36%	19%	32%	52%	32%	37%	47%	38%	42%
No opinion	4%	4%	6%	3%	3%	3%	8%	4%	5%	6%	7%	1%	6%	6%	1%	4%	5%
Haven't heard enough to say	*%	_	*%	_	*%	_	*%	_	*%	*%	_	*%	*%	*%	_	*%	_





Q15. Please indicate your overall opinion of: Vermont Senator Bernie Sanders

	TX						Ind/			18-	30-		HS	Some		Pre	Post
	Reg	White	Lat	Oth	Dem	GOP	Oth	мате	Female	29	49	50+	or <	Coll	Coll	Debate	Debate
Very favorable	17%	13%	24%	25%	31%	6%	15%	15%	19%	34%	16%	12%	18%	22%	12%	18%	15%
Somewhat favorable	26%	21%	30%	41%	42%	12%	24%	24%	28%		29%	23%	26%	23%	29%	25%	27%
Somewhat unfavorable	11%	13%	10%	8%	9%	15%	10%	13%	10%	9%	13%	11%	10%	7%	16%		17%
Very unfavorable	33%	43%	17%	9%	6%	57%	34%	37%	29%		23%	47%	28%	33%	36%	33%	32%
TOTAL FAVORABLE	43%		54%			18%	39%	38%	47%					45%	41%	44%	42%
TOTAL UNFAVORABLE	44%	56%	26%	18%	14%	72%		50%						41%	53%	42%	49%
No opinion	9%	7%	15%	13%	11%	8%	10%	9%	9%		13%	5%	14%	11%	4%	10%	8%
Haven't heard enough to say	3%	3%	5%	4%	2%	2%	7%	3%	4%	2%	7%	2%	5%	4%	2%	4%	1%

Q16. Thinking about the 2020 presidential election, [DID YOU VOTE FOR/PLAN TO VOTE FOR] [ROTATE: the Republican ticket, Donald Trump and Mike Pence or for the Democratic ticket, Joe Biden and Kamala Harris] or someone else?

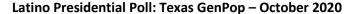
	TX Reg	White	Lat	Oth	Dem	GOP	Ind/ Oth	маје	Female	18- 29	30- 49	50+	HS or <	Some Coll	Co11	Pre Debate	Post Debate
[DID/CERTAIN TO] vote Trump & Pence	42%	54%	25%	17%	4%	83%	36%	44%	41%	23%	45%	48%	39%	36%	51%	43%	42%
Lean Trump & Pence [DID/CERTAIN TO] vote Biden & Harris	6% 41%	8% 31%	4% 5 <i>7</i> %	3% 64%	3% 85%	8% 8%	8% 28%	7% 41%	5% 41%	4% 5 7 %	8% 36%	6% 3 <i>9</i> %	6% 42%	5% 45%	7% 36%	5% 40%	9% 43%
Lean Biden & Harris TOTAL TRUMP & PENCE TOTAL BIDEN & HARRIS Someone else Completely undecided	5% 49% 46% 3% 2%	4% 61% 35% 3% 1%	9% 28% 66% 2% 4%	6% 20% 70% 6% 4%	8% 6% 93% *% 1%	1% 91% 9% *% 1%	8% 44% 35% 13% 7%	3% 51% 44% 3% 1%	7% 46% 48% 3% 3%	7% 27% 65% 4% 4%	5% 53% 41% 3% 3%	4% 54% 42% 3% 1%	4% 46% 46% 4% 4%	8% 41% 54% 3% 2%	3% 58% 39% 2% 1%	6% 48% 46% 4% 3%	2% 51% 46% 2% 1%

Q17. Regardless of [WHO YOU VOTED FOR/PLANNING TO VOTE FOR], who do you think is going to win the 2020 presidential election? [ROTATE: the Republican ticket, Donald Trump and Mike Pence or for the Democratic ticket, Joe Biden and Kamala Harris?]

	TX Reg	White	Lat	Oth	Dem	GOP	Ind/ Oth	Male	Female	18- 29	30- 49	50+	HS or <	Some Coll	Co11	Pre Debate	Post Debate
Trump & Pence	42%	52%	29%	19%	6%	78%	39%	42%	43%	25%	48%	45%	43%	41%	43%	41%	44%
Biden & Harris Don't know	45% 13%	36% 12%	59% 13%	67% 15%	85% 9%	14% 8%	34% 26%	48%	42% 15%	62% 13%	41% 11%	41% 14%	46% 11%	46% 12%	43% 14%	44% 15%	47% 9%

Q18. Thinking about the 2020 election for Congress. In your district here in [STATE] [DID YOU VOTE FOR/DO YOU PLAN TO VOTE FOR] [ROTATE: the Republican candidate, or for the Democratic candidate for the U.S. House of Representatives?]

	TX Reg	White	Lat	Oth	Dem	GOP	Ind/ Oth	маје	Female	18- 29	30- 49	50+	HS or <	Some Coll	Co11	Pre Debate	Post Debate
[DID/CERTAIN TO] vote Republican	40%	52%	22%	14%	2%	82%	30%	43%	37%	16%	43%	47%	34%	35%	49%	39%	41%
Lean Republican [DID/CERTAIN TO] vote	6% 39%		6% 55%	5% 61%	1% 81%	9% 4%	10% 30%	5% 41%	7% 37%	9% 52%	5% 34%	6% 37%	5% 41%	8% 39%	6% 36%	6% 39%	8% 38%
Democrat Lean Democrat	7%		8% 27%	12% 19%	13% 3%	2% 91%	5% 41%	5% 49%	8%	11% 24%	6% 48%	5% 54%	7% 40%	8% 43%	6% 55%	7%	6% 49%
TOTAL REPUBLICAN W	46%	30%	21%	19%	376	91%	41%	49%	44%	24%	40%	34%	40%	43%	33 %	45%	49%
Someone else Completely undecided Pretty sure I won't vote	3% 4% 2%	4%	2% 5% 2%	3% 1% 3%	*% 2% 1%	*% 3% *%	11% 8% 6%	3% 2% *%	2% 6% 3%	3% 6% 2%	4% 4% 3%	2% 2% *%	4% 7% 2%	4% 4% 3%	1% 1% *%	3% 3% 2%	2% 5% 1%







Q20. Thinking about the 2020 election for U.S. Senate here in Texas, [DID YOU VOTE FOR/DO YOU PLAN TO VOTE FOR] [ROTATE: the Republican John Cornyn or for the Democrat MJ Hegar?]

	TX Reg	White	Lat	Oth	Dem	GOP	Ind/ Oth	Male	Female	18- 29	30- 49	50+	HS or <	Some Coll	Co11	Pre Debate	Post Debate
[DID/CERTAIN TO] vote	39%	49%	25%	16%	8%	71%	35%	46%	33%	20%	39%	48%	36%	34%	48%	41%	36%
Cornyn																	
Lean Cornyn	5%	6%	5%	3%	2%	9%	4%	5%	6%	2%	7%	6%	5%	5%	7%	5%	6%
[DID/CERTAIN TO] vote Hegar	34%	27%	44%	57%	69%	6%	28%	36%	33%	43%	29%	35%	33%	36%	34%	32%	40%
Lean Hegar	6%	5%	8%	7%	10%	1%	6%	4%	7%	11%	6%	3%	5%	7%	4%	6%	4%
TOTAL CORNYN	45%	55%	30%	19%	10%	80%	39%	51%	39%	21%	46%	53%	41%	39%	54%	46%	42%
TOTAL HEGAR	40%		52%	64%	80%	7%	34%	41%	40%	54%	35%	38%		43%	39%	38%	44%
Someone else	4%	3%	5%	5%	1%	3%	9%	3%	4%	8%	4%	3%	5%	4%	2%	5%	3%
Completely undecided	8%	7%	11%	9%	7%	8%	10%	4%	12%	10%	10%	6%	11%	10%	4%	7%	10%
Pretty sure I won't vote	3%	3%	3%	3%	1%	2%	8%	1%	5%	7%	5%	*%	6%	4%	*%	4%	2%

Q21. Voting can occur in several ways in the United States. Some people vote by mail or by absentee ballot, some people vote in person but early-on a day in the weeks before the election-and others vote in person on election day. How about you?

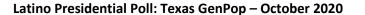
	TX Reg	White	Lat	Oth	Dem	GOP	Ind/ Oth	ма1е	Female	18- 29	30- 49	50+	HS or <	Some Coll	Co11	Pre Debate	Post Debate
I plan to vote by mail,	13%	10%	20%	16%	17%	12%	9%	15%	11%	24%	12%	8%	12%	12%	15%	11%	18%
using USPS mail delivery I plan to vote using an official ballot drop box location	8%	7%	12%	5%	5%	9%	10%	7%	9%	10%	9%	6%	9%	6%	9%	8%	8%
I plan to vote in-person during early voting	38%	41%	32%	32%	42%	31%	43%	39%	37%	27%	38%	43%	35%	40%	38%	37%	40%
I plan to vote in-person on election day	37%	38%	32%	41%	35%	46%	28%	38%	37%	34%	33%	42%	40%	35%	38%	40%	32%
TOTAL VOTE BY MAIL TOTAL IN-PERSON I am not going to vote in this election	21% 75% 4%	79%	32% 63% 5%		22% 76% 1%	21% 77% 3%	19% 71% 10%	22% 77% 1%	20% 73% 7%				75%	18% 75% 7%	23% 76% 1%	18% 76% 5%	26% 72% 2%

Q22. How worried or not [WERE/ARE] you that you might be exposed to coronavirus/COVID-19 by voting in-person during the November election?

	TX Reg	White	Lat	Oth	Dem	GOP	Ind/ Oth	маје	Female	18- 29	30- 49	50+	HS or <	Some Coll	Co11	Pre Debate	Post Debate
Very concerned Somewhat concerned Not too concerned Not at all concerned	31% 32% 20% 18%	28% 22%	33% 36% 18% 13%	41% 42% 12% 5%	38% 38% 19% 5%	28% 23% 20% 29%	23% 37% 20% 20%	34% 33% 19% 14%	27% 31% 20% 21%	31% 44% 17% 7%	43% 26% 18% 13%	22% 31% 22% 25%	26% 35% 22% 17%	27% 30% 20% 22%	38% 31% 17% 15%	33% 31% 18% 18%	26% 35% 22% 18%
TOTAL CONCERNED TOTAL NOT CONCERNED	63% 37%	56%	70% 30%	83% 17%	76% 24%		60% 40%	67% 33%	58% 42%	76% 24%	69% 31%	53% 47%	61% 39%		69% 31%	64% 36%	61% 39%

Q23. In what you have seen so far in the 2020 election, would you say that Joe Biden and the Democrats are currently doing a good job of reaching out to [HISPANICS/LATINOS], that they don't care too much about [HISPANICS/LATINOS], or that they are being hostile towards [HISPANICS/LATINOS]?

	TX Reg	White	Lat	oth	Dem	GOP	Ind/ Oth	ма1е	Female	18- 29	30- 49	50+	HS or <	Some Coll	Co11	Pre Debate	Post Debate
Doing a good job	66%	-	66%	-	85%	33%	57%	66%	65%	59%	70%	66%	69%	58%	69%	66%	65%
Don't care too much	28%	-	28%	-	13%	52%	36%	29%	26%	32%	24%	28%	25%	34%	25%	27%	29%
Being hostile	7%	-	7%	_	3%	15%	7%	5%	9%	8%	6%	6%	6%	8%	6%	7%	6%





deaths



Q24. And how about Donald Trump and the Republicans? Would you say the Donald Trump and the Republicans are currently doing a good job of reaching out to [HISPANICS/LATINOS], that they don't care too much about [HISPANICS/LATINOS], or that they are being hostile towards [HISPANICS/LATINOS]?

	TX Reg	White	Lat	Oth	Dem	GOP	Ind/ Oth	Male	Female	18- 29	30- 49	50+	HS or <	Some Coll	Co11	Pre Debate	Post Debate
Doing a good job	27%	-	27%	-	41%	61%	22%	29%	24%	22%	30%	26%	21%	26%	37%	27%	26%
Don't care too much	41%	-	41%	-		29%	52%	44%	38%	45%	41%	38%	42%	44%	36%	39%	45%
Being hostile	33%	-	33%	-		10%	26%	26%	39%	33%	29%	36%	37%	30%	27%	34%	29%

Q25. Compared to the last presidential election in 2016, do you think voting is more important in 2020, less important, or has the same level of importance as last time?

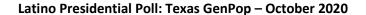
	TX Reg	White	Lat	Oth	Dem	GOP	Ind/ Oth	ма1е	Female		30- 49	50+	HS or <	Some Coll		Pre Debate	Post Debate
More important to vote in 2020	78%	77%	78%	79%	85%	81%	61%	82%	73%	77%	78%	77%	74%	72%	85%	79%	75%
Less important to vote in 2020	3%	2%	4%	3%	2%	2%	3%	2%	3%	7%	1%	2%	3%	3%	1%	2%	4%
Same level of importance as last time	20%	21%	18%	18%	13%	17%	36%	16%	23%	15%	21%	21%	23%	24%	13%	20%	20%

Q26. Generally speaking, how much trust and confidence do you have that absentee or mail-in ballots will fairly counted and generally free of fraud?

	TX Reg	White	Lat	Oth	Dem	GOP	Ind/ Oth	Male	Female	18- 29	30- 49	50+	HS or <	Some Coll	Co11	Pre Debate	Post Debate
V C- d	200/	2.00/	220/	3.40/	370/	350/	200/	2.40/	2.20/	200/	2.00/	220/	220/	370/	2.40/	2.00/	200/
Very confident	28%		32%	34%		25%	20%	34%	23%	29%	36%	22%	23%	27%	34%	28%	28%
Somewhat confident	32%	30%	34%	38%	35%	26%	38%	32%	32%	27%	29%	36%	31%	30%	35%	28%	39%
Not that confident	22%	24%	21%	15%	19%	23%	24%	17%	27%	28%	21%	20%	23%	26%	17%	23%	19%
Not at all confident	18%	20%	13%	14%	9%	26%	18%	18%	18%	16%	14%	22%	23%	18%	14%	20%	14%
TOTAL CONFIDENT	60%	56%	66%	72%	72%	51%	58%	65%	55%	56%	65%	58%	54%	56%	68%	57%	67%
TOTAL NOT CONFIDENT	40%	44%	34%	28%	28%	49%	42%	35%	45%	44%	35%	42%	46%	44%	32%	43%	33%

Q27. Since the start of the coronavirus pandemic until today, do you think:

	TX Reg	White	Lat	Oth	Dem	GOP	Ind/ Oth	ма1е	Female	18- 29	30- 49	50+	HS or <	Some Coll	Co11	Pre Debate	Post Debate
President Trump had a plan to stop the coronavirus, and did everything he could to try and slow and stop coronavirus	42%	53%	28%	16%	6%	74%	46%	44%	40%	22%	46%	48%	43%	36%	48%	43%	40%
President Trump was slow to act and his delays and mismanagement led to increased spread of coronavirus and too many	58%	47%	72%	84%	94%	26%	54%	56%	60%	78%	54%	52%	57%	64%	52%	57%	60%







Q28. Currently, the US government and private companies are working as quickly as possible to find a vaccine to the coronavirus. Some people say [ROTATE: the vaccine is being rushed and not properly tested which could backfire/while other people say getting any vaccine out as fast as possible can bring the pandemic to an end and save lives.] How about you? Would you say...

	TX Reg	White	Lat	Oth	Dem	GOP	Ind/ Oth	Male	Female	18- 29		50+	HS or <	Some Coll	Co11	Pre Debate	Post Debate
The vaccine is being rushed out and not properly tested which could backfire	61%	56%	69%	70%	77%	43%	65%	52%	69%	73%	59%	58%	63%	68%	52%	60%	62%
Getting any vaccine out as fast as possible can bring the pandemic to an end, the risks are worth it if it could save lives	39%	44%	31%	30%	23%	57%	35%	48%	31%	27%	41%	42%	37%	32%	48%	40%	38%

Q29. In thinking about the issue of reopening your state in relation to the coronavirus pandemic, do you think [STATE] is:

	TX Reg	White	Lat	Oth	Dem	GOP	Ind/ Oth	Male	Female	18- 29		50+	HS or <	Some Coll	Co11	Pre Debate	Post Debate
Moving too fast and	47%	42%	54%	55%	66%	30%	44%	44%	49%	53%	46%	44%	42%	48%	49%	47%	45%
reopening too quickly Moving at about the right	42%	45%	38%	33%	29%	51%	45%	43%	40%	38%	40%	44%	46%	38%	41%	42%	42%
pace Moving too slow and reopening too slowly	12%	13%	8%	11%	5%	19%	11%	13%	11%	9%	13%	12%	12%	13%	10%	11%	13%

Q30. In thinking about the issue of reopening your state in relation to the coronavirus pandemic, do you think:

	TX Reg	White	Lat	Oth	Dem	GOP	Ind/ Oth	Male	Female	18- 29	30- 49	50+	HS or <	Some Coll	Co11	Pre Debate	Post Debate
We need a statewide mask mandate and then slowly reopen businesses based on the advice of public health experts	76%	71%	84%	88%	93%	63%	72%	76%	76%	79%	81%	72%	71%	78%	78%	76%	77%
We do not need a government mask mandate, businesses need to reopen as soon as possible	24%	29%	16%	12%	7%	37%	28%	24%	24%	21%	19%	28%	29%	22%	22%	24%	23%

Q31. Are you more concerned about the impact of the coronavirus pandemic on:

	TX Reg	White	Lat	Oth	Dem	GOP	Ind/ Oth	маје		18- 29			HS or <	Some Coll		Pre Debate	Post Debate
You and your family's health	76%	73%	82%	78%	86%	68%	74%	76%	75%	72%	79%	75%	75%	74%	78%	79%	69%
You and your family's finances	24%	27%	18%	22%	14%	32%	26%	24%	25%	28%	21%	25%	25%	26%	22%	21%	31%





Q32. Have you or a family member or friend become ill due to the coronavirus?

	TX Reg	White	Lat	Oth	Dem	GOP	Ind/ Oth	ма1е	Female	18- 29	30- 49	50+	HS or <	Some Coll	Co11	Pre Debate	Post Debate
Yes, I have had coronavirus Yes, someone in my household has had	7% 6%	8% 5%	7% 8%	2% 9%	5% 7%	10% 8%	5% 2%	8% 8%	6% 4%			2% 3%	8% 7%	5% 6%	8% 6%	7% 7%	7% 6%
coronavirus Yes, family outside of my household has had coronavirus	21%	19%	26%	20%	22%	22%	16%	20%	21%	25%	18%	21%	19%	25%	19%	22%	19%
Yes, someone else I know has had coronavirus	35%	39%	28%	29%	37%	34%	34%	30%	41%	32%	30%	40%	31%	37%	37%	33%	41%
No, nobody I know has had the virus	44%	42%	44%	52%	41%	43%	49%	46%	41%	36%	45%	46%	46%	40%	45%	45%	40%

Q33. As far as you know, which of the following are true for you or the person you know who has been ill?

	TX Reg	White	Lat	Oth	Dem	GOP	Ind/ Oth	Male	Female		30- 49	50+	HS or <	Some Coll	Co11	Pre Debate	Post Debate
They tested positive for coronavirus	75%	75%	71%	81%	76%	75%	74%	72%	77%	71%	70%	80%	69%	79%	75%	73%	78%
They had symptoms but were not able to get tested	16%	17%	19%	10%	14%	16%	22%	16%	17%	19%	29%	6%	16%	16%	17%	18%	14%
They were admitted to hospital	31%	29%	32%	35%	37%	31%	19%	36%	26%	23%	31%	34%	27%	32%	32%	29%	34%
They passed away	18%	14%	24%	30%	24%	16%	13%	18%	19%	16%	10%	26%	17%	23%	14%	20%	16%

Q34. For each of the following, please indicate whether any of the circumstances apply to you or someone in your household because of the coronavirus pandemic the past few months: Continues to go to work outside of the house

	TX Reg	White	Lat	Oth	Dem	GOP	Ind/ Oth	Male	Female	18- 29	30- 49	50+	HS or <	Some Coll	Co11	Pre Debate	Post Debate
Yes	38%	34%	47%	41%	37%	41%	32%	31%	43%	57%	44%	25%	37%	41%	35%	35%	42%
No	62%	66%	53%	59%	63%	59%	68%	69%	57%						65%	65%	58%

Q35. For each of the following, please indicate whether any of the circumstances apply to you or someone in your household because of the coronavirus pandemic the past few months: Lost their job

	TX Reg	White	Lat	oth	Dem	GOP	Ind/ Oth	ма1е	Female		30- 49		HS or <	Some Coll	Co11	Pre Debate	Post Debate
Yes	21%	20%	27%	19%	22%	24%	16%	22%	20%	32%	36%	7%	29%	21%	16%	25%	15%
No	79%	80%	73%	81%	78%	76%	84%	78%	80%	68%	64%	93%	71%	79%	84%	75%	85%

Q36. For each of the following, please indicate whether any of the circumstances apply to you or someone in your household because of the coronavirus pandemic the past few months: Had work hours cut, or pay cut, but kept their job

	TX Reg	White	Lat	oth	Dem	GOP	Ind/ Oth	ма1е	Female	18- 29	30- 49	HS or <	Some Coll		Pre Debate	Post Debate
Yes NO	30% 70%							29% 71%		45% 55%				28% 72%		35% 65%







Q37. For each of the following, please indicate whether any of the circumstances apply to you or someone in your household because of the coronavirus pandemic the past few months: The business I own has been shut down or seen a drop in revenue

	TX Reg	White	Lat	Oth	Dem	GOP	Ind/ Oth	Male	Female	18- 29	30- 49	50+	HS or <	Some Coll	Co11	Pre Debate	Post Debate
Yes	17%	17%	20%	14%	18%	18%	15%	18%	16%	27%	23%	9%	18%	9%	26%	20%	12%
No	83%	83%	80%	86%	82%	82%	85%	82%	84%	73%	77%	91%	82%	91%	74%	80%	88%

Q38. For each of the following, please indicate whether any of the circumstances apply to you or someone in your household because of the coronavirus pandemic the past few months: Is currently unemployed and looking for work

	TX Reg	White	Lat	Oth	Dem	GOP	Ind/ Oth	маје	Female	30- 49	50+	HS or <	Some Coll	Co11	Pre Debate	Post Debate
Yes No	25% 75%	25% 75%	19% 81%					17% 83%	31% 69%				27% 73%			

Q39. For each of the following, please indicate whether any of the circumstances apply to you or someone in your household because of the coronavirus pandemic the past few months: Lost your employer-provided health insurance or other benefits

	TX Reg	White	Lat	Oth	Dem	GOP	Ind/ Oth	Male	Female	18- 29	30- 49	50+	HS or <	Some Coll	Co11	Pre Debate	Post Debate
Yes	14%	14%	16%	13%	15%	15%	11%	12%	16%	23%	27%	2%	14%			16%	11%
No	86%	86%	84%	87%	85%	85%	89%	88%	84%	77%	73%	98%	86%	83%	89%	84%	89%

Q40. For each of the following, please indicate whether any of the circumstances apply to you or someone in your household because of the coronavirus pandemic the past few months: Lost access to childcare

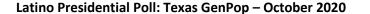
	TX						Ind/			18-	30-		HS	Some		Pre	Post
	Reg	White	Lat	Oth	Dem	GOP	Oth	Male	Female	29	49	50+	or <	Coll	Coll	Debate	Debate
Yes	11%	9%	13%	19%	14%	12%	4%	12%	11%	21%	18%	2%	13%	8%	13%	12%	10%
No	89%	91%	87%	81%	86%	88%	96%	88%	89%	79%	82%	98%	87%	92%	87%	88%	90%

Q41. For each of the following, please indicate whether any of the circumstances apply to you or someone in your household because of the coronavirus pandemic the past few months: Is unable to attend school remotely because of no internet access

	TX Reg	White	Lat	Oth	Dem	GOP	Ind/ Oth	Male	Female	18- 29	30- 49	50+	HS or <	Some Coll	Co11	Pre Debate	Post Debate
Yes	15%	13%	16%	23%	20%	13%	11%	14%	16%	31%	22%	4%	19%	12%	14%	13%	19%
No	85%	87%	84%	77%	80%	87%	89%	86%	84%	69%	78%	96%	81%	88%	86%	87%	81%

Q42. For each of the following, please indicate whether any of the circumstances apply to you or someone in your household because of the coronavirus pandemic the past few months: Is unable to attend school because they do not have a home computer or laptop

	TX Reg	White	Lat	Oth	Dem	GOP	Ind/ Oth	Male	Female		30- 49	50+	HS or <	Some Coll	Co11	Pre Debate	Post Debate
Yes	13%	11%	13%	21%	11%	12%	18%	10%	15%	26%	10%	3%	14%	15%	11%	12%	15%
NO NO	87%	89%	87%	79%			82%		85%						89%		85%







Q43. For each of the following, please indicate whether any of the circumstances apply to you or someone in your household because of the coronavirus pandemic the past few months: Had trouble looking after, or providing care for a parent, grandparent or older family member

	TX Rea	White	Lat	Oth	Dem	GOP	Ind/ Oth	Male	Female	18- 29	30- 49	50+	HS or <	Some Coll	Co11	Pre Debate	Post Debate
Yes	18%	 19%	18%	8%	21%	19%	11%	16%	19%	25%	29%	 7%	17%	 16%	20%	22%	9%
No	82%	81%	82%	92%		81%	89%	84%	81%	75%	71%	93%	83%		80%	78%	91%

Q44. For each of the following, please indicate whether any of the circumstances apply to you or someone in your household because of the coronavirus pandemic the past few months: Had trouble paying the monthly rent or mortgage payment

	TX Reg	White	Lat	Oth	Dem	GOP	Ind/ Oth	ма1е	Female	18- 29	30- 49	50+	HS or <	Some Coll	Co11	Pre Debate	Post Debate
Yes	27%	24%	30%	34%	34%	22%	25%	21%	32%	45%	38%	12%	30%	33%	20%	27%	27%
No	73%	76%	70%	66%	66%	78%	75%	79%	68%	55%	62%	88%	70%	67%		73%	73%

Q45. For each of the following, please indicate whether any of the circumstances apply to you or someone in your household because of the coronavirus pandemic the past few months: Had trouble applying for the new small business/self-employed federal loan program

	TX						Ind/			18-	30-		HS	Some		Pre	Post
	Reg	White	Lat	Oth	Dem	GOP	Oth	Male	Female	29	49	50+	or <	Coll	Coll	Debate	Debate
Yes	13%	13%	17%	6%	15%	17%	5%	14%	12%	19%	22%	5%	11%	7%	22%	13%	13%
No	87%	87%	83%	94%	85%	83%	95%	86%	88%	81%	78%	95%	89%	93%	78%	87%	87%

Q46. For each of the following, please indicate whether any of the circumstances apply to you or someone in your household because of the coronavirus pandemic the past few months: Suspend college attendance to help support family

	TX Reg	White	Lat	oth	Dem	GOP	Ind/ Oth	ма1е	Female	18- 29	30- 49	50+	HS or <	Some Coll	Co11	Pre Debate	Post Debate
Yes	11%	7%	15%	24%	11%	15%	6%	13%	10%	17%	22%	1%	9%	7%	16%	13%	8%
No	89%	93%	85%	76%	89%	85%	94%	87%	90%	83%	78%	99%	91%	93%	84%	87%	92%

Q47. For each of the following, please indicate whether any of the circumstances apply to you or someone in your household because of the coronavirus pandemic the past few months: Suspend college attendance to help take care of younger siblings while parents are at work

	TX Reg	White	Lat	Oth	Dem	GOP	Ind/ Oth	ма1е	Female	18- 29	30- 49	50+	HS or <	Some Coll	Co11	Pre Debate	Post Debate
Yes	12%	11%	14%					14%		24%				7%		11%	14%
No	88%	89%	86%	87%	85%	91%	89%	86%	91%	76%	79%	99%	86%	93%	84%	89%	86%

Q48. For each of the following, please indicate whether any of the circumstances apply to you or someone in your household because of the coronavirus pandemic the past few months: Suspend college attendance to help care for a family member who is ill or needs extra assistance for now

	TX Reg	White	Lat	Oth	Dem	GOP	Ind/ Oth	ма1е	Female	18- 29	30- 49	50+	HS or <	Some Coll	Co11	Pre Debate	Post Debate
Yes	12%	8%	14%	23%	12%	16%	5%	14%			21%		10%	8%			10%
No	88%	92%	86%	77%	88%	84%	95%	86%	90%	78%	79%	99%	90%	92%	83%	87%	90%







Q49. For each of the following, please indicate whether any of the circumstances apply to you or someone in your household because of the coronavirus pandemic the past few months: Had trouble applying for unemployment benefits

	TX						Ind/				30-		HS	Some		Pre	Post
	Reg	White	Lat	Oth	Dem	GOP	Oth	Male	Female	29	49	50+	or <	Coll	Coll	Debate	Debate
Yes	20%	18%	20%	27%	24%	18%	16%	18%	21%	32%	26%	10%	23%	21%	16%	22%	16%
No	80%	82%	80%	73%	76%	82%	84%	82%	79%	68%	74%	90%	77%	79%	84%	78%	84%

Q50. For each of the following, please indicate whether any of the circumstances apply to you or someone in your household because of the coronavirus pandemic the past few months: Had trouble applying for Medicare, Medicaid, Obamacare or other health insurance program

	TX Reg	White	Lat	Oth	Dem	GOP	Ind/ Oth	ма1е	Female	18- 29	30- 49	50+	HS or <	Some Coll	Co11	Pre Debate	Post Debate
Yes	1/%	17%	15%		17%			15%		29%							14%
No	83%	83%	85%	82%	83%	82%	85%	85%	82%	71%	74%	94%	81%	86%	83%	82%	86%

Q51. Does your employer provide you with protective equipment, such as gloves, masks, and/or sanitizer?

	TX Reg	White	Lat	Oth	Dem	GOP	Ind/ Oth	ма1е	Female	18- 29	30- 49	50+	HS or <	Some Coll	Coll	Pre Debate	Post Debate
Yes	 79%	76%	 79%	86%	 78%	84%	66%	 77%	80%	 77%	93%	63%	89%	 72%	 75%	82%	73%
No	21%	24%	21%	14%	22%	16%	34%	23%	20%	23%	7%	37%	11%	28%	25%	18%	27%

Q52. To the best of your knowledge, why did you or someone in your household have trouble applying for unemployment benefits?

	TX Reg	White	Lat	Oth	Dem	GOP	Ind/ Oth	ма1е	Female	18- 29	30- 49	50+	HS or <	Some Coll	Coll	Pre Debate	Post Debate
Not sure if I qualify Don't know how to apply or	17% 16%	15% 18%	23% 11%	17% 16%	10% 18%	30% 14%	10% 15%	21% 17%	14% 15%		22% 12%	6% 9%	17% 16%	16% 17%	19% 14%	18% 14%	14% 22%
need assistance applying Website was confusing or did not work	21%	23%	25%	11%	18%	17%	36%	18%	24%	19%	21%	23%	24%	13%	29%	20%	24%
Applied, but never heard back	20%	23%	15%	18%	24%	25%	5%	22%	19%	9%	21%	33%	19%	14%	29%	22%	15%
Applied, but was denied Other	20% 5%	17% 4%	19% 8%	30% 7%	27% 3%		16% 18%	21% 1%	20% 9%		18% 5%	20% 9%	20% 4%	30% 9%	7% 2%	19% 7%	24% 1%

Q53. To the best of your knowledge, why did you or someone in your household have trouble applying for Medicare, Medicaid, Obamacare or other health insurance program?

	TX Reg	White	Lat	oth	Dem	GOP	Ind/ Oth	ма1е	Female	18- 29	30- 49	50+	HS or <	Some Coll	Co11	Pre Debate	Post Debate
Not sure if I qualify Don't know how to apply or	25% 12%	23% 11%	19% 19%	41% 10%	24% 21%	32% 7%	14% 6%	27% 15%	24% 9%	20% 30%	26% 1%	32% 10%	17% 9%	20% 27%	37% 3%	25% 6%	26% 28%
need assistance applying Website was confusing or did not work	15%	13%	26%	12%	7%	26%	4%	21%	11%	7%	22%	7%	17%	5%	21%	20%	1%
Applied, but never heard back	14%	16%	17%	6%	17%	11%	15%	15%	14%	7%	16%	25%	14%	8%	20%	12%	21%
Applied, but was denied Other	26% 8%	30% 8%	9% 11%	27% 4%	27% 3%	15% 9%	45% 15%	20% 2%	30% 12%	34% 2%	23% 11%	18% 8%	33% 10%	28% 12%	17% 3%	27% 10%	23% 1%







Q54. Please indicate whether you or someone in your household has received this service since the coronavirus outbreak: An economic impact payment (aka stimulus check)

	TX						Ind/			18-	30-		HS	Some		Pre	Post
	Reg	White	Lat	Oth	Dem	GOP	Oth	маlе	Female	29	49	50+	or <	Coll	Coll	Debate	Debate
Yes	75%	79%	70%	59%	79%	79%	61%	75%	75%	59%	81%	76%	66%	75%	82%	76%	73%
No	25%	21%	30%	41%	21%	21%	39%	25%	25%	41%	19%	24%	34%	25%	18%	24%	27%

Q55. Please indicate whether you or someone in your household has received this service since the coronavirus outbreak: Unemployment benefits

	TX Reg	White	Lat	Oth	Dem	GOP	Ind/ Oth	ма1е	Female	18- 29	30- 49	50+	HS or <	Some Coll	Co11	Pre Debate	Post Debate
Yes	21%	19%	24%	23%	22%	22%	17%	19%	22%	25%	34%	8%	18%	23%	20%	21%	20%
No	79%	81%	76%	77%	78%	78%	83%	81%	78%	75%	66%	92%	82%	77%	80%	79%	80%

Q56. Please indicate whether you or someone in your household has received this service since the coronavirus outbreak: Supplemental pandemic unemployment benefits

	TX Reg	White	Lat	oth	Dem	GOP	Ind/ Oth	ма1е	Female	18- 29	30- 49	50+	HS or <	Some Coll	Co11	Pre Debate	Post Debate
Yes	1 50/	12%	25%	18%	 17%	17%	10%	16%	15%	210/	23%	9%	10%	14%	20%	17%	13%
NO	85%	88%	75%	82%			90%	84%	85%			91%				83%	87%

Q57. Please indicate whether you or someone in your household has received this service since the coronavirus outbreak: SNAP or WIC (aka food stamps)

	TX Reg	White	Lat	Oth	Dem	GOP	Ind/ Oth	Male	Female		30- 49	50+	HS or <	Some Coll	Co11	Pre Debate	Post Debate
V	370/	200/	220/	200/	3.50/	220/	3.40/	220/	210/	200/	450/	1.20/	220/	200/	2.40/	270/	370/
Yes	27%	29%	23%	29%	25%			23%					32%		24%		27%
No	73%	71%	77%	71%	75%	68%	76%	77%	69%	71%	55%	87%	68%	72%	76%	73%	73%

Q58. Please indicate whether you or someone in your household has received this service since the coronavirus outbreak: Disaster-related food assistance (aka P-EBT or D-SNAP)

	TX Reg	White	Lat	Oth	Dem	GOP	Ind/ Oth	Male	Female	18- 29	30- 49	50+	HS or <	Some Coll	Co11	Pre Debate	Post Debate
Yes	23%	20%	29%	30%		24%	15%	19%		38%	36%	10%	29%		20%	22%	24%
No	77%	80%	71%	70%	74%	76%	85%	81%	73%	62%	64%	90%	71%	79%	80%	78%	76%

Q59. Please indicate whether you or someone in your household has received this service since the coronavirus outbreak: Cash assistance (aka TANF)

	TX Reg	White	Lat	Oth	Dem	GOP	Ind/ Oth	Male	Female	30- 49	50+	HS or <	Some Coll	Co11	Pre Debate	Post Debate
Yes No	10% 90%	9% 91%	11% 89%	11% 89%	11% 89%	12% 88%	 5% 95%	10% 90%	9% 91%		3% 97%	9% 91%		16% 84%	10% 90%	10% 90%







Q60. To the best of your knowledge, why didn't you or someone in your household receive a stimulus check?

	TX Reg	White	Lat	Oth	Dem	GOP	Ind/ Oth	Male	Female		30- 49	50+	HS or <	Some Coll	Coll	Pre Debate	Post Debate
Did not file taxes last	16%	14%	20%	15%	16%	12%	20%	19%	13%	29%	18%	7%	34%	1%	4%	18%	12%
year Did not update my information with the IRS (address, bank account, etc.)	17%	20%	13%	15%	9%	23%	18%	12%	22%	10%	21%	19%	24%	4%	21%	10%	28%
Our income was too high was not eligible for other reason	28% 39%	37% 30%	19% 49%		7% 68%			33% 36%	24% 42%	20% 41%		37% 37%	9% 33%	35% 59%	47% 28%	26% 47%	32% 28%

Q61. While working, do you ever feel at risk of being exposed to coronavirus, or is your work environment very safe and secure and does not pose a risk of getting the virus?

	TX Reg	White	Lat	Oth	Dem	GOP	Ind/ Oth	Male	Female	18- 29	30- 49	50+	HS or <	Some Coll	Co11	Pre Debate	Post Debate
Yes, I sometimes feel at	65%	62%	69%	66%	72%	55%	73%	65%	64%	70%	85%	34%	59%	75%	59%	67%	61%
rısk No, my work is very safe	35%	38%	31%	34%	28%	45%	27%	35%	36%	30%	15%	66%	41%	25%	41%	33%	39%

Q62. Does the fact that President Trump contracted the coronavirus, was hospitalized for treatment and then released back to the White House give you more confidence or less confidence that he is serious about addressing the coronavirus pandemic and bringing it to an end?

	TX Reg	White	Lat	Oth	Dem	GOP	Ind/ Oth	ма1е	Female	18- 29	30- 49	50+	HS or <	Some Coll	Co11	Pre Debate	Post Debate
Much more confident in	34%	44%	20%	13%	5%	63%	31%	36%	33%	23%	42%	33%	38%	27%	38%	34%	35%
Trump																	
Somewhat more confident in	17%	19%	14%	16%	7%	24%	22%	19%	16%	13%	15%	20%	13%	17%	21%	16%	20%
Trump																	
Somewhat less confident in	12%	11%	15%	16%	14%	6%	20%	13%	12%	17%	13%	10%	11%	15%	11%	15%	7%
Trump																	
Much less confident in	36%	27%	51%	55%	73%	7%	28%	32%	40%	47%	31%	36%	37%	42%	30%	35%	39%
Trump																	
TOTAL MORE CONFIDENT TRUMP	52%	62%	34%	29%	12%	88%	53%							44%	59%	50%	54%
TOTAL LESS CONFIDENT TRUMP	48%	38%	66%	71%	88%	12%	47%	45%	51%	64%	43%	46%	48%	56%	41%	50%	46%

Q63. Please indicate if you think Donald Trump or Joe Biden would do a better job handling: Keeping the country safe from the coronavirus

	TX Reg	White	Lat	Oth	Dem	GOP	Ind/ Oth	Male	Female	18- 29	30- 49	50+	HS or <	Some Coll	Co11	Pre Debate	Post Debate
Donald Trump would be better	40%	54%	22%	10%	1%	76%	31%	43%	37%	17%	43%	48%	36%	33%	53%	41%	38%
Joe Biden would be better Neither would do a good job No difference / same	42% 6% 12%	31% 4% 11%	59% 9% 10%	62% 11% 17%	87% 4% 8%	3%	32% 15% 23%	40% 5% 11%	43% 6% 13%	56% 7% 20%	37% 7% 13%	39% 5% 8%	41% 7% 16%	45% 5% 16%	38% 6% 3%	42% 6% 10%	41% 5% 16%







Q64. Please indicate if you think Donald Trump or Joe Biden would do a better job handling: Getting the economy back up and running

	TX Reg	White	Lat	Oth	Dem	GOP	Ind/ Oth	Male	Female		30- 49	50+	HS or <	Some Coll	Co11	Pre Debate	Post Debate
Donald Trump would be better	46%	55%	33%	20%	12%	84%	45%	46%	46%	29%	46%	53%	45%	38%	53%	46%	46%
Joe Biden would be better Neither would do a good job No difference / same	43% 5% 6%	36% 4% 4%	54% 7% 7%	62% 7% 10%	77% 5% 6%	14% *% 2%	32% 12% 10%	45% 3% 6%	42% 7% 5%	56% 6% 9%	42% 6% 6%	40% 4% 4%	37% 13% 6%	52% 2% 8%	40% 3% 4%	40% 6% 7%	49% 4% 2%

Q65. Please indicate if you think Donald Trump or Joe Biden would do a better job handling: Making health care more affordable

	TX Reg	White	Lat	Oth	Dem	GOP	Ind/ Oth	маје	Female	18- 29	30- 49	50+	HS or <	Some Coll	Co11	Pre Debate	Post Debate
Donald Trump would be better	42%	55%	26%	11%	3%	79%	30%	44%	40%	21%	46%	48%	41%	37%	50%	42%	43%
Joe Biden would be better Neither would do a good job No difference / same	45% 6% 7%	35% 3% 7%	57% 7% 10%	67% 17% 6%	90% 3% 3%	11% 3% 6%	40% 14% 16%	40% 5% 10%	49% 6% 4%	63% 8% 9%	41% 7% 6%	40% 4% 7%	46% 8% 6%	48% 5% 10%	40% 4% 6%	44% 6% 8%	46% 5% 6%

Q66. Please indicate if you think Donald Trump or Joe Biden would do a better job handling: Bring our country together and ending division and fighting

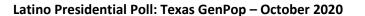
	TX Reg	White	Lat	Oth	Dem	GOP	Ind/ Oth	Male	Female	18- 29	30- 49	50+	HS or <	Some Coll	Co11	Pre Debate	Post Debate
Donald Trump would be better	34%	41%	21%	21%	5%	70%	29%	33%	35%	22%	41%	34%	38%	34%	32%	35%	33%
Joe Biden would be better Neither would do a good job No difference / same	49% 10% 6%	42% 11% 7%	64% 10% 5%	67% 8% 5%	87% 6% 2%	16% 7% 7%	37% 23% 12%	50% 11% 5%	49% 9% 7%	64% 7% 7%	47% 9% 4%	46% 12% 8%	46% 13% 2%	55% 3% 9%	47% 15% 7%	47% 11% 8%	54% 9% 3%

Q67. Please indicate if you think Donald Trump or Joe Biden would do a better job handling: Addressing racial injustice and treating everyone equally

	TX Reg	White	Lat	Oth	Dem	GOP	Ind/ Oth	Male	Female	18- 29	30- 49	50+	HS or <	Some Coll	Co11	Pre Debate	Post Debate
Donald Trump would be	37%	49%	23%	6%	4%	68%	27%	38%	35%	18%	39%	43%	31%	32%	49%	38%	34%
better	31/0	43/0	23/0	0/0	4/0	00%	21/0	30%	33/0	10/0	33/0	43/0	31/0	32/0	43/0	30%	34/0
Joe Biden would be better	47%	35%	64%	72%	89%	16%	41%	46%	47%	62%	45%	42%	45%	54%	39%	47%	46%
Neither would do a good job	6%	5%	6%	12%	4%	5%	13%	6%	7%	9%	6%	6%	8%	5%	6%	5%	8%
No difference / same	10%	11%	8%	10%	3%	11%	19%	10%	10%	11%	11%	10%	16%	9%	6%	10%	12%

Q68. Please indicate if you think Donald Trump or Joe Biden would do a better job handling: Maintaining law and order

	TX Reg	White	Lat	Oth	Dem	GOP	Ind/ Oth	Male	Female	18- 29	30- 49	50+	HS or <	Some Coll	Co11	Pre Debate	Post Debate
Donald Trump would be	45%	55%	27%	22%	8%	85%	44%	48%	42%	25%	50%	48%	39%	38%	53%	46%	41%
better							,-		, .								
Joe Biden would be better	43%	34%	57%	67%	79%	8%	36%	42%	44%	57%	39%	41%	44%	49%	37%	41%	47%
Neither would do a good job	5%	4%	8%	4%	4%	2%	10%	3%	7%	10%	4%	4%	11%	5%	1%	4%	7%
No difference / same	8%	8%	8%	6%	9%	4%	10%	7%	8%	9%	7%	8%	6%	7%	9%	9%	4%







Q70. How concerned are you, personally, that: You, or a close family member or friend, will become seriously ill from coronavirus

29 49	50+ or	Some < Coll Co	Pre Post oll Debate Debate
58% 49% 25% 32% 14% 12% 4% 7% 83% 81%	35% 36 23% 12 13% 6	6% 25% 3 2% 19% 2 6% 13%	36% 43% 38% 35% 32% 32% 20% 15% 21% 9% 10% 8% 71% 74% 71%
	14% 12% 4% 7% 83% 81%	14% 12% 23% 1 4% 7% 13% 83% 81% 64% 8	14% 12% 23% 12% 19% 2 4% 7% 13% 6% 13% 83% 81% 64% 81% 68% 7

Q71. How concerned are you, personally, that: You will not be able to keep up with basic expenses like rent/mortgage, utilities, or food due to layoffs or pay cuts related to the coronavirus outbreak

	TX Reg	White	Lat	oth	Dem	GOP	Ind/ Oth	ма1е	Female	18- 29	30- 49	50+	HS or <	Some Coll	Co11	Pre Debate	Post Debate
Very concerned Somewhat concerned Not too concerned Not at all concerned TOTAL CONCERNED TOTAL NOT CONCERNED	34% 24% 23% 20% 57% 43%	32% 20% 25% 23% 52% 48%	37% 30% 18% 15% 67% 33%	35% 33% 18% 14% 69% 31%	37% 31% 17% 15% 68% 32%	33% 18% 27% 23% 51% 49%	29% 23% 24% 23% 52% 48%	26% 30% 24% 20% 56% 44%	40% 18% 22% 19% 59% 41%		50% 29% 12% 10% 79% 21%	18% 19% 33% 30% 37% 63%	43% 18% 21% 17% 61% 3 9%	26% 23% 20% 58%		35% 25% 21% 20% 59% 41%	31% 23% 26% 20% 54% 46%

Q72. How concerned are you, personally, that: You will lose your savings, retirement, 401k, or other investments because of economic downturns due to the coronavirus

	TX Reg	White	Lat	Oth	Dem	GOP	Ind/ Oth	ма1е	Female	18- 29	30- 49	50+	HS or <	Some Coll	Co11	Pre Debate	Post Debate
Verv concerned	34%	35%	36%	30%	39%	32%	30%	29%	39%	38%	50%	22%	36%	35%	33%	36%	32%
Somewhat concerned	28%		30%	29%		28%	23%	29%	26%	25%		32%	26%		31%		29%
Not too concerned	18%		18%	22%		20%	19%	23%	14%	21%	13%	21%	19%		19%	17%	20%
Not at all concerned	20%	21%	17%	19%	16%	19%	27%	19%	21%	16%	14%	26%	19%	24%	17%	20%	20%
TOTAL CONCERNED	62%	61%	66%	59%	69%	61%	54%	58%	65%	63%	73%	54%	62%	59%	64%	63%	60%
TOTAL NOT CONCERNED	38%	39%	34%	41%	31%	39%	46%	42%	35%	37%	27%	46%	38%	41%	36%	37%	40%

Q73. How concerned are you, personally, that: Your children are spending too much time away from school, or not learning enough from online schooling and will fall behind

	TX Reg	White	Lat	Oth	Dem	GOP	Ind/ Oth	Male	Female	18- 29	30- 49	50+	HS or <	Some Coll	Co11	Pre Debate	Post Debate
	4		450/					420/								4=0/	
Very concerned	47%	48%	45%	48%	48%	54%	33%	42%	53%	42%	54%	36%	49%	41%	51%	47%	49%
Somewhat concerned	30%	35%	28%	14%	29%	29%	32%	35%	24%	27%	28%	36%	27%	28%	33%	26%	37%
Not too concerned	14%	9%	17%	26%	15%	10%	20%	14%	14%	17%	11%	19%	19%	13%	12%	15%	13%
Not at all concerned	9%	7%	11%	11%	8%	7%	15%	9%	9%	15%	7%	10%	5%	19%	4%	13%	2%
TOTAL CONCERNED	77%	83%	73%	62%	77%	83%	65%	77%	77%	68%	82%	71%	76%	69%	84%	73%	86%
TOTAL NOT CONCERNED	23%		27%	38%	23%			23%	23%	32%	18%	29%	24%		16%	27%	14%







Q74. How concerned are you, personally, that: Your children might be exposed to coronavirus if they go to school in person

	TX Reg	White	Lat	Oth	Dem	GOP	Ind/ Oth	Male	Female	18- 29	30- 49	50+	HS or <	Some Coll	Co11	Pre Debate	Post Debate
Very concerned Somewhat concerned	56% 28%	58% 25%	55% 34%	51% 31%		59% 29%	40% 29%	52% 33%	59% 23%	49% 25%	62% 30%	45% 27%	49% 36%	63% 18%	55% 32%	57% 25%	54% 34%
Not too concerned	9%	8%	7%	13%	7%	5%	20%	9%	9%	14%	6%	14%	12%	4%	11%	9%	8%
Not at all concerned TOTAL CONCERNED	7% 84%	9% 83%	4% 89%	4% 82%		7% 88%	12% 68%	5% 86%	9% 83%	12% 74%		14% 73%	3% 85%			9% 82%	4% 88%
TOTAL NOT CONCERNED	16%	17%	11%	18%	11%	12%	32%	14%	17%	26%	9%	27%	15%	19%	14%	18%	12%

Q75. How concerned are you, personally, that: Teachers and school staff might be exposed to coronavirus if schools re-open

	TX						Ind/			18-	30-		HS	Some		Pre	Post
	Reg	White	Lat	Oth	Dem	GOP	Oth	Male	Female	29	49	50+	or <	Coll	Coll	Debate	Debate
Very concerned	49%	47%	52%	51%	53%	51%	38%	42%	55%	57%	51%	35%	42%	57%	46%	50%	46%
Somewhat concerned	35%	35%	36%	36%	38%	36%	32%	42%	29%	22%	40%	36%	39%	27%	40%	34%	39%
Not too concerned	11%	10%	9%	13%	6%	6%	27%	11%	11%	15%	8%	15%	13%	11%	9%	10%	11%
Not at all concerned	5%	8%	3%	-	4%	7%	3%	5%	5%	6%	2%	14%	5%	5%	5%	6%	3%
TOTAL CONCERNED	84%	82%	87%	87%	91%	87%	69%	84%	84%	78%	91%	71%	81%	84%	86%	84%	85%
TOTAL NOT CONCERNED	16%	18%	13%	13%	9%	13%	31%	16%	16%	22%	9%	29%	19%	16%	14%	16%	15%

Q76. Generally speaking, how much of a problem do you think racism against Latinos and immigrants is today?

	TX Reg	White	Lat	Oth	Dem	GOP	Ind/ Oth	Male	Female	18- 29	30- 49	50+	HS or <	Some Coll	Co11	Pre Debate	Post Debate
Major problem Somewhat of a problem Not too much of a problem Not a problem at all TOTAL PROBLEM TOTAL NOT PROBLEM	40% 32% 21% 8% 72% 28%	9% 65%	51% 33% 12% 4% 84% 16%	49% 37% 8% 5% 86% 14%	59% 36% 4% 1% 95%	24% 30% 31% 14% 55% 45%	34% 29% 30% 7% 63% 37%	36% 36% 19% 8% 73% 27%	43% 28% 22% 7% 71% 29%		50% 29% 18% 4% 78% 22%	28% 33% 28% 12% 60% 40%	46% 29% 19% 5% 76% 24%	38% 32% 20% 11% 70% 30%	36% 34% 23% 6% 70% 30%	42% 29% 20% 9% 71% 29%	35% 38% 23% 4% 73% 27%

Q77. Generally speaking, how serious a problem is race relations for American society?

	TX	White	La+	0+h	Dom	COD	Ind/	маТа	Female	18-	30- 49	ΕΛ.	HS	Some	Co11	Pre	Post Debate
	Reg	willte			Delli	GOP		ма ге 		29 	49	JU+	01 <				
Major problem Somewhat of a problem	49%	44%	58%	62%	72%	30%	44%	46%	52%	56%	58%	40%	54%	47%	47%	50%	48%
Somewhat of a problem	32%	33%	30%	28%	24%	39%	32%	34%	30%	34%	27%	34%	31%	33%	31%	31%	34%
Not too much of a problem	13%	16%	8%	9%	4%		20%		14%		11%		10%			13%	14%
Not a problem at all	6%	8%	4%	1%	*%		4%	8%	4%		4%			7%	6%	7%	4%
TOTAL PROBLEM	81%						76%		81%							80%	82%
TOTAL NOT PROBLEM	19%	23%	13%	10%	4%	30%	24%	20%	19%	10%	15%	26%	15%	20%	22%	20%	18%

Q78. Generally speaking, how serious a problem is economic inequality for American society?

	TX Reg	White	Lat	Oth	Dem	GOP	Ind/ Oth	Male	Female	18- 29	30- 49	50+	HS or <	Some Coll	Co11	Pre Debate	Post Debate
Major problem	47%	42%	53%	63%	68%	28%	46%	41%	53%	60%	53%	38%	57%	44%	42%	47%	47%
Somewhat of a problem	29%	28%	34%	23%	25%	32%	28%	32%	25%	24%	32%	28%	25%	27%	33%	29%	28%
Not too much of a problem	17%	21%	9%	11%	6%	26%	18%	19%	15%	13%	12%	22%	16%	18%	17%	15%	21%
Not a problem at all	7%	9%	4%	3%	*%	13%	8%	8%	6%	3%	3%	12%	2%	10%	8%	9%	4%
TOTAL PROBLEM	76%	70%	87%	86%	94%	60%	74%	73%	78%	84%	86%	66%	82%	72%	75%	76%	75%
TOTAL NOT PROBLEM	24%	30%	13%	14%	6%	40%	26%		22%	16%	14%	34%	18%	28%	25%	24%	25%





Q79. Which of the following statements do you agree with more?

	TX Reg	White	Lat	Oth	Dem	GOP	Ind/ Oth	маје	Female		30- 49	50+	HS or <	Some Coll	Coll	Pre Debate	Post Debate
We need to pass an additional coronavirus economic aid package, and Democrats and Republicans are equally responsible for the failure to get it done	51%	48%	50%	68%	59%	41%	57%	48%	55%	62%	59%	42%	58%	53%	45%	53%	49%
We need to pass an additional coronavirus economic aid package, and Republicans are more responsible for the failure	19%	16%	30%	16%	33%	8%	15%	23%	15%	20%	18%	19%	15%	18%	22%	18%	20%
to get it done We need to pass an additional coronavirus economic aid package, and Democrats are more responsible for the failure	20%	23%	15%	13%	6%	36%	15%	23%	18%	13%	14%	27%	15%	24%	21%	20%	20%
to get it done We do not need an additional coronavirus economic aid package	10%	13%	5%	3%	2%	15%	13%	6%	13%	5%	9%	12%	12%	5%	12%	9%	11%

Q80. Do you rent or own the place you live now?

	TX Reg	White	Lat	Oth	Dem	GOP	Ind/ Oth	Male	Female	18- 29	30- 49	50+	HS or <	Some Coll	Co11	Pre Debate	Post Debate
Rent	31%	27%	31%	46%	40%	23%	28%	27%	33%	46%	31%	24%	43%	31%	20%	31%	30%
Own	63%	67%	62%	45%	54%	73%	62%	68%	59%	37%	64%	73%	51%	57%	79%	63%	64%
Live with someone who rents	3%	3%	2%	3%	3%	2%	5%	1%	5%	9%	2%	1%	3%	6%	-	2%	4%
Live with someone who owns	3%	3%	5%	6%	4%	2%	5%	4%	3%	7%	3%	2%	3%	7%	1%	4%	2%

Q81. Over the past few months, has your bank or landlord allowed partial or no rent or mortgage payments because of coronavirus?

	TX Reg	White	Lat	Oth	Dem	GOP	Ind/ Oth	Male	Female		30- 49	50+	HS or <	Some Coll	Co11	Pre Debate	Post Debate
Yes, allowing partial or no payment for a few months.	24%	21%	31%	26%	30%	27%	10%	22%	26%	37%	36%	10%	27%	18%	27%	24%	25%
No, rent or mortgage must be paid in full, on time as	46%	47%	45%	46%	46%	41%	56%	44%	49%	43%	47%	47%	42%	53%	44%	49%	41%
usual. Don't really know	30%	31%	24%	29%	24%	33%	33%	34%	25%	20%	17%	42%	31%	29%	29%	27%	34%

Q82. This year, the United States government implemented the Census population count by sending a postcard to every single household. Did you complete the U.S. Census in 2020?

	TX Reg	White	Lat	Oth	Dem	GOP	Ind/ Oth	ма1е	Female	18- 29	30- 49	50+	HS or <	Some Coll	Co11	Pre Debate	Post Debate
Yes	91%	93%	91%	83%	90%			92%	90%				87%		98%	91%	92%
No	9%	7%	9%	17%	10%	8%	8%	8%	10%	19%	10%	4%	13%	12%	2%	9%	8%





Q83. What was the reason you did not complete the Census?

	TX Reg	White	Lat	Oth	Dem	GOP	Ind/ Oth	Male	Female	18- 29		50+	HS or <	Some Coll		Pre Debate	Post Debate
I don't think I ever received the postcard invitation	76%	84%	71%	66%	79%	64%	89%	70%	81%	87%	61%	82%	64%	89%	68%	80%	66%
I do not want to share my household information with the federal government	24%	16%	29%	34%	21%	36%	11%	30%	19%	13%	39%	18%	36%	11%	32%	20%	34%

Q94. Nonvoters tend to be surrounded by other nonvoters -- of your ten closest friends, how many usually vote?

	TX						Ind/			18-	30-		HS	Some		Pre	Post
	Reg	White	Lat	Oth	Dem	GOP	Oth	Male	Female	29	49	50+	or <	Coll	Coll	Debate	Debate
_																	
0	2%	1%	3%	2%	2%	*%	3%	1%	2%		2%	1%	2%	3%	*%	2%	1%
1	2%	2%	2%	2%	1%	2%	3%	1%	3%	4%	3%	*%	4%	1%	2%	2%	2%
2	4%	3%	5%	8%	4%	4%	4%	3%	5%	8%	6%	1%	5%	5%	2%	4%	4%
3	2%	2%	4%	2%	2%	3%	2%	3%	2%	4%	3%	1%	3%	1%	3%	3%	1%
4	3%	3%	5%	1%	5%	3%	2%	5%	2%	6%	5%	1%	4%	5%	2%	3%	4%
5	9%	9%	9%	10%	10%	8%	10%	7%	11%	11%	14%	5%	11%	11%	6%	10%	8%
6	6%	4%	9%	11%	11%	3%	4%	7%	5%	12%	7%	3%	8%	7%	4%	7%	4%
7	6%	5%	7%	6%	7%	5%	4%	7%	5%	15%	6%	2%	6%	4%	7%	5%	7%
8	14%	14%	13%	14%	17%	8%	19%	16%	12%	15%	13%	14%	11%	17%	14%	15%	12%
9	10%	12%	6%	5%	7%	12%	10%	13%	7%	3%	11%	12%	4%	6%	18%	10%	8%
10	42%	44%	36%	41%	33%	52%	39%	37%	46%	18%	31%	59%	42%	40%	43%	38%	49%
Mean	7.71	7.95	7.11	7.45	7.37	8.14	7.53	7.76	7.66	6.30	7.02	8.75	7.27	7.52	8.24	7.52	8.08

Q95. Do you agree or disagree with: It seems that whoever people vote for, things go on pretty much the same

	TX						Ind/			18-	30-		HS	Some		Pre	Post
	Reg	White	Lat	Oth	Dem	GOP	Oth	Male	Female	29	49	50+	or <	Coll	Coll	Debate	Debate
Strongly agree	22%	20%	23%	29%	20%	26%	18%	22%	22%	29%	26%	16%	26%	19%	22%	22%	22%
Agree	33%	32%	35%	33%	37%	28%	33%	30%	35%	30%	35%	32%	33%	31%	34%	32%	33%
Neither agree nor disagree	22%	22%	24%	22%	18%	23%	27%	23%	22%	24%	19%	23%	21%	28%	17%	23%	20%
Disagree	19%	23%	13%	11%			16%	20%	18%		17%		17%	16%	24%	19%	20%
Strongly disagree	4%	4%	5%	5%	5%	2%	6%	5%	3%	5%	4%	4%	4%	6%	3%	3%	5%
TOTAL AGREE	55%	52%	58%		56%	55%	52%				60%	49%		50%	56%	54%	
TOTAL DISAGREE	23%	27%	18%	16%	26%	22%	22%	25%	21%	17%	20%	28%	21%	22%	27%	22%	25%

Q96. Do you agree or disagree with: Government officials don't care much about what people like me think

	TX Reg	White	Lat	Oth	Dem	GOP	Ind/ Oth	Male	Female	18- 29	30- 49	50+	HS or <	Some Coll	Co11	Pre Debate	Post Debate
Strongly agree	30%	30%	30%	31%	32%	26%	35%	27%	33%	41%	32%	24%	31%	32%	28%	30%	31%
Agree	37%	36%	35%	43%	41%	33%	37%	39%	36%	33%	32%	42%	33%	37%	40%	39%	34%
Nĕither agree nor disagree	19%	18%	22%	19%	18%	21%	17%	20%	18%	19%	19%	19%	22%	18%	17%	18%	21%
Disagree	11%	12%	10%	6%	6%	17%	7%	11%	11%	6%	10%	13%	10%	12%	11%	11%	11%
Strongly disagree	3%	4%	3%	1%	3%	3%	4%	4%	3%	2%	7%	1%	4%	2%	4%	3%	4%
TOTAL AGREE	67%	66%	65%	74%	73%		71%	66%	68%	74%	64%	67%	65%	68%	68%	68%	64%
TOTAL DISAGREE	14%	16%	13%	7%	9%	20%	11%	14%	14%	8%	17%	14%	14%	14%	15%	14%	14%







Q97. Do you agree or disagree with: It is only wishful thinking to believe that one can really influence what happens in society at large

	TX Reg	White	Lat	Oth	Dem	GOP	Ind/ Oth	Male	Female	18- 29	30- 49	50+	HS or <	Some Coll	Co11	Pre Debate	Post Debate
Strongly agree Agree Neither agree nor disagree Disagree Strongly disagree	21% 29% 24% 20%	24% 5%	24% 30% 23% 18% 6%	26% 7% 6%	20% 33% 25% 18%	23% 24% 23% 25% 5%	21% 30% 26% 16% 7%	19% 28% 25% 23% 6%	23% 30% 24% 18%	24% 12% 3%	18% 13% 6%	12% 25% 29% 29% 6%	24% 27% 22% 19%	20% 28% 27% 20% 5%	22%	21% 28% 23% 21% 7%	21% 29% 27% 20%
TOTAL AGREE TOTAL DISAGREE	50% 26%	46% 29%	53% 24%	60% 14%	52% 23%	47% 30%	51% 23%	46% 29%	53% 23%			37% 34%	51% 28%		51% 25%	49% 27%	50% 23%

Q98. Do you agree or disagree with: The way people vote is the main thing that decides how things are run in this country

	TX Reg	White	Lat	Oth	Dem	GOP	Ind/ Oth	Male	Female	18- 29	30- 49	50+	HS or <	Some Coll	Co11	Pre Debate	Post Debate
Strongly agree	26%	23%	27%	36%	29%	29%	16%	27%	25%	36%		1/%	33%	25%	21%	26%	27%
Agree	36%	36%	39%	30%	37%	36%	35%	37%	35%	31%	36%	38%	37%	35%	37%	37%	35%
Neither agree nor disagree	25%		20%	25%		25%	29%	24%	26%	23%	26%	25%	24%	25%	25%	24%	27%
Disagree	9%	10%	10%	7%	10%	7%	13%	10%	8%	7%	4%	14%	6%	9%	12%	10%	8%
Strongly disagree	4%	4%	4%	2%	1%	4%	7%	2%	6%	3%	1%	6%	1%	6%	4%	4%	3%
TOTAL AGREE	62%	60%	67%	67%	67%	65%	50%	64%		66%	69%	55%	70%	60%	58%	62%	61%
TOTAL DISAGREE	13%	14%	14%	9%	11%	11%	20%	12%	14%	10%	5%	20%	7%	15%	17%	14%	12%

Q99. Do you agree or disagree with: The two-party system has failed and isn't properly representing everyone's interests

	TX Reg	White	Lat	Oth	Dem	GOP	Ind/ Oth	Male	Female	18- 29	30- 49	50+	HS or <	Some Coll	Co11	Pre Debate	Post Debate
Strongly agree	31%	33%	28%	24%	27%	31%	37%	29%	33%	38%	36%	25%	34%	30%	29%	32%	28%
Agree	27%	25%	33%	30%	34%	22%	25%	26%	28%	25%	29%	27%	25%	26%	31%	27%	29%
Néither agree nor disagree	25%	23%	26%	29%	24%	26%	24%	25%	24%	28%	21%	26%	28%	29%	18%	24%	26%
Disagree	12%	12%	9%	14%	11%	14%	9%	14%	9%	8%	10%	15%	7%	10%	17%	11%	14%
Strongly disagree	5%	6%	5%	3%	4%	7%	5%	6%	5%	1%	5%	7%	6%	6%	4%	6%	4%
TOTAL AGREE	58%			54%		53%	62%				65%	52%		56%	61%	59%	57%
TOTAL DISAGREE	17%	18%	13%	16%	15%	21%	14%	20%	14%	9%	15%	22%	13%	16%	21%	17%	17%

Q100. How active in politics is your family? Is it very active, active, somewhat active or not active?

	TX Reg	White	Lat	Oth	Dem	GOP	Ind/ Oth	ма1е	Female	18- 29	30- 49	50+	HS or <	Some Coll	Co11	Pre Debate	Post Debate
Very active	21%	23%	19%	17%	21%	24%	18%	22%	21%	33%	26%	13%	20%	19%	25%	23%	19%
Active	28%	27%	25%	34%	31%	30%	20%	27%	29%	23%	32%	26%	27%	30%	26%	29%	25%
Somewhat active	31%	29%	37%	32%	31%	28%	35%	31%	31%	33%	26%	33%	28%	31%	32%	30%	32%
Not active	20%	22%	19%	17%	18%	19%	27%	21%	20%	12%	15%	27%	24%	20%	17%	18%	24%

Q101. Did your parent/parents vote in the last election?

	TX Reg	White	Lat	Oth	Dem	GOP	Ind/ Oth	Male	Female	18- 29	30- 49	50+	HS or <	Some Coll	Co11	Pre Debate	Post Debate
Yes	56%	56%	48%	63%	56%	54%	57%	58%	54%	78%	68%			57%	60%	59%	50%
No	35%	34%	44%	29%	36%	37%	30%	32%	38%	19%	21%	51%	41%	34%	31%	32%	41%
Don't know	9%	10%	8%	8%	8%	8%	13%	11%	8%	3%	11%	11%	10%	9%	9%	10%	8%





Q102. Did your grandparent/grandparents vote in the last election?

	TX Reg	White	Lat	Oth	Dem	GOP	Ind/ Oth	ма1е	Female	18- 29	30- 49	50+	HS or <	Some Coll	Co11	Pre Debate	Post Debate
Vas	26%	24%	2.20/	26%	2 50/	270/	3.50/	270/	25%	469/	200/	00/	2.49/	20%	25%	200/	20%
Yes	26%		23%	36%	25%	27%				46%			24%			28%	20%
No	60%	61%	66%	47%	60%	63%	55%	57%	63%	42%	48%	76%	63%	58%	60%	57%	67%
Don't know	14%	15%	11%	17%	15%	10%	21%	16%	12%	13%	13%	15%	13%	13%	16%	15%	13%

Q103. Do you find it harder to vote now than in the past? That is, is it harder, about the same, or easier?

	TX Reg	White	Lat	Oth	Dem	GOP	Ind/ Oth	ма1е	Female	18- 29	30- 49	50+	HS or <	Some Coll	Co11	Pre Debate	Post Debate
Harder	20%	17%	24%	24%	25%	15%	19%	18%	21%	31%	21%	14%	17%	17%	24%	19%	21%
About the same	60%	61%	56%	63%	62%	55%	65%	59%	61%	58%	59%	62%	60%	67%	53%	61%	58%
Easier	20%	22%	19%	13%	13%	30%	15%	22%	18%	11%	20%	24%	23%	16%	23%	20%	21%

Q104. Please select the most important factor in a candidate receiving your vote:

	TX Reg	White	Lat	Oth	Dem	GOP	Ind/ Oth	Male	Female	18- 29	30- 49	50+	HS or <	Some Coll	Co11	Pre Debate	Post Debate
They listen and respect	32%	28%	41%	38%	34%	36%	23%	34%	30%	37%	42%	22%	38%	29%	30%	31%	33%
your views Their personality matches	7%	4%	11%	16%	12%	5%	3%	6%	9%	10%	12%	3%	9%	5%	8%	7%	8%
yours The policy position matches	36%	43%	21%	25%	31%	40%	35%	38%	34%	25%	29%	45%	26%	38%	41%	36%	35%
yours Their values match yours	25%	25%	27%	22%	22%	19%	38%	22%	27%	28%	17%	29%	26%	27%	21%	26%	23%





Q1. Many people are busy and don't get a chance to vote in every election. In many states, early voting and vote-by-mail has already started, while in other states voting only takes place on election day. Thinking ahead to the November 2020 election, what would you say the chances are that you will vote in the election for President, U.S. Congress, and other state offices?

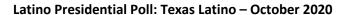
	TX Lat	Span Int	Eng Int	Male	Female	Forn Born		Dem	GOP	Ind/ Oth	18- 29	30- 49	50+	Mex	Non Mex	HS or <	Some Coll	Co11	3rd Gen	2nd Gen
I have already voted- using absentee or mail ballot by US Mail	18%	17%	19%	22%	14%	12%	21%	19%	20%	13%	12%	18%	23%	18%	19%	16%	20%	21%	20%	24%
I have already voted- dropping an absentee or mail ballot in drop box	2%	2%	2%	2%	3%	4%	2%	4%	1%	-	5%	1%	2%	2%	3%	3%	3%	-	2%	2%
I have already voted - using early, in-person voting	30%	23%	32%	29%	30%	23%	31%	35%	27%	21%	18%	29%	39%	29%	32%	22%	29%	44%	35%	24%
Almost certain I will vote Probably will vote Chances are 50-50	37% 8% 3%	8% 4%	35% 7% 2%	35% 6% 4%	39% 9% 1%	9% 3%	34% 7% 2%	35% 6% 1%		42% 9% 7%	46% 12% 2%	42% 5% 2%	25% 6% 3%	38% 7% 2%	33% 9% 3%	42% 8% 4%	35% 9% 1%	29% 4% 1%	33% 7% 2%	8% 2%
Probably will NOT vote Certain that I won't vote TOTAL VOTED	1% 1% 51%	3% 2% 43%	1% 1% 54%	1% 1% 53%	1% 2% 48%	2% 1% 39%	1% 1% 54%	- *% 58%	2% - 48%	3% 5% 34%	2% 3% 35%	1% 49%	2% 1% 64%	1% 2% 49%	1% 54%	2% 2% 42%	1% 2% 52%	- 66%	*% 1% 57%	2%

Q2. During the 2020 election and campaign, did anyone from a campaign, political party, or a community organization contact you to ask you to vote, or register to vote?

	TX Lat	Span Int		Male	Female	Forn Born		Dem	GOP	Ind/ Oth		30- 49	50+	Mex		HS or <	Some Coll	Co11		2nd Gen
Yes, people from the	40%	21%	47%	35%	46%	27%	45%	51%	23%	31%	44%	40%	37%	38%	45%	31%	47%	49%	47%	41%
Democratic side Yes, people from the Republican side	23%	11%	27%	23%	23%	15%	25%	11%	54%	22%	18%	23%	27%	21%	30%	15%	26%	35%	27%	22%
Yes, people from non-	5%	6%	5%	6%	4%	4%	6%	4%	4%	11%	1%	4%	10%	5%	7%	4%	6%	7%	6%	5%
partisan community groups Yes, people from a Latino based community group	5%	3%	6%	5%	6%	2%	6%	4%	9%	5%	5%	8%	3%	4%	9%	1%	7%	10%	7%	4%
No, nobody contacted me	43%	66%	35%	49%	38%	63%	37%	43%	29%	58%	44%	45%	42%	47%	33%	57%	37%	27%	34%	43%

Q3. Were the people who contacted you Latinos, non-Latinos, or both?

	TX Lat	Span Int	Eng Int	Male	Female	Forn Born		Dem	GOP	Ind/ Oth	18- 29	30- 49	50+	Mex	Non Mex	HS or <	Some Coll	Co11		2nd Gen
Latinos	27%	40%	25%	29%	26%	41%	25%	34%	23%	11%	33%	24%	27%	26%	30%	35%	20%	27%	22%	31%
Non-Latinos	12%	23%	10%	16%	9%	17%	10%	11%	11%	15%	12%	14%	9%	12%	13%	14%	11%	11%	10%	9%
Both	37%	27%	39%	38%	37%	22%	40%	35%	38%	43%	36%	45%	30%	37%	37%	26%	45%	40%	38%	45%
Don't know	24%	10%	26%	18%	28%	21%	25%	19%	29%	31%	20%	17%	34%	25%	21%	25%	25%	22%	30%	15%







Q4. In which of the following ways were you contacted?

	TX Lat	Span Int	Eng Int	Male	Female	Forn Born	US Born	Dem	GOP	Ind/ Oth	18- 29	30- 49	50+	Mex	Non Mex	HS or <	Some Coll	Co11	3rd Gen	2nd Gen
Someone came to my home Phone call Text message Email Direct message on social	13% 42% 46% 34% 12%	11% 48% 40% 25% 11%	14% 41% 47% 36% 12%	13% 50% 47% 35% 13%	14% 35% 45% 34% 12%	16% 46% 45% 26% 10%	13% 41% 45% 36% 12%	15% 38% 44% 32% 12%	15% 48% 44% 43% 17%	6% 50% 55% 28% 3%	13% 39% 54% 40% 20%	16% 47% 40% 38% 14%	11% 41% 45% 26% 4%	12% 41% 43% 32% 11%	18% 46% 53% 40% 14%	11% 43% 32% 26% 6%	16% 47% 53% 37% 13%	14% 37% 54% 41% 18%	13% 41% 41% 35% 9%	12% 42% 54% 39% 19%
media Mail sent to my house Someone talked to me on the street, outside a store or something similar	28% 7%	6% 6%	32% 7%	27% 6%	28% 7%	11% 6%	32% 7%		34% 3%	34% 3%	15% 6%	30% 13%	34% 1%	32% 8%	16% 5%	14% 11%	36% 5%	33% 5%	31% 8%	34% 5%





Q5. Overall, what are the most important issues that you want for the next president to address?

	TX Lat	Span Int		Male	Female	Forn	US Born	Dem	GOP	Ind/ Oth	18- 29	30- 49	50+	Mex	Non Mex	HS or <	Some Coll	Coll	3rd Gen	2nd Gen
Responding to Coronavirus / COVID-19	56%	55%	56%	57%	55%	68%	51%	64%	39%	52%	50%	54%	63%	56%	55%	60%	51%	54%	56%	43%
Lowering the costs of health care	33%	33%	32%	31%	34%	39%	30%	33%	29%	34%	30%	26%	41%	34%	29%	35%	37%	22%	32%	27%
Improving wages and incomes Unemployment / Creating	25% 25%		20% 25%	29% 28%	22% 22%	41% 19%	20% 26%	22% 24%	27% 29%	30% 24%	29% 23%	27% 30%	21% 21%	26% 25%	24% 25%	29% 20%	20% 26%	27% 31%	19% 26%	22% 27%
more jobs Protecting immigrant rights Stopping discrimination against immigrants and Latinos	15% 16%		11% 14%	13% 15%	17% 17%	25% 16%	12% 16%	18% 18%	13% 12%	10% 14%	19% 16%	16% 17%	11% 15%	15% 16%	15% 15%	19% 17%	12% 12%	12% 19%	10% 16%	15% 15%
Criminal justice and police reform	11%	4%	14%	11%	12%	3%	15%	11%	13%	10%	12%	14%	8%	11%	12%	9%	15%	12%	16%	13%
Improving K-12 education and schools	7%	7%	7%	8%	6%	10%	6%	7%	8%	8%	5%	10%	6%	8%	6%	9%	3%	9%	5%	8%
Addressing the rising cost of college and vocational schooling	3%	1%	3%	1%	4%	4%	2%	3%	3%	2%	6%	2%	1%	2%	6%	3%	2%	4%	2%	3%
Lowering taxes Decrease government	10% 5%		10% 5%	9% 7%	11% 3%	8% 3%	10% 6%	8% 3%	16% 8%	8% 7%	9% 3%	10% 5%	11% 7%	10% 6%	9% 3%	7% 3%	13% 7%	12% 6%	9% 7%	13% 4%
spending Combating climate change and pollution	5%	5%	5%	4%	7%	4%	6%	8%	4%	1%	5%	3%	8%	4%	10%	5%	5%	7%	7%	3%
Creating more affordable housing	4%	2%	4%	1%	6%	*%	5%	4%	3%	5%	5%	5%	1%	5%	1%	3%	6%	2%	6%	3%
Addressing rising rent and homelessness	2%	-	3%	1%	2%	1%	2%	1%	2%	3%	3%	3%	-	2%	2%	2%	1%	2%	3%	1%
Addressing mass shootings and gun safety policy	3%	1%	3%	1%	5%	1%	3%	3%	3%	2%	3%	3%	3%	2%	4%	2%	5%	2%	3%	3%
Lowering the cost of college	4%	2%	5%	4%	5%	5%	4%	5%	3%	5%	10%	3%	1%	5%	3%	6%	4%	2%	3%	6%
Protecting women's reproductive health	5%		7%	2%	8%	1%	7%	8%	1%	2%	11%	3%	3%	5%	5%	5%	5%	7%	6%	8%
Limiting abortion Stopping Pelosi and the	4% 4%		5% 6%	3% 4%	5% 5%	1% 1%	5% 6%	3% *%	9% 13%	2% 6%	4% 5%	5% 3%	3% 6%	5% 4%	2% 5%	4% 3%	4% 8%	6% 3%	6% 7%	3% 4%
Democratic agenda Stopping Trump and the Republican agenda	13%	3%	17%	13%	13%	5%	16%	20%	4%	5%	8%	11%	19%	13%	14%	10%	15%	16%	17%	13%
Border security to control immigration	4%	-	5%	5%	3%	-	5%	1%	8%	4%	2%	3%	5%	4%	2%	1%	5%	6%	5%	5%
Combating terrorism Reducing crime	6% 5%	2%	7% 6%	9% 4%	4% 7%	2% 1%	8% 7%	4% 3%	5% 10%	13% 6%	3% 6%	8% 7%	7% 3%	6% 6%	8% 4%	6% 3%	7% 6%	5% 8%	8% 5%	8% 11%
Getting gangs and drugs off the streets	3%		3%	3%	2%	1%	3%	2%	3%	5%	3%	2%	4%	2%	5%	2%	2%	4%	4%	2%
Eliminating voter suppression Other	2% 2%		3% 2%	3% 3%	2% 2%	1% 2%	3% 3%	3% 1%	2% 1%	1% 6%	2% 2%	1% 3%	4% 2%	2% 2%	3% 4%	2%	2% 3%	6% 2%	3% 3%	1% 2%

Q6. Overall, do you approve or disapprove of the way Donald Trump is handling his job as President?

	TX Lat	Span Int	Eng Int	маје	Female	Forn Born		Dem	GOP	Ind/ Oth	18- 29	30- 49	50+	Mex	Non Mex	HS or <	Some Coll	Co11	3rd Gen	2nd Gen
Strongly approve	20%	13%	23%	24%	17%	13%	23%	5%	60%	20%	14%	23%	22%	20%	21%	17%	18%	29%	23%	21%
Somewhat approve	14%	16%	14%	15%	13%	15%	14%	8%	24%	20%	14%	19%	10%	12%	22%	11%	20%		14%	14%
									70/											
Somewhat disapprove	15%	19%	13%	16%	14%	15%	15%	14%	1%	23%		12%	14%	16%	10%	15%	16%	14%	14%	15%
Strongly disapprove	50%	53%	50%	45%	56%	57%	49%	73%	9%	37%	51%	46%	54%	51%	48%	58%	46%	42%	48%	49%
TOTAL APPROVE	35%	28%	37%	39%	30%	28%	37%	12%	84%	40%	29%	42%	32%	32%	42%	28%	38%	43%	38%	35%
TOTAL DISAPPROVE	65%			61%		72%	63%	88%					68%				62%	57%	62%	





Q7. Overall, do you approve or disapprove of the way Donald Trump is handling the U.S. economy?

	TX Lat	Span Int		Male	Female	Forn Born		Dem	GOP	Ind/ Oth	18- 29	30- 49	50+	Mex	Non Mex	HS or <	Some Coll	Co11	3rd Gen	2nd Gen
Strongly approve Somewhat approve Somewhat disapprove Strongly disapprove TOTAL APPROVE TOTAL DISAPPROVE	20% 18% 18% 45% 38% 62%	12% 22% 21% 45% 34% 66%	17% 44% 39%	36% 43%	17% 15% 15% 53% 32% 68%	16% 15% 20% 48% 31% 69%	17% 43% 39%	3% 11% 20% 66% 14% 86%		23% 25% 23% 28% 48% 52%	16% 14% 20% 50% 30% 70%	22% 23% 17% 38% 45% 55%	21% 15% 17% 46% 37% 63%	19% 16% 17% 48% 35% 65%	24% 22% 20% 34% 46% 54%	15% 15% 20% 50% 31% 69%		18% 15% 37% 47%		18% 17% 17% 48% 35% 65%

Q8. Overall, do you approve or disapprove of the way Donald Trump is handling the coronavirus pandemic?

	TX Lat	Span Int		Male	Female	Forn Born		Dem	GOP	Ind/ Oth	18- 29	30- 49	50+	Mex		HS or <	Some Coll	Coll	3rd Gen	2nd Gen
_																				
Strongly approve	17%	9%	20%	21%	13%	12%	19%	3%	51%	18%	12%	21%	17%	17%	17%	13%	17%	25%	21%	15%
Somewhat approve	15%	15%	15%	16%	14%	10%	16%	7%	27%	20%	12%	18%	13%	13%	21%	13%	19%	13%	15%	18%
Somewhat disapprove	12%	18%	11%	13%	12%	14%	12%	13%	8%	16%	16%	11%	11%	12%	12%	12%	13%	11%	10%	16%
Strongly disapprove	56%	59%	55%	50%	61%	65%	53%	78%	14%	45%	60%	50%	59%	58%	49%	62%	51%	52%	54%	52%
TOTAL APPROVE	32%	23%	35%	36%	27%	22%	35%	9%	79%	39%	24%	39%	30%	29%	39%	26%	36%	37%	36%	32%
TOTAL DISAPPROVE	68%	77%	65%	64%	73%	78%	65%	91%	21%	61%	76%	61%	70%	71%		74%	64%	63%	64%	68%

Q8. What about your governor, do you approve or disapprove of the way the governor here in [STATE] is handling the coronavirus pandemic?

	TX Lat	Span Int		Male	Female	Forn Born		Dem	GOP	Ind/ Oth	18- 29	30- 49	50+	Mex	Non Mex	HS or <	Some Coll	Co11	3rd Gen	2nd Gen
Strongly approve Somewhat approve Somewhat disapprove Strongly disapprove TOTAL APPROVE TOTAL DISAPPROVE	21% 28% 23% 27% 49% 51%	22% 27% 51%	49%	26% 29% 22% 23% 54% 46%	16% 28% 24% 32% 44% 56%	21% 31% 22% 26% 53% 47%	21% 27% 24% 29% 48% 52%	11% 25% 30% 35% 36% 64%	81%	22% 27% 51%	20% 29% 28% 22% 49% 51%	21% 29% 24% 26% 50% 50%	21% 27% 19% 33% 48% 52%	22% 28% 24% 25% 51% 49%	16% 28% 20% 36% 45% 55%	25% 25% 50%	17% 31% 23% 29% 48% 52%	25% 24% 20% 31% 49% 51%	24% 24% 27% 25% 48% 52%	48%

Q10. Please indicate your overall opinion of: Former Vice President Joe Biden

	TX Lat	Span Int	Eng Int	маlе	Female	Forn Born	US Born	Dem	GOP	Ind/ Oth	18- 29	30- 49	50+	Mex	Non Mex	HS or <	Some Coll	Coll	3rd Gen	2nd Gen
Very favorable	39%	40%	38%	39%	38%	40%	39%	56%	16%	18%	29%	38%	47%	41%	32%	42%	33%	39%	42%	34%
Somewhat favorable	29%	32%	27%	26%	31%	29%	28%	34%	19%	25%	33%	34%	19%	27%	33%	27%	28%	32%	24%	34%
Somewhat unfavorable	7%	11%	6%	9%	6%	11%	6%	5%	10%	12%	10%	6%	7%	7%	9%	7%	8%	8%	6%	5%
Very unfavorable	18%	5%	23%	20%	17%	7%	22%	1%	48%	30%	17%	16%	21%	18%	18%	13%	24%	20%	23%	21%
TOTAL FAVORABLE	67%	72%	65%	65%	69%	69%	67%	90%	35%	43%	62%	72%	66%	68%	65%	69%	61%	71%	66%	68%
TOTAL UNFAVORABLE	26%	15%	29%	28%	23%	19%	28%	6%	58%		27%	22%	28%	25%	28%	20%	32%	28%	29%	26%
No opinion	6%	11%	5%	5%	7%	10%	5%	3%	5%	14%	9%	5%	5%	6%	6%	9%	6%	1%	5%	3%
Haven't heard enough to say	1%	2%	1%	1%	1%	2%	1%	*%	3%	1%	2%	*%	1%	1%	1%	2%	1%	-	-	2%





Q11. Please indicate your overall opinion of: President Donald Trump

	TX	Span	Eng	_		Forn	US			Ind/	18-	30-			Non	HS	Some		3rd	2nd
	Lat	Int	Int	Male	Female	Born	Born	Dem	GOP	Oth	29	49	50+	Mex	Mex	or <	Coll	Coll	Gen	Gen
Very favorable	20%	11%	23%	25%	15%	12%	22%	3%	59%	24%	12%	24%	22%	19%	23%	15%	21%	28%	24%	20%
Somewhat favorable	9%	11%	9%	10%	9%	11%	9%	4%	18%	13%	10%	11%	7%	9%	11%	7%	13%	10%	10%	8%
Somewhat unfavorable	11%	16%	10%	10%	13%	8%	12%	12%	9%	12%	14%	14%	7%	12%	10%	11%	13%	9%	11%	14%
Very unfavorable	55%	54%	56%	52%	59%	60%	54%	78%	11%	45%	58%	48%	60%	56%	53%	61%	50%	52%	54%	55%
TOTÁL FAVORABLE	29%	22%	32%	34%	24%	23%	31%	7%	77%	37%	22%	35%	29%	28%	35%	21%	34%	38%	33%	27%
TOTAL UNFAVORABLE	67%	70%	65%	62%	72%	69%	66%	90%	21%	56%	72%	62%	67%	68%	63%	72%	63%	62%	65%	69%
No opinion	4%	8%	2%	4%	4%	8%	2%	3%	2%	7%	5%	3%	4%	4%	2%	6%	3%	-	2%	4%
Haven't heard enough to say	*%	*%	-	-	*%	-	*%	*%	-	_	-	_	*%	*%	-	*%	_	_	-	*%

Q12. Please indicate your overall opinion of: Vice President Mike Pence

	TX	Span	Eng	_		Forn	US			Ind/	18-	30-			Non	HS	Some		3rd	2nd
	Lat	Int	Int	Male	Female	Born	Born	Dem	GOP	Oth	29	49	50+	Mex	Mex	or <	Coll	Coll	Gen	Gen
6 17	1.60/		1.00/	1.50/	1.60/	1.00/	170/		430/	210/		1.60/		1.40/	1.00/	1.00/	1.60/	2.40/	1.00/	1.40/
Very favorable	16%	8%	18%	15%	16%	10%	1/%	2%	43%	21%	9%	16%	20%	14%	19%	10%	16%	24%	19%	14%
Somewhat favorable	17%	23%	14%	22%	11%	20%	16%	14%	27%	15%	12%	20%	17%	16%	20%	16%	21%	14%	17%	14%
Somewhat unfavorable	14%	18%	13%	13%	16%	17%	13%	17%	8%	14%	14%	20%	8%	14%	13%	15%	10%	17%	12%	14%
Very unfavorable	41%	31%	45%	37%	45%	35%	44%	59%	13%	27%	44%	32%	49%	42%	39%	40%	41%	42%	43%	45%
TOTAL FAVORABLE	32%	32%	33%	38%	27%	29%	33%	16%	70%	36%	22%	36%	37%	30%	39%	26%	37%	38%	36%	28%
TOTAL UNFAVORABLE	55%	49%	57%	50%	61%	52%	56%	76%	21%	40%	58%	52%	57%	56%	52%	56%	52%	60%	55%	59%
No opinion	8%	13%	6%	9%	8%	12%	6%	6%	4%	16%	13%	7%	5%	9%	5%	12%	7%	1%	6%	7%
Haven't heard enough to say	4%	6%	4%	4%	4%	6%	4%	2%	5%	8%	7%	4%	2%	4%	4%	6%	4%	1%	2%	6%

Q13. Please indicate your overall opinion of: California Senator Kamala Harris

	TX Lat	Span Int		Male	Female	Forn Born		Dem	GOP	Ind/ Oth	18- 29	30- 49	50+	Mex	Non Mex	HS or <	Some Coll	Co11	3rd Gen	2nd Gen
.v	2.20/	270/	2.50/	2.20/	220/	220/	2.40/	4.00/	1 50/	1 20/	2.00/	200/	400/	2.40/	200/	220/	200/	370/	3.50/	210/
Very favorable	33%	27%	35%	33%	33%	33%	34%	48%	15%	13%	28%	29%	40%	34%	30%	32%	30%	37%	35%	31%
Somewhat favorable	24%	32%	21%	23%	26%	25%	23%	30%	10%	25%	21%	30%	21%	23%	29%	24%	23%	26%	22%	25%
Somewhat unfavorable	8%	11%	7%	7%	9%	11%	7%	6%	13%	9%	11%	8%	6%	8%	8%	8%	7%	10%	6%	8%
Very unfavorable	19%	7%	23%	21%	16%	5%	23%	4%	51%	21%	13%	20%	22%	18%	19%	11%	26%	23%	25%	19%
TOTAL FAVORABLE	57%	59%	56%	55%	59%	57%	57%	78%	25%	38%	49%	59%	62%	57%	59%	57%	53%	63%	58%	57%
TOTAL UNFAVORABLE	27%	18%	30%	28%	25%	17%	30%	10%	64%	30%	24%	28%	27%	27%	27%	19%	33%	33%	32%	27%
No opinion	10%	13%	9%	10%	9%	15%	8%	8%	6%	20%	17%	7%	8%	11%	8%	14%	9%	3%	8%	7%
Haven't heard enough to say	6%	10%	5%	7%	6%	11%	5%	4%	5%	13%	10%	6%	3%	6%	6%	10%	5%	1%	2%	9%

Q14. Please indicate your overall opinion of: Former President Barack Obama

	TX Lat	Span Int	Eng Int	Male	Female	Forn		Dem	GOP	Ind/ Oth	18- 29	30- 49	50+	Mex	Non Mex	HS or <	Some	Coll	3rd Gen	2nd Gen
Very favorable	54%	53%	54%	54%	53%	53%	55%	72%	19%	44%	51%	53%	57%	55%	49%	62%	42%	54%	58%	49%
Somewhat favorable	19%	23%	18%	18%	20%	20%	18%	21%	18%	17%	27%	20%	12%	18%	24%	17%	23%	19%	14%	25%
Somewhat unfavorable	7%	7%	7%	6%	7%	7%	7%	2%	14%	10%	6%	8%	6%	7%	6%	4%	7%	10%	8%	4%
Very unfavorable	14%	6%	16%	16%	11%	8%	15%	1%	42%	15%	6%	13%	20%	13%	15%	9%	19%	14%	16%	13%
TOTAL FAVORABLE	73%	75%	72%		74%			93%			78%		69%	73%			65%	73%		75%
TOTAL UNFAVORABLE	20%	12%	23%	23%	18%	15%	22%	4%	57%	25%	13%		26%	20%	22%	13%	27%	25%		18%
No opinion	6%	12%	4%	5%	8%	11%	5%	3%	7%	13%	9%	6%	5%	7%	5%	8%	8%	2%	4%	6%
Haven't heard enough to say	*%	*%	*%	-	1%	-	*%	*%	-	1%	1%	-	*%	*%	1%	*%	1%	-	-	1%





Q15. Please indicate your overall opinion of: Vermont Senator Bernie Sanders

		Span				Forn				Ind/	18-	30-			Non	HS	Some		3rd	2nd
	Lat	Int	Int	мате	Female	Born	Born	Dem	GOP	Oth	29	49	50+	Mex	Mex	or <	Coll	Coll	Gen	Gen
Very favorable	24%	17%	27%	20%	28%	21%	26%	34%	16%	11%	32%	20%	23%	27%	17%	24%	27%	22%	25%	28%
Somewhat favorable	30%	35%	28%	31%	29%		30%	38%	15%		29%	28%	33%	30%	31%	30%	25%	36%	28%	32%
Somewhat unfavorable	9%	16%	7%	10%	9%	15%	7%	8%	13%	10%	7%	11%	10%	9%	10%	10%	5%	15%	8%	6%
Very unfavorable	16%	8%	19%	20%	12%		19%	5%	38%	21%	10%	18%	20%	16%	18%	13%	21%	17%	20%	16%
TOTAL FAVORABLE	54%		56%	52%	57%			71%		37%	62%		56%			54%	52%	58%		60%
TOTAL UNFAVORABLE	26%	25%	26%	30%		25%	26%	13%	51%	31%	17%		30%			23%	26%	32%		22%
No opinion	14%	14%	15%		17%	14%	15%	11%	14%	24%	17%	15%	12%	14%	16%	15%	19%	8%	15%	15%
Haven't heard enough to say	5%	10%	3%	6%	5%	9%	3%	5%	3%	7%	4%	9%	2%	4%	8%	8%	4%	1%	3%	3%

Q16. Thinking about the 2020 presidential election, [DID YOU VOTE FOR/PLAN TO VOTE FOR] [ROTATE: the Republican ticket, Donald Trump and Mike Pence or for the Democratic ticket, Joe Biden and Kamala Harris] or someone else?

	TX Lat	Span Int		Male	Female		US Born	Dem	GOP	Ind/ Oth	18- 29	30- 49	50+	Mex	Non Mex	HS or <	Some Coll	Coll	3rd Gen	2nd Gen
[DID/CERTAIN TO] vote Trump & Pence	24%	10%	29%	28%	20%	14%	28%	3%	75%	28%	16%	28%	26%	23%	28%	17%	27%	33%	30%	24%
Lean Trump & Pence [DID/CERTAIN TO] vote Biden & Harris	4% 5 <i>7</i> %	4% 62%	4% 56%	4% 56%	3% 59%	3% 62%	4% 56%	2% 84%	6% 10%	8% 38%	7% 57%	4% 52%	1% 63%	3% 61%	6% 48%	4% 62%	5% 53%	3% 54%	3% 5 7 %	6% 56%
Lean Biden & Harris TOTAL TRUMP & PENCE TOTAL BIDEN & HARRIS Someone else Completely undecided	9% 28% 66% 2% 4%		7% 33% 62% 1% 3%	6% 32% 62% 2% 4%	11% 24% 70% 2% 4%	12% 17% 74% 3% 6%	7% 32% 64% 1% 3%	10% 5% 94% *% 1%	4% 81% 14% 1% 4%	10% 36% 48% 5% 11%		8% 33% 60% 2% 5%	6% 27% 69% 1% 3%	7% 26% 67% 2% 4%	14% 34% 62% 1% 3%			6% 36% 60% 1% 4%	5% 33% 62% 1% 3%	12% 29% 67% 1% 2%

Q17. Regardless of [WHO YOU VOTED FOR/PLANNING TO VOTE FOR], who do you think is going to win the 2020 presidential election? [ROTATE: the Republican ticket, Donald Trump and Mike Pence or for the Democratic ticket, Joe Biden and Kamala Harris?]

	TX	Span	_	_	_	Forn				Ind/	18-	30-			Non	HS	Some		3rd	2nd
	Lat	Int	Int	Male	Female	Born	Born	Dem	GOP	Oth	29	49	50+	Mex	Mex	or <	Coll	Coll	Gen	Gen
Trump & Pence	28%	19%	32%	32%	25%	19%	31%	7%	74%	38%	25%	33%	26%	26%	35%	20%	33%	39%	33%	27%
Biden & Harris	59%	70%	55%	59%	59%	69%	56%	84%	18%	42%	60%	57%	61%	61%	53%	66%	55%	51%	53%	60%
Don't know	13%	11%	13%	9%	16%	12%	13%	10%	8%	20%	15%	10%	13%	13%	12%	14%	12%	10%	13%	12%

Q18. Thinking about the 2020 election for Congress. In your district here in [STATE] [DID YOU VOTE FOR/DO YOU PLAN TO VOTE FOR] [ROTATE: the Republican candidate, or for the Democratic candidate for the U.S. House of Representatives?]

	TX Lat	Span Int	Eng Int	Male	Female	Forn Born		Dem	GOP	Ind/ Oth	18- 29	30- 49	50+	Mex	Non Mex	HS or <	Some Coll	Co11	3rd Gen	2nd Gen
[DID/CERTAIN TO] vote Republican	21%	9%	26%	23%	19%	10%	25%	1%	73%	22%	12%	25%	25%	20%	25%	13%	27%	29%	28%	19%
Lean Republican [DID/CERTAIN TO] vote	6% 55%		6% 53%	5% 55%		6% 58%	6% 55%	2% 84%	12% 9%	8% 32%	9% 51%	6% 51%	2% 63%	4% 59%	9% 44%	6% 58%	4% 54%	8% 53%	4% 57%	9% 51%
Democrat Lean Democrat TOTAL REPUBLICAN	9% 27%		8% 32%	7% 28%		12% 15%	7% 30%	11% 3%	3% 85%	8% 30%	14% 21%	9% 31%	4% 27%	6% 24%	15% 35%	10% 19%	10% 31%	5% 37%	4% 32%	11% 28%
TOTAL DEMOCRAT Someone else	64% 2%	72%		62% 4%		70%	62% 1%	95% 1%	12%		65% 4%		67% 2%		59% -	67% 5%	63% 1%	58%		
Completely undecided Pretty sure I won't vote	5% 2%		4% 1%	4% 2%	5% 2%	6% 3%	4% 2%	1% -	2% 1%	16% 8%	6% 3%	5% 2%	3% 1%	5% 2%	4% 2%	6% 3%	3% 2%	5% -	5% 1%	4% 4%







Q20. Thinking about the 2020 election for U.S. Senate here in Texas, [DID YOU VOTE FOR/DO YOU PLAN TO VOTE FOR] [ROTATE: the Republican John Cornyn or for the Democrat MJ Hegar?]

	TX Lat	Span Int	Eng Int	маlе	Female	Forn Born	US Born	Dem	GOP	Ind/ Oth	18- 29	30- 49	50+	Mex	Non Mex	HS or <	Some Coll	Coll	3rd Gen	2nd Gen
[DID/CERTAIN TO] vote	24%	17%	27%	31%	18%	18%	26%	8%	70%	22%	17%	26%	28%	23%	28%	17%	28%	34%	27%	24%
Lean Cornyn	5%	6%	4%	6%	3%	7%	4%	3%	7%	7%	5%	5%	4%	4%	5%	5%	5%	3%	5%	3%
[DID/CERTAIN TO] vote Hegar	45%	42%	46%	45%	45%	44%	45%	67%	8%	27%	38%	39%	55%	47%	38%	44%	43%	49%	47%	42%
Lean Hegar	8%	9%	7%	6%	10%	9%	7%	9%		6%	15%	8%	1%	5%	16%	8%	8%	7%	5%	10%
TOTAL CÖRNYN	29%		31%	37%		24%	30%	11%		28%		31%	33%	28%	33%	22%		36%	32%	27%
TOTAL HEGAR	52%		53%	50%	55%	53%	52%	75%	14%	33%	53%	47%	57%	52%	54%	52%	51%		52%	52%
Someone else	5%	10%		4%	5%	8%	4%	5%	1%	6%	7%	4%	4%	5%	4%	8%	2%	2%	3%	5%
Completely undecided	11%	10%	11%	6%	16%	11%	11%	8%	7%	21%	13%	14%	5%	12%	6%	14%	10%	6%	12%	9%
Pretty sure I won't vote	3%	6%	2%	3%	4%	3%	3%	1%	1%	11%	5%	4%	1%	3%	3%	5%	4%	-	1%	7%

Q21. Voting can occur in several ways in the United States. Some people vote by mail or by absentee ballot, some people vote in person but early-on a day in the weeks before the election-and others vote in person on election day. How about you?

	TX Lat	Span Int	Eng Int	ма1е	Female	Forn Born		Dem	GOP	Ind/ Oth	18- 29	30- 49	50+	Mex		HS or <	Some Coll	Co11	3rd Gen	2nd Gen
I plan to vote by mail, using USPS mail delivery	19%	15%	21%	20%	19%	23%	17%	19%	25%	17%	28%	17%	11%	21%	15%	21%	20%	13%	19%	14%
I plan to vote using an official ballot drop box	12%	16%	10%	13%	10%	11%	12%	14%	4%	14%	16%	4%	16%	10%	16%	10%	15%	11%	10%	16%
location I plan to vote in-person during early voting	32%	23%	36%	24%	39%	23%	36%	42%	23%	23%	28%	38%	30%	31%	34%	30%	34%	36%	37%	36%
I plan to vote in-person on election day	32%	38%	29%	38%	26%	37%	30%	26%	44%	32%	23%	37%	36%	33%	29%	32%	27%	40%	32%	26%
TOTAL VOTE BY MAIL TOTAL IN-PERSON I am not going to vote in this election	31% 64% 5%		31% 65% 4%	33% 62% 4%	29% 65% 6%		29% 66% 5%	32% 68% -	29% 67% 4%	31% 55% 14%	44% 51% 5%		27% 67% 6%		32% 64% 4%	31% 62% 7%	35% 60% 4%	76%	28% 68% 3%	30% 62% 7%

Q22. How worried or not [WERE/ARE] you that you might be exposed to coronavirus/COVID-19 by voting in-person during the November election?

	TX Lat	Span Int		Male	Female	Forn Born		Dem	GOP		18- 29	30- 49	50+	Mex		HS or <	Some Coll	Co11	 2nd Gen
Very concerned Somewhat concerned Not too concerned Not at all concerned	34% 36% 18% 13%	14% 13%	32% 36% 19% 13%	19% 13%	37% 34% 16% 12%	36% 34% 14% 16%	33% 36% 18% 12%	41% 37% 13% 9%	21%	20% 36% 25% 20%	34% 43% 15% 7%	39% 28% 19% 14%	28% 39% 18% 16%	17% 13%	20% 12%	35% 38% 13% 14%	30% 37% 17% 16%	37% 31% 27% 5%	30% 44% 17% 10%
TOTAL CONCERNED TOTAL NOT CONCERNED	70% 30%	74% 26%			71% 29%	70% 30%	70% 30%			55% 45%	77% 23%	67% 33%	67% 33%				67% 33%	68% 32%	73% 27%

Q23. In what you have seen so far in the 2020 election, would you say that Joe Biden and the Democrats are currently doing a good job of reaching out to [HISPANICS/LATINOS], that they don't care too much about [HISPANICS/LATINOS], or that they are being hostile towards [HISPANICS/LATINOS]?

	TX Lat	Span Int		ма1е	Female	Forn Born		Dem	GOP	Ind/ Oth	18- 29	30- 49	50+	Mex	Non Mex	HS or <	Some Coll	Co11	3rd Gen	2nd Gen
Doing a good job	66%	73%		66%	66%	74%	64%	85%	32%	53%	60%	70%	67%	68%	61%		59%	70%	66%	60%
Don't care too much	27%	22%	29%	29%	25%	21%	29%	13%	54%	37%	32%	23%	28%	27%	29%	24%	34%	25%	27%	32%
Being hostile	7%	5%	7%	5%	9%	5%	7%	3%	14%	10%	8%	6%	6%	5%	10%	7%	8%	5%	7%	8%





coronavirus and too many

deaths



Q24. And how about Donald Trump and the Republicans? Would you say the Donald Trump and the Republicans are currently doing a good job of reaching out to [HISPANICS/LATINOS], that they don't care too much about [HISPANICS/LATINOS], or that they are being hostile towards [HISPANICS/LATINOS]?

	TX Lat	Span Int	Eng Int	ма1е	Female	Forn Born		Dem	GOP	Ind/ Oth	18- 29	30- 49	50+	Mex	Non Mex	HS or <	Some Coll	Co11	3rd Gen	2nd Gen
Doing a good job	26%	19%	29%		23%	16%	30%	12%	62%	26%	22%	30%	26%	26%	26%	21%		37%	31%	27%
Don't care too much	41%	47%	38%	44%	37%	47%	39%	42%	28%	50%	45%	41%	37%	41%	39%	42%	43%	36%	39%	37%
Being hostile	33%	34%	33%	27%	39%	37%	32%	46%	10%	24%	33%	29%	37%	32%	35%	38%	31%	27%	30%	36%

Q25. Compared to the last presidential election in 2016, do you think voting is more important in 2020, less important, or has the same level of importance as last time?

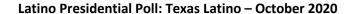
	TX Lat	Span Int		Male	Female	Forn Born		Dem	GOP	Ind/ Oth		30- 49	50+	Mex	Non Mex		Some Coll		3rd Gen	
More important to vote in 2020	78%	74%	79%	81%	74%	70%	81%	84%	82%	60%	77%	74%	83%	80%	73%	73%	77%	90%	83%	77%
Less important to vote in 2020	4%	4%	4%	2%	6%	2%	5%	5%	6%	1%	7%	3%	3%	3%	8%	4%	6%	2%	4%	6%
Same level of importance as	18%	21%	16%	16%	20%	29%	14%	11%	12%	39%	16%	23%	14%	17%	20%	23%	17%	8%	13%	17%

Q26. Generally speaking, how much trust and confidence do you have that absentee or mail-in ballots will fairly counted and generally free of fraud?

	TX Lat	Span Int		Male	Female	Forn Born		Dem		Ind/ Oth		30- 49	50+		Non Mex		Some Coll	Co11		2nd Gen
61.1																				
Very confident	31%	26%	34%	35%	28%	27%	33%	34%	33%	21%	27%	31%	35%	32%	31%	28%	31%	39%	37%	26%
Somewhat confident	35%	31%	36%	36%	33%	36%	34%	41%	26%	29%	39%	33%	33%	33%	40%	34%	35%	36%	31%	40%
Not that confident	21%	30%	18%	16%	26%	25%	19%	18%	18%	31%	24%	20%	19%	22%	19%	24%	20%	16%	18%	21%
Not at all confident	13%	14%	13%	13%	13%	12%	14%	7%	23%	18%	9%	16%	13%	14%	11%	14%	14%	9%	14%	13%
TOTAL CONFIDENT	66%	57%	70%	71%	61%	63%	68%	75%	59%	50%	67%	64%	68%	65%	70%	62%	66%	75%	68%	66%
TOTAL NOT CONFIDENT	34%	43%	30%	29%	39%	37%	32%	25%	41%	50%	33%	36%	32%	35%	30%	38%	34%	25%	32%	34%

Q27. Since the start of the coronavirus pandemic until today, do you think: [ROTATE]

	TX Lat	Span Int		Male	Female	Forn Born		Dem	GOP	Ind/ Oth		30- 49	50+	Mex		HS or <	Some Coll	Co11		2nd Gen
President Trump had a plan to stop the coronavirus, and did everything he could to try and slow and stop coronavirus	28%	16%	32%	31%	24%	19%	30%	8%	65%	39%	23%	33%	26%	27%	28%	23%	32%	30%	31%	29%
President Trump was slow to act and his delays and mismanagement led to increased spread of	72%	84%	68%	69%	76%	81%	70%	92%	35%	61%	77%	67%	74%	73%	72%	77%	68%	70%	69%	71%







Q28. Currently, the US government and private companies are working as quickly as possible to find a vaccine to the coronavirus. Some people say [ROTATE: the vaccine is being rushed and not properly tested which could backfire/while other people say getting any vaccine out as fast as possible can bring the pandemic to an end and save lives.] How about you? Would you say...

	TX Lat	Span Int		Male	Female	Forn Born		Dem	GOP	Ind/ Oth		30- 49	50+	Mex	Non Mex		Some Coll	Co11		2nd Gen
The vaccine is being rushed out and not properly tested which could backfire	69%	71%	68%	64%	74%	63%	71%	74%	60%	66%	73%	68%	67%	69%	68%	73%	66%	66%	66%	79%
Getting any vaccine out as fast as possible can bring the pandemic to an end, the risks are worth it if it could save lives	31%	29%	32%	36%	26%	37%	29%	26%	40%	34%	27%	32%	33%	31%	32%	27%	34%	34%	34%	21%

Q29. In thinking about the issue of reopening your state in relation to the coronavirus pandemic, do you think [STATE] is:

	TX Lat	Span Int		Male	Female	Forn Born		Dem			18- 29	30- 49	50+	Mex	Non Mex		Some Coll		3rd Gen	
Moving too fast and reopening too quickly	54%	46%	57%	48%	60%	49%	56%	66%	32%	46%	57%	46%	60%	56%	50%	56%	51%	55%	57%	54%
Moving at about the right	38%	43%	36%	41%	35%	41%	37%	30%	56%	40%	35%	44%	34%	37%	40%	35%	43%	37%	35%	40%
pace Moving too slow and reopening too slowly	8%	12%	6%	11%	5%	10%	7%	4%	12%	14%	8%	10%	6%	7%	10%	9%	5%	8%	8%	7%

Q30. In thinking about the issue of reopening your state in relation to the coronavirus pandemic, do you think:

	TX Lat	Span Int		ма1е	Female	Forn Born		Dem	GOP	Ind/ Oth		30- 49	50+	Mex	Non Mex		Some Coll	Co11		2nd Gen
We need a statewide mask mandate and then slowly reopen businesses based on the advice of public health experts	84%	83%	85%	80%	88%	85%	84%	93%	69%	77%	87%	83%	84%	85%	83%	82%	84%	87%	85%	83%
We do not need a government mask mandate, businesses need to reopen as soon as possible	16%	17%	15%	20%	12%	15%	16%	7%	31%	23%	13%	17%	16%	15%	17%	18%	16%	13%	15%	17%

Q31. Are you more concerned about the impact of the coronavirus pandemic on:

	TX Lat	Span Int	Eng Int	Male	Female	Forn Born	US Born	Dem	GOP	Ind/ Oth	18- 29	30- 49	50+		Non Mex		Some Coll	Co11	3rd Gen	
You and your family's health	82%	85%	82%	82%	83%	86%	81%	88%	71%	79%	77%	80%	90%	84%	76%	84%	79%	84%	84%	77%
health You and your family's finances	18%	15%	18%	18%	17%	14%	19%	12%	29%	21%	23%	20%	10%	16%	24%	16%	21%	16%	16%	23%





032. Have you or a family member or friend become ill due to the coronavirus?

	TX Lat	Span Int		ма1е	Female	Forn Born		Dem	GOP	Ind/ Oth	18- 29	30- 49	50+	Mex	Non Mex	HS or <	Some Coll	Co11	3rd Gen	2nd Gen
Yes, I have had coronavirus Yes, someone in my household has had	7% 8%	9% 8%	6% 8%	7% 7%	7% 10%	4% 8%	8% 8%	5% 10%	11% 9%	7% 4%		10% 6%	4% 5%	6% 9%	9% 5%	6% 9%	6% 8%	10% 8%	10% 5%	5% 13%
coronavirus Yes, family outside of my household has had coronavirus	26%	18%	29%	23%	29%	17%	30%	29%	22%	26%	25%	28%	26%	26%	26%	24%	28%	28%	31%	29%
Yes, someone else I know	28%	18%	32%	23%	34%	20%	31%	30%	26%	26%	27%	23%	35%	28%	29%	22%	32%	35%	27%	38%
has had coronavirus No, nobody I know has had the virus	44%	53%	41%	48%	40%	56%	40%	43%	44%	46%	45%	46%	42%	45%	41%	48%	42%	38%	43%	35%

Q33. As far as you know, which of the following are true for you or the person you know who has been ill?

	TX Lat	Span Int		Male	Female	Forn Born		Dem	GOP	Ind/ Oth		30- 49	50+	Mex	Non Mex		Some Coll	Co11	3rd Gen	
They tested positive for coronavirus	71%	59%	74%	69%	72%	63%	72%	68%	78%	70%	66%	72%	74%	74%	61%	66%	78%	70%	76%	67%
They had symptoms but were not able to get tested	19%	29%	16%	20%	18%	26%	17%	16%	22%	23%	21%	23%	14%	15%	31%	16%	21%	21%	14%	21%
They were admitted to hospital	32%	26%	34%	32%	33%	21%	35%	36%	31%	25%	22%	36%	37%	32%	32%	25%	38%	37%	36%	35%
They passed away	24%	20%	25%	20%	28%	26%	24%	26%	21%	24%	14%	17%	39%	27%	15%	23%	28%	21%	28%	17%

Q34. For each of the following, please indicate whether any of the circumstances apply to you or someone in your household because of the coronavirus pandemic the past few months: Continues to go to work outside of the house


	TX Lat	Span Int		Male	Female	Forn Born	Dem	GOP	Ind/ Oth	30- 49	50+	Non Mex	Some Coll	3rd Gen	
Yes No	47% 53%	47% 53%	47% 53%		51% 49%	45% 55%				55% 45%				48% 52%	

Q35. For each of the following, please indicate whether any of the circumstances apply to you or someone in your household because of the coronavirus pandemic the past few months: Lost their job

		Span Int		Male	Female	Forn Born		Dem	GOP		18- 29		50+		Non Mex		Some Coll	Co11	3rd Gen	
Yes	27%	30%	26%	27%	27%	24%														26%
No	73%	70%	74%	73%	73%	76%	72%	76%	71%	69%	74%	66%	80%	77%	62%	72%	75%	71%	71%	74%

Q36. For each of the following, please indicate whether any of the circumstances apply to you or someone in your household because of the coronavirus pandemic the past few months: Had work hours cut, or pay cut, but kept their job

	TX Lat	Span Int		ма1е	Female	Forn Born		Dem	GOP	Ind/ Oth		30- 49	50+	Mex		HS or <	Some Coll	Coll	3rd Gen	
Yes	35%	37%	35%	26%	44%	35%		37%	39%	29%	49%	35%	23%	34%	39%		39%	44%	34%	39%
No	65%	63%	65%	74%	56%	65%	64%	63%	61%	71%	51%	65%	77%	66%	61%	71%	61%	56%	66%	61%







Q37. For each of the following, please indicate whether any of the circumstances apply to you or someone in your household because of the coronavirus pandemic the past few months: The business I own has been shut down or seen a drop in revenue

	TX Lat	Span Int	Eng Int	ма1е	Female	Forn Born		Dem	GOP	Ind/ Oth	18- 29	30- 49	50+	Mex		HS or <	Some Coll	Coll	3rd Gen	2nd Gen
Yes	20%	25%	18%	20%	20%	16%	19%	18%	22%	21%	25%	24%	12%	12%	41%	17%	13%	35%	18%	21%
No	80%	75%	82%	80%	80%	84%	81%	82%	78%	79%	75%	76%	88%	88%	59%	83%	87%	65%	82%	79%

Q38. For each of the following, please indicate whether any of the circumstances apply to you or someone in your household because of the coronavirus pandemic the past few months: Is currently unemployed and looking for work

	TX Lat	Span Int		Male	Female	Forn Born		Dem	GOP	Ind/ Oth		30- 49	50+	Mex		HS or <	Some Coll	Co11	2nd Gen
Yes No	19% 81%	11% 89%	23% 77%	12% 88%	27% 73%	16% 84%	20% 80%	17% 83%	25% 75%	18% 82%	26% 74%		12% 88%	16% 84%	31% 69%		29% 71%	14% 86%	19% 81%

Q39. For each of the following, please indicate whether any of the circumstances apply to you or someone in your household because of the coronavirus pandemic the past few months: Lost your employer-provided health insurance or other benefits

	TX Lat	Span Int	Eng Int	Male	Female	Forn Born		Dem	GOP	Ind/ Oth		30- 49	50+	Mex	Non Mex		Some Coll	Co11		2nd Gen
Yes	16%	16%	16%	15%	18%	13%	18%	19%	15%	12%	19%	23%						25%	18%	17%
No	84%	84%	84%	85%	82%	87%	82%	81%	85%	88%	81%	77%	93%	88%	73%	85%	88%	75%	82%	83%

Q40. For each of the following, please indicate whether any of the circumstances apply to you or someone in your household because of the coronavirus pandemic the past few months: Lost access to childcare

	TX	Span				Forn				Ind/		30-			Non		Some			2nd
	Lat	Int	Int	Male	Female	Born	Born	Dem	GOP	Oth	29	49	50+	Mex	Mex	or <	Coll	Coll	Gen	Gen
Yes	13%	15%	12%	11%	15%	16%	12%	14%	17%	4%	15%	13%	11%	13%	14%	13%	7%	18%	11%	13%
No	87%	85%	88%	89%	85%	84%	88%	86%	83%	96%	85%	87%	89%	87%	86%	87%	93%	82%	89%	87%

Q41. For each of the following, please indicate whether any of the circumstances apply to you or someone in your household because of the coronavirus pandemic the past few months: Is unable to attend school remotely because of no internet access

	TX Lat	Span Int	Eng Int	Male	Female	Forn Born	US Born	Dem	GOP	Ind/ Oth	18- 29	30- 49	50+	Mex		HS or <	Some Coll	Co11		2nd Gen	
Yes	17%	10%	19%	15%	19%	10%	19%	21%		9%	28%				29%	16%				17%	
No	83%	90%	81%	85%	81%	90%	81%	79%	83%	91%	72%	81%	93%	88%	71%	84%	82%	84%	80%	83%	

Q42. For each of the following, please indicate whether any of the circumstances apply to you or someone in your household because of the coronavirus pandemic the past few months: Is unable to attend school because they do not have a home computer or laptop

	TX Lat	Span Int		ма1е	Female	Forn Born		Dem	GOP	Ind/ Oth		30- 49	50+	Mex	Non Mex		Some Coll	Co11		2nd Gen
Yes No	13% 87%	11% 89%	14% 86%		15% 85%		12% 88%			12% 88%	20% 80%			11% 89%		10% 90%		14% 86%	17% 83%	4% 96%







Q43. For each of the following, please indicate whether any of the circumstances apply to you or someone in your household because of the coronavirus pandemic the past few months: Had trouble looking after, or providing care for a parent, grandparent or older family member

	TX	Span	Eng			Forn	US			Ind/	18-	30-			Non	HS	Some		3rd	2nd
	Lat	Int	Int	Male	Female	Born	Born	Dem	GOP	Oth	29	49	50+	Mex	Mex	or <	Coll	Coll	Gen	Gen
Yes	18%	16%	19%	14%	23%	15%	20%	23%	15%	11%	34%	21%	5%	14%	30%	17%	21%	17%	18%	22%
No	82%	84%	81%	86%	77%	85%	80%	77%	85%	89%	66%	79%	95%	86%	70%	83%	79%	83%	82%	78%

Q44. For each of the following, please indicate whether any of the circumstances apply to you or someone in your household because of the coronavirus pandemic the past few months: Had trouble paying the monthly rent or mortgage payment

	TX Lat	Span Int	Eng Int	ма1е	Female	Forn Born		Dem	GOP	Ind/ Oth	18- 29	30- 49	50+	Mex	Non Mex	HS or <	Some Coll	Co11	3rd Gen	2nd Gen	
Yes	30%	24%	32%	24%	35%	23%		31%	40%	18%	41%		19%	29%	34%	23%		30%	35%	26%	
No	70%	76%	68%	76%	65%	77%	68%	69%	60%	82%	59%	71%	81%	71%	66%	77%	59%	70%	65%	74%	

Q45. For each of the following, please indicate whether any of the circumstances apply to you or someone in your household because of the coronavirus pandemic the past few months: Had trouble applying for the new small business/self-employed federal loan program

	TX Lat	Span Int		Male	Female	Forn Born		Dem	GOP	Ind/ Oth		30- 49	50+	Mex	Non Mex		Some Coll	Co11	3rd Gen	2nd Gen
Yes	17%	17%				11%	18%				36%									24%
No	83%	83%	83%	87%	79%	89%	82%	81%	84%	88%	64%	91%	88%	87%	72%	85%	83%	79%	85%	76%

Q46. For each of the following, please indicate whether any of the circumstances apply to you or someone in your household because of the coronavirus pandemic the past few months: Suspend college attendance to help support family

	TX	Span	Eng			Forn	US			Ind/	18-	30-			Non	HS	Some		3rd	2nd
	Lat	Int	Int	Male	Female	Born	Born	Dem	GOP	Oth	29	49	50+	Mex	Mex	or <	Coll	Coll	Gen	Gen
Yes	14%	5%	18%	14%	15%	7%	18%	9%	28%	15%	20%	16%	8%	13%	20%	7%	18%	24%	17%	19%
No	86%	95%	82%	86%	85%	93%	82%	91%	72%	85%	80%	84%	92%	87%	80%	93%	82%	76%	83%	81%

Q47. For each of the following, please indicate whether any of the circumstances apply to you or someone in your household because of the coronavirus pandemic the past few months: Suspend college attendance to help take care of younger siblings while parents are at work

	TX Lat	Span Int		Male	Female	Forn Born		Dem	GOP	Ind/ Oth	18- 29	30- 49	50+	Mex		HS or <	Some Coll		3rd Gen	2nd Gen
Yes	14%	11%	15%	14%	14%	12%	15%	18%	4%	12%	26%	16%	4%	10%	24%	13%	12%	19%	14%	16%
No	86%	89%	85%	86%	86%	88%	85%	82%	96%	88%	74%	84%	96%	90%	76%	87%	88%	81%	86%	84%

Q48. For each of the following, please indicate whether any of the circumstances apply to you or someone in your household because of the coronavirus pandemic the past few months: Suspend college attendance to help care for a family member who is ill or needs extra assistance for now

		Span Int	ма1е	Female	Forn Born	Dem	Ind/ Oth		50+	Non Mex	Some Coll	3rd Gen	
Yes No	14% 86%		15% 85%								14% 86%		







Q49. For each of the following, please indicate whether any of the circumstances apply to you or someone in your household because of the coronavirus pandemic the past few months: Had trouble applying for unemployment benefits

	TX Lat	Span Int	Eng Int	ма1е	Female	Forn Born		Dem	GOP	Ind/ Oth	18- 29	30- 49	50+	Mex		HS or <	Some Coll			2nd Gen
Yes	20%	17%	22%	17%	24%	13%	22%	22%	24%	13%	28%	23%	12%	16%	34%	17%	25%	20%		22%
No	80%	83%	78%	83%	76%	87%	78%	78%	76%	87%	72%	77%	88%	84%	66%	83%	75%	80%	78%	78%

Q50. For each of the following, please indicate whether any of the circumstances apply to you or someone in your household because of the coronavirus pandemic the past few months: Had trouble applying for Medicare, Medicaid, Obamacare or other health insurance program

	TX Lat	Span Int		Male	Female	Forn Born		Dem	GOP	Ind/ Oth	18- 29	30- 49	50+	Mex	Non Mex	HS or <	Some Coll	Coll	3rd Gen	2nd Gen
Yes	15%	9%	17%	11%	19%	6%	17%	13%	23%	11%	24%	13%	8%	11%	26%	11%	14%	22%	16%	18%
No	85%	91%	83%	89%	81%	94%	83%	87%	77%	89%	76%	87%	92%	89%	74%	89%	86%	78%	84%	82%

Q51. Does your employer provide you with protective equipment, such as gloves, masks, and/or sanitizer?

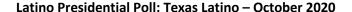
	TX Lat	Span Int		ма1е	Female	Forn Born		Dem	GOP	Ind/ Oth		30- 49	50+	Mex	Non Mex		Some Coll	3rd Gen	2nd Gen
Yes No	79% 21%	83% 17%	77% 23%	85% 15%	73% 27%	76% 24%	79% 21%	78% 22%	80% 20%	81% 19%	79% 21%			78% 22%	81% 19%	81% 19%	76% 24%	79% 21%	80% 20%

Q52. To the best of your knowledge, why did you or someone in your household have trouble applying for unemployment benefits?

	TX Lat	Span Int		Male	Female	Forn Born		Dem	GOP	Ind/ Oth		30- 49	50+	Mex		HS or <	Some Coll	Co11		2nd Gen
Not sure if I qualify Don't know how to apply or need assistance applying	22% 11%	34% 7%	18% 12%	27% 9%	17% 13%	32% 9%	16% 12%	14% 12%		11% 6%	12% 23%	26% 6%	32%	22% 11%	22% 11%	26% 11%	19% 11%	19% 11%	15% 9%	
Website was confusing or did not work	25%	4%	30%	27%	23%	11%	26%	26%	20%	28%	19%	28%	28%	21%	29%	18%	25%	34%	23%	32%
Applied, but never heard back	15%	18%	14%	10%	19%	-	20%	22%	5%	7%	20%	15%	7%	14%	18%	11%	25%	6%	19%	21%
Applied, but was denied Other	19% 9%	24% 13%	18% 7%	21% 6%	18% 11%	32% 17%	18% 7%	17% 8%	17% 4%	30% 19%	24% 2%	21% 5%	7% 26%	20% 13%	18% 2%	28% 5%	9% 11%	20% 10%	24% 10%	7% 3%

Q53. To the best of your knowledge, why did you or someone in your household have trouble applying for Medicare, Medicaid, Obamacare or other health insurance program?

	TX Lat	Span Int		маје	Female	Forn Born		Dem	GOP	Ind/ Oth		30- 49	50+	Mex	Non Mex	HS or <	Some Coll	Coll	3rd Gen	2nd Gen
Not sure if I qualify Don't know how to apply or need assistance applying	19% 19%		16% 18%	30% 23%	12% 16%	15% 32%	16% 18%	15% 18%	31% 20%	5% 18%	10% 33%	21% 10%	36%	9% 19%	31% 19%	13% 24%	25% 18%	18% 15%	25% 11%	2% 29%
Website was confusing or did not work	26%	18%	28%	19%	31%	28%	28%	33%	17%	28%	25%	27%	29%	28%	25%	29%	23%	27%	27%	29%
Applied, but never heard back	17%	11%	18%	9%	21%	-	19%	17%	19%	12%	26%	14%	-	22%	11%	14%	23%	14%	14%	25%
Applied, but was denied Other	9% 10%	- 18%	11% 9%	4% 15%	12% 7%	25%	11% 9%	13% 4%	13%	18% 20%	6% -	19% 9%	- 35%	12% 11%	6% 8%	11% 9%	4% 7%	12% 14%	12% 11%	9% 5%







Q54. Please indicate whether you or someone in your household has received this service since the coronavirus outbreak: An economic impact payment (aka stimulus check)

	TX Lat	Span Int		Male	Female	Forn Born		Dem	GOP	Ind/ Oth		30- 49	50+	Mex			Some Coll	Co11		2nd Gen
	700/	720/	700/	C 40/	7.00		720/	700/				740/		710/		730/		720/	7.00/	
Yes	70%	72%	70%		76%	64%	73%	78%					68%					,-		67%
No	30%	28%	30%	36%	24%	36%	27%	22%	41%	37%	32%	26%	32%	29%	32%	27%	37%	27%	24%	33%

Q55. Please indicate whether you or someone in your household has received this service since the coronavirus outbreak: Unemployment benefits

	TX Lat	Span Int		Male	Female	Forn Born	Dem	GOP	Ind/ Oth	30- 49	50+		Non Mex	Some Coll	3rd Gen	
Yes No	24% 76%	33% 67%	21% 79%		28% 72%		23% 77%					22% 78%			23% 77%	

Q56. Please indicate whether you or someone in your household has received this service since the coronavirus outbreak: Supplemental pandemic unemployment benefits

	TX Lat	Span Int		ма1е	Female	Forn Born		Dem	GOP	Ind/ Oth		30- 49	50+	Mex	Non Mex		Some Coll		3rd Gen	2nd Gen
Yes	25%	21%	27%			18%				14%										21%
No	75%	79%	73%	77%	73%	82%	72%	70%	73%	86%	78%	64%	83%	79%	65%	83%	69%	65%	68%	79%

Q57. Please indicate whether you or someone in your household has received this service since the coronavirus outbreak: SNAP or WIC (aka food stamps)

	TX Lat	Span Int		Male	Female	Forn Born		Dem	GOP	Ind/ Oth		30- 49	50+	Mex		HS or <	Some Coll	Co11	3rd Gen	2nd Gen
Yes	23%	29%	21%	17%	30%	22%	23%	24%	21%	22%	29%	29%	12%	21%	30%	23%	24%	21%	23%	23%
No	77%	71%	79%	83%	70%	78%	77%	76%	79%	78%	71%	71%	88%	79%	70%	77%	76%	79%	77%	77%

Q58. Please indicate whether you or someone in your household has received this service since the coronavirus outbreak: Disaster-related food assistance (aka P-EBT or D-SNAP)

	TX Lat	Span Int	Eng Int	Male	Female	Forn Born		Dem	GOP	Ind/ Oth		30- 49	50+	Mex		HS or <	Some Coll	Co11		2nd Gen
Yes	28%	24%	30%		33%	19%	32%		24%		39%	33%		23%		32%				39%
No	72%	76%	70%	77%	67%	81%	68%	71%	76%	69%	61%	67%	85%	77%	57%	68%	73%	77%	73%	61%

Q59. Please indicate whether you or someone in your household has received this service since the coronavirus outbreak: Cash assistance (aka TANF)

	TX Lat	Span Int		Male	Female	Forn Born		Dem	GOP	Ind/ Oth		30- 49	50+		Non Mex		Some Coll	Co11	3rd Gen	
Yes	12%		8%	14%								12%		10%				12%		14% 86%
No	88%	78%	92%	86%	90%	84%	89%	84%	91%	95%	81%	88%	94%	90%	81%	84%	94%	88%	91%	







060. To the best of your knowledge, why didn't you or someone in your household receive a stimulus check?

	TX Lat	Span Int		Male	Female	Forn Born		Dem	GOP	Ind/ Oth	18- 29	30- 49	50+	Mex	Non Mex		Some Coll	Co11		2nd Gen
Did not file taxes last	20%	22%	19%	16%	26%	27%	15%	18%	28%	16%	15%	29%	17%	17%	26%	30%	5%	22%	14%	17%
year Did not update my information with the IRS (address, bank account,	13%	5%	16%	13%	12%	4%	18%	11%	18%	10%	25%	10%	5%	12%	15%	6%	15%	23%	18%	18%
etc.) Our income was too high Was not eligible for other reason	18% 49%	11% 62%	21% 44%	24% 47%	11% 51%	15% 54%	21% 45%	4% 66%	24% 29%	34% 40%	23% 37%	61%	30% 49%	21% 50%	13% 46%	14% 50%	23% 57%	21% 33%	28% 39%	

Q61. While working, do you ever feel at risk of being exposed to coronavirus, or is your work environment very safe and secure and does not pose a risk of getting the virus?

	TX Lat	Span Int	Eng Int	Male	Female	Forn Born	US Born	Dem	GOP	Ind/ Oth	18- 29	30- 49	50+	Mex	Non Mex	HS or <	Some Coll	Co11	3rd Gen	2nd Gen
Yes, I sometimes feel at	68%	61%	71%	71%	68%	68%	68%	70%	56%	81%	70%	72%	62%	71%	61%	64%	70%	74%	72%	61%
rısk No, my work is very safe	32%	39%	29%	29%	32%	32%	32%	30%	44%	19%	30%	28%	38%	29%	39%	36%	30%	26%	28%	39%

Q62. Does the fact that President Trump contracted the coronavirus, was hospitalized for treatment and then released back to the White House give you more confidence or less confidence that he is serious about addressing the coronavirus pandemic and bringing it to an end?

	TX Lat	Span Int		ма1е	Female	Forn Born		Dem	GOP	Ind/ Oth	18- 29	30- 49	50+	Mex		HS or <	Some Coll	Coll		2nd Gen
Much more confident in	19%	14%	21%	23%	16%	14%	21%	4%	51%	26%	13%	24%	19%	19%	21%	17%	18%	26%	23%	17%
Trump		,,		23/0	_0,0	,,	,	.,,	3 = 7 0	20/0	_5/0	,,			,		20/0	20,0	23,0	,,
Somewhat more confident in	14%	13%	14%	17%	11%	7%	16%	6%	25%	22%	15%	15%	12%	12%	20%	7%	21%	17%	18%	14%
Trump																				
Somewhat less confident in	15%	16%	15%	14%	17%	16%	15%	19%	9%	12%	18%	16%	13%	16%	15%	15%	14%	17%	11%	21%
Trump	F10/	F C0/	F 00/	4 70/	F.C0/	C 20/	4.00/	710/	1 [0/	400/	E 40/	4 50/	F.C0/	F 40/	4 50/	C 00/	470/	410/	4.00/	4 70/
Much less confident in	51%	56%	50%	47%	56%	62%	48%	71%	15%	40%	54%	45%	56%	54%	45%	60%	47%	41%	48%	47%
Trump TOTAL MORE CONFIDENT TRUMP	33%	27%	35%	39%	27%	22%	37%	10%	76%	48%	29%	39%	31%	31%	41%	25%	39%	42%	41%	31%
TOTAL MORE CONFIDENT TRUMP	67%			61%	73%				24%	52%					59%	75%	61%		59%	

Q63. Please indicate if you think Donald Trump or Joe Biden would do a better job handling: Keeping the country safe from the coronavirus

	TX Lat	Span Int		маје	Female	Forn Born		Dem	GOP		18- 29	30- 49	50+	Mex		HS or <	Some Coll	Co11	3rd Gen	2nd Gen
Donald Trump would be better	21%	12%	24%	24%	19%	15%	23%	3%	58%	22%	14%	25%	24%	22%	19%	18%	26%	21%	25%	19%
Joe Biden would be better Neither would do a good job No difference / same	59% 9% 10%	63% 10% 15%	58% 9% 9%	59% 8% 9%	59% 10% 12%	61% 8% 16%	58% 10% 9%	86% 6% 5%	25% 10% 7%	36% 15% 26%	64% 12% 10%	48% 12% 15%	66% 4% 6%	59% 8% 11%	59% 13% 9%	64% 7% 11%	55% 8% 11%	57% 14% 8%	61% 6% 7%	53% 16% 12%







064.	Please indicate if	f vou think	Donald Trump or	Joe Biden would	d do a hattar	iob handling:	Getting the economy	back up and running
004.	Prease murcate n	i vou think	. Donata trumb or	JOE BIGEN WOULD	ido a berrer	TOO NANGTING:	Gerrina the economy	DACK UD AND FUNDING

	TX Lat	Span Int		маје	Female	Forn Born		Dem	GOP		18- 29	30- 49	50+	Mex	Non Mex	HS or <	Some Coll	Co11	3rd Gen	2nd Gen
Donald Trump would be	32%	27%	34%	38%	26%	25%	34%	12%	84%	41%	24%	38%	33%	30%	39%	22%	32%	52%	40%	25%
better Joe Biden would be better Neither would do a good job No difference / same	54% 7% 6%	54% 9% 10%	54% 7% 5%	50% 5% 7%	59% 9% 6%	55% 11% 9%	55% 6% 6%	77% 7% 4%	9% 5% 3%	36% 10% 13%	54% 15% 7%	51% 5% 6%	58% 3% 7%	59% 5% 6%	41% 12% 8%	60% 8% 10%	54% 11% 3%	43% - 5%	53% 3% 4%	57% 10% 8%

Q65. Please indicate if you think Donald Trump or Joe Biden would do a better job handling: Making health care more affordable

	TX Lat	Span Int		Male	Female	Forn Born		Dem	GOP		18- 29	30- 49	50+	Mex		HS or <	Some Coll	Co11		2nd Gen
Donald Trump would be better	26%	14%	30%	26%	25%	15%	29%	5%	65%	29%	19%	31%	26%	26%	23%	19%	32%	29%	32%	23%
Joe Biden would be better Neither would do a good job No difference / same	58% 7% 10%	66% 10% 10%	55% 6% 10%	6%	59% 8% 8%	69% 6% 11%	54% 8% 9%	83% 5% 6%	23% 6% 6%	37% 13% 22%	59% 11% 12%	51% 4% 14%	63% 7% 4%	59% 6% 9%	54% 10% 13%	64% 6% 11%	53% 7% 8%	52% 9% 10%	52% 8% 8%	59% 8% 10%

Q66. Please indicate if you think Donald Trump or Joe Biden would do a better job handling: Bring our country together and ending division and fighting

	TX Lat	Span Int		Male	Female	Forn Born		Dem	GOP		18- 29	30- 49	50+	Mex	Non Mex	HS or <	Some Coll	Co11		2nd Gen
Donald Trump would be better	21%	14%	24%	23%	19%	15%	23%	4%	71%	23%	13%	24%	24%	18%	30%	15%	23%	31%	25%	19%
Joe Biden would be better Neither would do a good job No difference / same	64% 10% 5%	72% 8% 7%	61% 11% 4%	61% 10% 6%	68% 10% 4%	74% 6% 6%	62% 11% 5%	87% 7% 2%		46% 18% 14%	65% 15% 6%	66% 8% 2%	62% 7% 6%	68% 10% 4%	10%			59% 10% -	62% 7% 5%	62% 16% 3%

Q67. Please indicate if you think Donald Trump or Joe Biden would do a better job handling: Addressing racial injustice and treating everyone equally

	TX Lat	Span Int		Male	Female	Forn Born		Dem	GOP	Ind/ Oth	18- 29	30- 49	50+	Mex		HS or <	Some Coll	Co11		2nd Gen
Donald Trump would be better	22%	12%	26%	22%	23%	15%	24%	5%	58%	22%	18%	23%	25%	23%	19%	17%	27%	25%	25%	23%
Joe Biden would be better Neither would do a good job No difference / same	65% 6% 7%	77% 2% 10%	60% 7% 7%	65% 6% 7%	65% 5% 8%	73% 2% 10%	62% 7% 7%	92% 2% 1%	27% 9% 7%	43% 12% 22%	69% 5% 9%	63% 7% 7%	63% 5% 6%	64% 4% 9%	66% 11% 3%	70% 5% 8%	56% 9% 8%	66% 3% 5%	61% 8% 7%	63% 7% 7%

Q68. Please indicate if you think Donald Trump or Joe Biden would do a better job handling: Maintaining law and order

	TX Lat	Span Int		Male	Female	Forn Born		Dem	GOP	Ind/ Oth	18- 29	30- 49	50+	Mex		HS or <	Some Coll	Co11		2nd Gen
Donald Trump would be	27%	18%	30%	30%	22%	16%	30%	6%	84%	33%	20%	30%	28%	23%	36%	15%	29%	45%	35%	22%
better	,,	20,0	3 0,10	3 0,0	,	_0/0	3070	• • • • • • • • • • • • • • • • • • • •	0 .,0	33,0	20,0	3070	20/0	23/0	3 0,0	_5/0	23,0	. 5,0	3370	
Joe Biden would be better	57%	62%	55%	51%	63%	66%	55%	78%	10%	41%	57%	53%	61%	62%	42%	63%	57%	44%	53%	57%
Neither would do a good job	8%	9%	8%	8%	9%	6%	8%	8%	5%	11%	15%	7%	4%	7%	10%	11%	8%	4%	5%	13%
No difference / same	8%	11%	7%	10%	6%	12%	7%	8%	_	15%	9%	10%	7%	7%	12%	11%	6%	7%	7%	8%







Q70. How concerned are you, personally, that: You, or a close family member or friend, will become seriously ill from coronavirus

	TX Lat	Span Int	Eng Int	ма1е	Female	Forn Born		Dem	GOP	Ind/ Oth	18- 29	30- 49	50+	Mex	Non Mex	HS or <	Some Coll	Co11	3rd Gen	2nd Gen
Very concerned Somewhat concerned Not too concerned	50% 31% 13%	61% 28% 8%	45% 32% 15%		55% 29% 11%		44% 34% 15%	58% 31% 9%	36% 33% 16%	41% 31% 20%	50% 29% 14%	52% 30% 12%	47% 33% 13%	50% 31% 13%	31%	57% 29% 8%	44% 26% 21%	42% 42% 12%	46% 28% 19%	40% 44% 9%
NOT at all concerned TOTAL CONCERNED TOTAL NOT CONCERNED	6% 81% 19%	3% 89% 11%	7% 78%	7%	6% 84% 16%	5% 88% 12%	7% 78% 22%	2% 89% 11%	15%		7% 79% 21%	5%	7% 80% 20%	6% 81% 19%	8%	6%	9% 70% 30%	4% 84%	7%	7%

Q71. How concerned are you, personally, that: You will not be able to keep up with basic expenses like rent/mortgage, utilities, or food due to layoffs or pay cuts related to the coronavirus outbreak

	TX Lat	Span Int		ма1е	Female	Forn Born		Dem	GOP	Ind/ Oth	18- 29	30- 49	50+	Mex	Non Mex	HS or <	Some Coll	Co11	3rd Gen	2nd Gen
Very concerned Somewhat concerned Not too concerned Not at all concerned TOTAL CONCERNED TOTAL NOT CONCERNED	37% 30% 18% 15% 67% 33%	46% 30% 15% 9% 76% 24%	33% 30% 19% 17% 63% 37%	31% 27% 20% 22% 59% 41%	42% 33% 16% 9% 75% 25%	46% 32% 9% 14% 77% 23%	33% 29% 22% 16% 62% 3 8%	39% 35% 14% 11% 75% 25%		34% 21% 23% 22% 55% 45%	39% 36% 16% 9% 75% 25%	34% 41% 10% 15% 75% 25%	38% 14% 27% 20% 52% 48%	38% 29% 18% 15% 67% 33%	15% 66%				23%	39% 23% 10% 67%

Q72. How concerned are you, personally, that: You will lose your savings, retirement, 401k, or other investments because of economic downturns due to the coronavirus

	TX Lat	Span Int	Eng Int	Male	Female	Forn Born		Dem	GOP	Ind/ Oth	18- 29	30- 49	50+	Mex	Non Mex	HS or <	Some Coll	Co11	3rd Gen	2nd Gen
Very concerned	36%	53%	30%	29%	43%	50%	32%	40%	29%	32%	34%	37%	36%	38%	30%	43%	28%	34%	31%	32%
Somewhat concerned	30%	26%	31%	28%	32%	25%	30%	31%	36%	22%	35%	33%	22%	28%	35%	28%	30%	32%	26%	38%
Not too concerned	18%	16%	18%	24%	11%	12%	20%	15%	18%	23%	16%	17%	20%	17%	20%	15%	18%	23%	21%	16%
Not at all concerned	17%	6%	20%	18%	15%	13%	18%	14%	17%	23%	15%	13%	22%	17%	15%	14%	24%	12%	21%	14%
TOTAL CONCERNED	66%	78%	61%	57%	75%	75%	62%	71%	65%	54%	69%	70%	59%	66%	65%	71%	58%	65%	58%	70%
TOTAL NOT CONCERNED	34%	22%	39%	43%	25%	25%	38%	29%	35%	46%	31%	30%	41%				42%	35%	42%	30%

Q73. How concerned are you, personally, that: Your children are spending too much time away from school, or not learning enough from online schooling and will fall behind

	TX Lat	Span Int	Eng Int	ма1е	Female	Forn Born		Dem	GOP	Ind/ Oth	18- 29	30- 49	50+	Mex	Non Mex	HS or <	Some Coll	Co11	3rd Gen	2nd Gen
Very concerned	45%	46%	44%	42%	47%	54%	42%	46%	43%	42%	54%	40%	46%	48%	37%	57%	36%	36%	40%	46%
Somewhat concerned	28%	35%	25%	30%	26%	24%	29%	34%	24%	17%	25%	33%	19%	25%	35%	21%	17%	46%	34%	20%
Not too concerned	16%	12%	19%	17%	16%	13%	18%	12%	18%	29%	7%	19%	21%	15%	20%	13%	27%	12%	16%	21%
Not at all concerned	11%	8%	12%	10%	11%	9%	11%	9%	14%	11%	14%	8%	15%	12%	7%	9%	20%	5%	10%	14%
TOTAL CONCERNED	73%	80%	69%	73%	73%	78%	71%	80%	67%	59%	80%	73%	64%	73%	72%	78%	53%	82%	74%	65%
TOTAL NOT CONCERNED	27%	20%	31%	27%	27%	22%	29%	20%	33%	41%	20%	27%	36%	27%	28%	22%	47%	18%	26%	35%





	TX Lat	Span Int	Eng Int	Male	Female	Forn Born		Dem	GOP	Ind/ Oth	18- 29	30- 49	50+	Mex	Non Mex	HS or <	Some Coll	Co11	3rd Gen	2nd Gen
Very concerned Somewhat concerned Not too concerned Not at all concerned TOTAL CONCERNED	55% 34% 7% 4% 90%	63% 28% 8% 2% 90%	6% 4%	9% 4%	61% 30% 5% 3% 91%	60% 31% 6% 3% 92%	7% 4%	3% 2%		_	61% 29% 2% 8% 90%	10%	60% 28% 3% 9% 88%	57% 31% 7% 5% 88%	50% 42% 8% - 92%	59% 31% 6% 5% 90%	58% 31% 7% 4% 89%	48% 41% 9% 2% 89%	57% 29% 9% 5% 86%	50% 43% 4% 2% 94%
TOTAL NOT CONCERNED	10%	10%	11%	13%	9%	8%	11%	5%			10%	10%	12%	12%		10%	11%	11%		6

Q75. How concerned are you, personally, that: Teachers and school staff might be exposed to coronavirus if schools re-open

	TX Lat	Span Int		ма1е	Female	Forn Born		Dem	GOP		18- 29	30- 49	50+	Mex	HS or <	Some Coll	Coll		2nd Gen
Very concerned Somewhat concerned Not too concerned Not at all concerned TOTAL CONCERNED TOTAL NOT CONCERNED	51% 36% 9% 3% 87% 13%	58% 29% 8% 6% 87% 13%	48% 40% 10% 2% 88% 12%	48% 38% 11% 3% 86% 14%	55% 34% 8% 3% 89% 11%	53% 34% 6% 7% 87% 13%	51% 36% 11% 2% 87% 13%	1% 91%	9% 9%	49% 35% 16% - 84% 16%	60% 30% 8% 3% 90% 10%	48% 39% 12% 1% 87% 13%	51% 34% 6% 9% 85% 15%	50% 37% 9% 4% 87% 13%	63% 27% 7% 3% 89% 11%	14% 2% 84%	41% 46% 8% 4% 88% 12%	3% 89%	45% 38% 17% - 83% 17%

Q76. Generally speaking, how much of a problem do you think racism against Latinos and immigrants is today?

	TX Lat	Span Int		ма1е	Female	Forn Born		Dem	GOP	Ind/ Oth	18- 29	30- 49	50+	Mex	Non Mex	HS or <	Some Coll	Coll	3rd Gen	2nd Gen
Major problem Somewhat of a problem Not too much of a problem Not a problem at all TOTAL PROBLEM TOTAL NOT PROBLEM	51% 33% 12% 4% 84% 16%	68% 24% 6% 2% 92% 8%	45% 36% 14% 5% 81% 19%	45% 37% 14% 4% 82% 18%	57% 29% 10% 4% 86% 14%	70% 20% 7% 3% 90% 10%	45% 37% 13% 5% 82% 18%	33% 4% *%	27% 10% 63%	38% 16% 8% 76%		53% 33% 10% 4% 86% 14%	45% 30% 19% 5% 76% 24%	13% 4% 82%	7% 4% 89%	9% 4% 87%			44% 37% 14% 6% 80% 20%	4% 84%

Q77. Generally speaking, how serious a problem is race relations for American society?

	TX Lat	Span Int		Male	Female	Forn Born		Dem	GOP	Ind/ Oth		30- 49	50+	Mex	Non Mex		Some Coll	Coll		2nd Gen
Major problem Somewhat of a problem Not too much of a problem Not a problem at all TOTAL PROBLEM TOTAL NOT PROBLEM	58% 30% 8% 4% 88% 12%	25% 5% 4% 91%	9% 4% 86%	8% 5% 86%	60% 29% 8% 3% 89% 11%		32% 9% 5% 86%	28% 4% 1% 95%	33% 18% 8% 74%	83%	59% 30% 9% 3% 88% 12%	4% 90%	58% 27% 10% 5% 85% 15%		29% 10% 3% 87%	29% 6% 4% 91%		30% 6% 3% 91%	8% 5% 87%	54% 30% 12% 4% 85% 15%

Q78. Generally speaking, how serious a problem is economic inequality for American society?

	TX Lat	Span Int		ма1е	Female	Forn Born		Dem	GOP	Ind/ Oth		30- 49	50+	Mex		HS or <	Some Coll	Coll		2nd Gen
Major problem Somewhat of a problem Not too much of a problem Not a problem at all TOTAL PROBLEM	54% 34% 9% 4% 87%	32% 5% 3% 92%	34% 10% 5% 85%	36% 9% 5% 85%			10% 5% 86%	63% 32% 4% 1% 96%	42% 19% 9% 72%	12% 9% 80%	30% 8% 2% 90%		6% 85%	9% 4% 87%	35% 9% 5% 87%				6% 85%	32% 12% 2% 86%
TOTAL NOT PROBLEM	13%				11%	9%		4%									16%	9%		





Q79. Which of the following statements do you agree with more?

	TX Lat	Span Int		маје	Female	Forn Born		Dem	GOP	Ind/ Oth		30- 49	50+	Mex	Non Mex	HS or <	Some Coll	Co11	3rd Gen	2nd Gen
We need to pass an additional coronavirus economic aid package, and Democrats and Republicans are equally responsible for the failure to get it done	50%	60%	46%	48%	52%	60%	46%	51%	42%	56%	53%	55%	43%	49%	52%	52%	46%	52%	49%	41%
We need to pass an additional coronavirus economic aid package, and Republicans are more responsible for the failure to get it done	30%	25%	31%	32%	27%	26%	31%	37%	20%	21%	28%	25%	35%	31%	26%	29%	32%	27%	32%	30%
We need to pass an additional coronavirus economic aid package, and Democrats are more responsible for the failure to get it done	15%	9%	17%	15%	15%	9%	17%	10%	31%	13%	13%	13%	19%	14%	18%	12%	20%	15%	15%	21%
We do not need an additional coronavirus economic aid package	5%	6%	5%	5%	5%	4%	6%	2%	7%	9%	6%	7%	3%	6%	4%	6%	2%	7%	4%	8%

Q80. Do you rent or own the place you live now?

	TX Lat	Span Int		ма1е	Female	Forn Born		Dem	GOP	Ind/ Oth	18- 29	30- 49	50+	Mex		HS or <	Some Coll	Coll	3rd Gen	2nd Gen
Rent Own Live with someone who rents Live with someone who owns	31% 62% 2% 5%	32% 63% 1% 4%	31% 62% 3% 5%	27% 67% 1% 5%	35% 57% 4% 4%	30% 63% 2% 4%	32% 61% 2% 5%	28% 66% 2% 4%	30% 64% 4% 2%	39% 49% 2% 9%	43% 43% 4% 10%	33% 62% 3% 2%	20% 77% - 3%	32% 60% 2% 6%	29% 69% 3%	34% 56% 2% 8%	62%	26% 73% - 1%	29% 64% 1% 6%	, -

Q81. Over the past few months, has your bank or landlord allowed partial or no rent or mortgage payments because of coronavirus?

	TX Lat	Span Int		Male	Female	Forn Born		Dem	GOP	Ind/ Oth	18- 29	30- 49	50+		Non Mex		Some Coll		3rd Gen	
Yes, allowing partial or no payment for a few months.	31%	35%	30%	25%	37%	28%	32%	38%	32%	16%	43%	31%	21%	29%	39%	27%	33%	36%	30%	36%
No, rent or mortgage must be paid in full, on time as	45%	50%	43%	47%	42%	49%	43%	38%	41%	63%	39%	52%	42%	46%	41%	43%	46%	47%	43%	42%
usual. Don't really know	24%	15%	28%	28%	21%	24%	25%	24%	27%	21%	18%	17%	37%	26%	20%	30%	21%	17%	26%	22%

Q82. This year, the United States government implemented the Census population count by sending a postcard to every single household. Did you complete the U.S. Census in 2020?

	TX Lat	Span Int		ма1е	Female	Forn Born		Dem	GOP	Ind/ Oth		30- 49	50+	Mex	Non Mex	HS or <	Some Coll	Co11	2nd Gen
Yes No	91% 9%	91% 9%	91% 9%		90% 10%	92% 8%	90% 10%				86% 14%		95% 5%		92% 8%	89% 11%	91% 9%	95% 5%	88% 12%





Q83. What was the reason you did not complete the Census?

	TX Lat	Span Int		маје	Female	Forn Born		Dem	GOP	Ind/ Oth		30- 49	50+		Non Mex		Some Coll	Co11		2nd Gen
I don't think I ever received the postcard invitation	71%	66%	74%	50%	91%	85%	68%	81%	70%	50%	82%	56%	73%	74%	60%	67%	76%	79%	73%	60%
I do not want to share my household information with the federal government	29%	34%	26%	50%	9%	15%	32%	19%	30%	50%	18%	44%	27%	26%	40%	33%	24%	21%	27%	40%

Q94. Nonvoters tend to be surrounded by other nonvoters -- of your ten closest friends, how many usually vote?

	TX	Span	Eng			Forn	US			Ind/	18-	30-			Non	HS	Some		3rd	2nd
	Lat	Int	Int	Male	Female	Born	Born	Dem	GOP	Oth	29	49	50+	Mex	Mex	or <	Coll	Coll	Gen	Gen
0	3%	4%	3%	5%	2%	4%	3%	3%	2%	5%	5%	2%	4%	4%	1%	5%	3%	1%	4%	3%
1	2%	3%	2%	1%	3%	2%	2%	1%	2%	3%	5%	1%	1%	2%	1%	1%	4%	1%	1%	5%
2	4%	6%	4%	4%	5%	3%	5%	3%	6%	7%	6%	3%	4%	4%	7%	5%	4%	5%	4%	6%
3	4%	1%	6%	5%	3%	2%	5%	5%	5%	3%	8%	5%	1%	4%	5%	6%	4%	2%	4%	8%
4	5%	6%	5%	6%	5%	8%	4%	6%	6%	4%	7%	7%	2%	4%	10%	8%	5%	2%	4%	5%
5	10%	9%	10%	7%	13%	16%	7%	11%	8%	8%	10%	14%	5%	11%	6%	11%	8%	8%	6%	9%
6	9%	11%	8%	7%	10%	11%	8%	10%	8%	7%	13%	11%	4%	8%	12%	11%	7%	8%	4%	15%
7	7%	9%	7%	9%	5%	7%	8%	9%	4%	6%	10%	8%	4%	7%	8%	8%	5%	9%	7%	8%
8	13%	12%	13%	13%	12%	14%	12%	13%	9%	15%	16%	12%	11%	13%	10%	10%	14%	16%	13%	10%
9	7%	4%	7%	7%	6%	4%	7%	8%	6%	2%	5%	6%	8%	7%	6%	6%	5%	10%	7%	7%
10	35%	36%	35%	36%	35%	28%	38%	32%	43%	38%	15%	30%	57%	35%	35%	30%	41%	38%	45%	24%
Mean	7.10	7.01	7.14	7.16	7.06	6.76	7.20	7.16	7.29	6.91	5.89	6.94	8.24	7.11	7.08	6.67	7.27	7.72	7.66	6.41

Q95. Do you agree or disagree with: It seems that whoever people vote for, things go on pretty much the same

	TX	Span	Eng			Forn	US			Ind/	18-	30-			Non	HS	Some		3rd	2nd
	Lat	Int	Int	Male	Female	Born	Born	Dem	GOP	Oth	29	49	50+	Mex	Mex	or <	Coll	Coll	Gen	Gen
Strongly agree	22%	26%	21%	23%	21%	24%	21%	21%	32%	16%	24%	24%	19%	23%	21%	24%	18%	24%	23%	17%
Agree Neither agree nor disagree	35%	35%	35%		32%	37%	34%	31%	27%	51%	38%	34%	33%	33%	42%	36%	38%	30%	32%	39%
Neither agree nor disagree	25%	25%			28%	27%	24%	26%	24%	21%	22%		25%	25%		25%	26%	22%		24%
Disagree	13%	10%			13%	8%	15%	15%	13%	8%	9%		17%	13%	12%		13%	20%	16%	
Strongly disagree	5%	5%	5%	4%	6%	4%	5%	6%	4%	4%	6%	4%	6%	6%	3%	6%	5%	4%	5%	6%
TOTAL AGREE	57%		56%		54%		55%			67%	62%		53%				56%	54%		
TOTAL DISAGREE	18%	15%	19%	17%	19%	12%	21%	21%	17%	12%	15%	16%	22%	19%	15%	15%	18%	24%	21%	20%

Q96. Do you agree or disagree with: Government officials don't care much about what people like me think

	TX Lat	Span Int	Eng Int	Male	Female	Forn Born		Dem	GOP	Ind/ Oth	18- 29	30- 49	50+	Mex	Non Mex	HS or <	Some Coll	Co11	3rd Gen	2nd Gen
Strongly agree	29%	31%	29%	29%	30%	36%	27%	28%	24%	38%	30%	31%	28%	28%	35%	36%	22%	27%	30%	21%
Agree	35%		34%	38%	33%	33%	36%	39%	31%			35%	39%		40%	32%	35%	41%	32%	42%
Neither agree nor disagree	22%	24%	22%	19%	25%	21%	23%	21%	27%	22%	24%	23%	20%	25%	15%	24%	22%	20%	23%	24%
Disagree	10%	4%	12%	10%	10%	8%	11%	11%	11%	7%	10%	9%	11%	10%	9%	6%	15%	12%	11%	11%
Strongly disagree	3%	3%	3%	3%	3%	2%	3%	1%	8%	3%	5%	2%	2%	4%	1%	2%	5%	1%	4%	2%
TOTAL AGREE	65%	70%	63%	67%	62%	69%	62%	67%			61%	66%	66%					67%	62%	
TOTAL DISAGREE	13%	6%	15%	13%	13%	10%	14%	12%	19%	10%	15%	11%	13%	14%	10%	8%	20%	13%	15%	13%







	TX Lat	Span Int		ма1е	Female	Forn Born		Dem	GOP	Ind/ Oth	18- 29	30- 49	50+	Mex		HS or <	Some Coll	Co11		2nd Gen
trongly agree gree either agree nor disagree isagree trongly disagree	24% 30% 23% 18%	31% 31% 19% 17% 3%	21% 29% 24% 18% 8%	21% 7%	26% 27% 27% 14% 6%	29% 34% 20% 14% 2%	21% 28% 24% 19% 8%	6%	27% 14% 30% 23% 6%	22% 39% 19% 14% 7%	23% 35% 22% 10% 9%	30% 23% 24% 19% 4%	18% 32% 22% 22% 6%	24% 30% 23% 16% 7%	21% 29% 22% 22% 5%	28% 30% 23% 13% 6%	19% 28% 28% 16% 9%	4%	20% 29% 23% 19% 9%	24% 27% 25% 18% 6%
OTAL AGREE OTAL DISAGREE	53% 24%		51% 26%		53% 20%	63% 16%	50% 26%		41% 29%	60% 21%	58% 19%	53% 23%	50% 28%	54% 23%	51% 27%	58% 19%	47% 25%			51% 24%
98. Do you agree or disagre	e wit	h: The	e way	peop	le vote	is th	ne ma	in thi	ing th	nat de	ecides	how	thing	ıs are	run	in th	nis co	ountr	/	
	TX Lat	Span Int		Male	Female	Forn Born	US Born	Dem	GOP	Ind/ Oth	18- 29	30- 49	50+	Mex	Non Mex	HS or <	Some Coll	Co11	3rd Gen	2nd Gen
crongly agree gree either agree nor disagree	27% 40% 19%	37% 37% 15%	24% 41% 21%		32% 36% 21%	34% 41% 18%	25% 40% 19%	30% 44% 16%	31% 34% 20%	18% 34% 27%	27% 38% 23%	34% 34% 20%	21% 47% 16%	26% 41% 18%	31% 36% 23%	33% 38% 19%	22% 39% 24%	24% 43% 13%	26% 39% 17%	23% 40% 24%
isagree crongly disagree DTAL AGREE	10% 4% 67%	6% 4% 75%	11% 4% 64%	10% 5% 66%	9% 3% 68%	6% 2% 75%	11% 5% 65%	7% 2% 75%	11% 5% 64%	13% 7% 52%	8% 4% 65%	8% 4% 68%	12% 4% 68%	10% 4% 67%	8% 2% 67%	7% 3% 71%	8% 6% 61%	16% 3% 68%	13% 5% 65%	8% 5% 64%
sagree rongly disagree DTAL AGREE DTAL DISAGREE	10% 4% 67% 13%	6% 4% 75% 10%	11% 4% 64% 15%	10% 5% 66% 16%	9% 3% 68% 11%	6% 2% 75% 8%	11% 5% 65% 16%	7% 2% 75% 9%	11% 5% 64% 16%	13% 7% 52% 21%	8% 4% 65% 12%	8% 4% 68% 12%	12% 4% 68% 16%	10% 4% 67% 15%	8% 2% 67% 10%	7% 3% 71% 10%	8% 6% 61% 14%	16% 3% 68% 19%	13% 5%	8% 5% 64%
sagree rongly disagree TAL AGREE TAL DISAGREE	10% 4% 67% 13% ee wit	6% 4% 75% 10% h: The	11% 4% 64% 15% e two-	10% 5% 66% 16% -party	9% 3% 68% 11% / syster	6% 2% 75% 8% n has	11% 5% 65% 16% faile	7% 2% 75% 9% ed and	11% 5% 64% 16%	13% 7% 52% 21% 't pro	8% 4% 65% 12% operly	8% 4% 68% 12% / repr	12% 4% 68% 16% resent	10% 4% 67% 15% :ing e	8% 2% 67% 10% everyo	7% 3% 71% 10% one's	8% 6% 61% 14% inter	16% 3% 68% 19% rests	13% 5% 65% 18% 3rd	8% 5% 64% 13% 2nd
sagree crongly disagree OTAL AGREE	10% 4% 67% 13% ee wit	6% 4% 75% 10% n: The Span Int 36% 35% 20% 4%	11% 4% 64% 15%	10% 5% 66% 16% -party Male 29% 34% 24% 10% 4% 63%	9% 3% 68% 11%	6% 2% 75% 8% n has Forn Born 32% 43% 17% 4%	11% 5% 65% 16% faile	7% 2% 75% 9% ed and Dem 26% 38% 24% 4% 64%	11% 5% 64% 16%	13% 7% 52% 21%	8% 4% 65% 12% operly	8% 4% 68% 12% / repr	12% 4% 68% 16%	10% 4% 67% 15% :ing e	8% 2% 67% 10% everyo	7% 3% 71% 10% one's	8% 6% 61% 14% inter	16% 3% 68% 19% rests Coll 22% 43% 13% 3% 65%	13% 5% 65% 18%	8% 5% 64% 13% 2nd Gen 21% 30% 14% 52%
sagree rrongly disagree ptal AGREE ptal DISAGREE grongly agree pree pree pither agree nor disagree prongly disagree prongly disagree prongly disagree ptal AGREE	10% 4% 67% 13% ee wit TX Lat 28% 33% 27% 4% 60% 13%	6% 4% 75% 10% n: The Span Int 36% 35% 20% 4% 71% 9%	11% 4% 64% 15% e two- Eng Int 25% 32% 29% 4% 56% 15%	10% 5% 66% 16% -party Male 29% 34% 24% 10% 4% 63% 13%	9% 3% 68% 11% / syster Female 27% 32% 29% 5% 5% 58 13%	6% 2% 75% 8% n has Forn Born 32% 43% 17% 4% 75% 8%	11% 5% 65% 16% faile US Born 26% 29% 30% 54% 11%	7% 2% 75% 9% ed and Dem 26% 38% 24% 64% 12%	11% 5% 64% 16% d isn GOP 27% 25% 32% 12% 5% 57 17%	13% 7% 52% 21% 't pro Ind/ Oth 32% 27% 27% 5% 5% 59% 13%	8% 4% 48 65% 12% operly 18- 29 28% 32% 27% 9% 4% 60% 13%	8% 4% 68% 12% / repr 30- 49 31% 32% 26% 26% 28 63% 11%	12% 4% 68% 16% esent 50+ 24% 34% 27% 58% 15%	10% 4% 67% 15% eing e Mex 29% 29% 29% 29% 5% 58% 13%	8% 2% 67% 10% everyo Non Mex 24% 44% 19% 3% 69% 12%	7% 3% 71% 10% one's HS or < 31% 32% 25% 4% 63%	8% 61% 14% inter Some Coll 27% 25% 35% 7% 5% 5%	16% 3% 68% 19% rests Coll 22% 43% 13% 3% 65%	13% 5% 65% 18% 3rd Gen 28% 27% 30% 5% 55%	8% 5% 64% 13% 2nd
sagree rongly disagree TAL AGREE TAL DISAGREE 9. Do you agree or disagree rongly agree ree ither agree nor disagree sagree rongly disagree TAL AGREE TAL DISAGREE	10% 4% 67% 13% ee wit TX Lat 28% 33% 27% 4% 60% 13%	6% 4% 75% 10% n: The Span Int 36% 35% 20% 4% 71% 9%	11% 4% 4% 64% 15% Eng Int 25% 32% 29% 10% 4% 15% amily Eng	10% 5% 66% 16% -party Male 29% 34% 10% 4% 63% 13%	9% 3% 68% 11% / syster Female 27% 32% 29% 5% 5% 58 13%	6% 2% 75% 8% n has Forn Born 32% 43% 43% 47% 48 8% activ	11% 5% 65% 16% 16% US Born 26% 29% 11% 54% 16% Ve, ac US	7% 2% 75% 9% ed and Dem 26% 38% 24% 64% 64% 12%	11% 5% 64% 16% d isn GOP 27% 25% 32% 12% 5% 57 17%	13% 7% 52% 21% 't pro Ind/ Oth 32% 27% 27% 5% 5% 59% 13%	8% 4% 4% 65% 12% pperly 18- 29 28% 32% 27% 9% 40% 13% activ	8% 4% 68% 12% / repr 30- 49 31% 32% 26% 26% 28 63% 11%	12% 4% 68% 16% esent 50+ 24% 34% 27% 8% 7% 58% 15%	10% 4% 67% 15% sing & Mex 29% 29% 29% 58% 58% 13%	8% 2% 67% 10% everyon Non Mex 24% 44% 19% 3% 69% 37%	7% 3% 71% 10% one's HS or < 31% 32% 25% 7% 44% 63% 12%	8% 6% 61% 14% inter Some Coll 27% 25% 35% 7% 52% 13%	16% 3% 68% 19% rests Coll 22% 43% 13% 3% 65%	13% 5% 65% 18% 3rd Gen 28% 27% 30% 5% 55% 14%	8% 5% 64% 13% 2nd Gen 21% 30% 14% 52%

	TX Lat	Span Int		Male	Female	Forn Born		Dem	GOP	Ind/ Oth	30- 49	50+		Non Mex		Some Coll	Co11	3rd Gen	
Yes No Don't know	49% 43% 8%	40% 51% 10%	52% 40% 8%	48% 45% 7%	50% 41% 10%	34% 56% 10%	54% 38% 7%		50% 46% 4%	37% 53% 10%		29% 63% 9%	43%	43%	47%			59% 32% 8%	





Q102. Did your grandparent/grandparents vote in the last election?

		Span Int			Female	Forn Born		Dem	GOP	Ind/ Oth		30- 49	50+		Non Mex		Some Coll			2nd Gen
Yes	23%	19%	25%	20%	26%	14%		22%			36%	27%								18%
No	66%	72%	63%	66%	65%	75%	63%	65%	70%	62%	54%	60%	82%	67%	61%	69%	65%	61%	58%	71%
Don't know	11%	9%	12%	13%	9%	11%	11%	12%	4%	14%	10%	14%	9%	12%	7%	12%	13%	6%	11%	11%

0103. Do you find it harder to vote now than in the past? That is, is it harder, about the same, or easier?

	TX Lat	Span Int	Eng Int	Male	Female	Forn Born	US Born	Dem	GOP	Ind/ Oth	18- 29	30- 49	50+	Mex	Non Mex	HS or <	Some Coll	Co11		2nd Gen
Harder	25%	22%	25%	21%	28%	24%	25%	27%	21%	23%	31%	25%	19%	23%	31%	24%	20%	32%	26%	22%
About the same	56%	50%	58%	56%	56%	50%	59%	53%	62%	60%	53%	56%	58%	57%	53%	57%	61%	48%	58%	62%
Easier	19%	28%	16%	23%	16%	25%	16%	20%	17%	17%	15%	18%	23%	20%	16%	20%	19%	19%	16%	16%

Q104. Please select the most important factor in a candidate receiving your vote:

	TX Lat	Span Int		Male	Female	Forn Born			GOP	Ind/ Oth	18- 29	30- 49	50+		Non Mex		Some Coll	Co11	3rd Gen	
They listen and respect	41%	38%	42%	40%	43%	37%	43%	46%	34%	37%	41%	45%	38%	41%	43%	41%	37%	46%	45%	39%
your views Their personality matches	11%	10%	12%	11%	12%	12%	12%	13%	14%	6%	13%	14%	7%	10%	15%	14%	8%	11%	8%	18%
yours The policy position matches	21%	15%	23%	23%	18%	18%	22%	17%	26%	22%	18%	21%	23%	21%	20%	13%	30%	23%	24%	19%
yours Their values match yours	27%	37%	23%	27%	27%	33%	24%	23%	26%	35%	28%	21%	32%	28%	23%	32%	25%	20%	24%	24%

Univision News conducted a national poll and four state-wide polls in Arizona, Florida, Texas, and Pennsylvania. The polls were implemented from October 17 - 25, 2020. In the Latino national poll 2608 Latino registered voters completed the survey and contains a margin of error of +/-2.21. The state polls contain an unadjusted MOE of 3.64 in PA and AZ, and 3.56 in FL and TX with total completes in TX=758, PA=723, AZ=725, FL=743. The state polls contain Latino oversamples of n = 401 for PA, and TX, and n = 402 for FL and AZ. The MOE for the Latino portion in each state is +/-4.89.

The Latino National survey was commissioned through a partnership between Univision News and UnidosUS/SOMOS.

The Arizona survey was commissioned through a partnership between Univision News and the Center for Latina/os and American Politics Research (CLAPR), at Arizona State University. The Texas survey was commissioned through a partnership between Univision News and the Center for Mexican American Studies at the University of Houston.

Surveys were administered in English or Spanish at the discretion of the respondent and included a mix of cell phone, landline telephone, and online self-completed interviews. All respondents are confirmed to be registered to vote and that they consider themselves to be Hispanic or Latina/o. Respondents were randomly selected from the voter file and invitations for interviews were done by live caller or email. Invitations were bilingual at point of contact and allowed respondents to complete the interview in their language of choice. The survey was overseen by Dr. Sergio Garcia-Rios, director of polling for Univision, and administered in collaboration by Latino Decisions and North Star Opinion Research.