UNIVERSITY of HOUSTON

BUSINESS SERVICES

Student Fees Advisory Committee Presentation FY 2019

Mission

Business Services provides the administrative, financial, auditing, and human resource support for the departments within the Division in accordance with state and institutional policies.

- Process all financial and human resource/payroll transactions for each department/program.
- Approach day-to-day operations by committing to:
 - 📽 Empowerment
 - Transparency
 - Accountability
 - 📽 Diversity
 - Innovation
 - Collaboration



Division of Student Affairs and Enrollment Services Strategic Initiatives

DSAES / UNIVERSITY INITIATIVE

Resource Management, Leadership, Facilities Actualize and leverage the fiscal, human, technological, and facility resources that enhance the student experience. **Student Workers** – Business Services will implement and promote departmental **student employee** and **staff training** model in order to advance **professional competencies**.

DSAES / UNIVERSITY INITIATIVE

Innovation, Accountability, Transparency Develop a culture of innovation and accountability in the redesign of Division policies, processes and procedures. Customer Service – Reporting: Business Services will implement new reports for the Division of Student Affairs and Enrollment Services departments in order to provide the highest quality customer service and operational efficiency.

DSAES / UNIVERSITY INITIATIVE

Communication, Brand, Initiative Cultivate a collective identity that demonstrates a united vision. Customer Service – Website: Business Services will improve customer service for Division of Student Affairs and Enrollment Services business partners through the implementation of its web presence.







UNIVERSITY of HOUSTON BUSINESS SERVICES

Successes and Accomplishments

| | Cost | | | | | | | | Award | |
|-------------------------|---------|----------|------------|-----------|----------|---------|---------|--------|------------|--------|
| Department | Centers | Vouchers | REQ / PO's | Contracts | Journals | P-Cards | T-Cards | Famis | Memos | Total |
| | Count | | | | | | | | (SFA only) | |
| AVP FOR STUDENT AFFAIRS | 12 | 528 | 75 | 1 | 258 | 238 | 31 | 55 | | 1,198 |
| DEAN OF STUDENTS | 17 | 687 | 92 | 6 | 193 | 399 | 136 | 6 | | 1,536 |
| ENROLLMENT SERVICES | 178 | 750 | 28 | 20 | 1,533 | 542 | 2,052 | 1,128 | 2,840 | 9,071 |
| HEALTH & WELLNESS | 53 | 3,512 | 772 | 55 | 2,329 | 1,142 | 410 | 281 | | 8,554 |
| STU HOUSING-RESIDE LIFE | 43 | 2,358 | 623 | 80 | 995 | 1,142 | 139 | 28,918 | | 34,298 |
| STUDENT LIFE | 98 | 7,243 | 996 | 176 | 4,292 | 2,389 | 228 | 2,569 | | 17,991 |
| VP FOR STUDENT AFFAIRS | 21 | 13 | 4 | 3 | 50 | 306 | 90 | 31 | | 518 |
| TOTALS | 422 | 15,091 | 2,590 | 341 | 9,650 | 6,158 | 3,086 | 32,988 | 2,840 | 73,166 |

39,756 Total Financial Transactions. Plus almost 33K work orders



Successes and Accomplishments

| Department | Staff Full-time | Staff Part-time | Total | E-PRFS Processed | E-PRFS Pending | E-PARS Processed | E-PARS Pending | Total |
|-------------------------|--------------------|--------------------|-------|---------------------|-------------------|---------------------|-------------------|-------|
| AVP FOR STUDENT AFFAIRS | 16 | 13 | 29 | 29 | | 111 | | 140 |
| DEAN OF STUDENTS | 16 | 23 | 39 | 9 | | 209 | | 218 |
| ENROLLMENT SERVICES | 145 | 98 | 243 | 200 | 8 | 606 | 23 | 837 |
| HEALTH & WELLNESS | 97 | 700 | 797 | 134 | 8 | 1,912 | 28 | 2,082 |
| STU HOUSING-RESIDE LIFE | 39 | 327 | 366 | 53 | | 949 | 1 | 1,003 |
| STUDENT LIFE | 101 | 199 | 300 | 76 | | 706 | 4 | 786 |
| VP FOR STUDENT AFFAIRS | 30 | 8 | 38 | 59 | | 82 | | 141 |
| TOTALS | 444 | 1,368 | 1,812 | 560 | 16 | 4,575 | 56 | 5,207 |

5,207 Personnel Actions*

*This tabulation does not include the over 80,000 payroll transactions processed yearly.



Successes and Accomplishments



2017 University of Houston Spirit Bell Competition Winners



Established and maintained a 48 hour turn around time for processing all workflow items

| 39 | 451 164 166 | 368 94 172 | 45 54 10 | 46 83 73 38 91 85 30 62 | 74 28 10 99 25 73 40 78 49 48 32 3 | 340 340 140 140 150 240 340 301 306 301 306 301 202 301 406 401 401 401 405 404 401 401 401 401 405 404 401 401 401 401 405 404 401 401 401 401 405 404 401 401 401 401 |
|--|---|--|----------------|---|---|---|
| 433 .870 2.42 2.42 1.6 1.7 2.5 | 7 1.13 24 2.6 92 1 199 1 .032 | 33 1.308 97 1.7 844 1. 1.903 1 1.198 | 2,453 | 0 1.748 28 3.176 287 1.27 2.170 1 3.287 1.27 1.27 2.58 2.58 | 2514 2514 21 2 2350 21731 22 2350 21731 2356 1350 2356 2356 7 2 1356 150 2 1356 150 2 1356 150 2 1356 150 | |

Improved reporting by providing interactive and timely financial reporting that is tailored for specific program areas.



Budget Changes

Budget Transfers





Organizational Changes

3 Long-term Employees Retired

Additions:

Georgeann Smith - Director, Business Operations

Cassandra Millhouse - DBA

Coordinator Richard Adewola - Financial Coordinator

Letty Bermudez - Financial Coordinator

Erica Pen - Accountant

Lanita Holmes - Accountant

Promotions:

Adam Leal - Assistant Director

Britney Hart - HR/Payroll Coordinator 2

Wicky Henderson - Assistant DBA

Candy Littleton - Assistant DBA

Celeste Fuentes - Financial Coordinator 1

Alicia Whitmire - Financial Coordinator 2



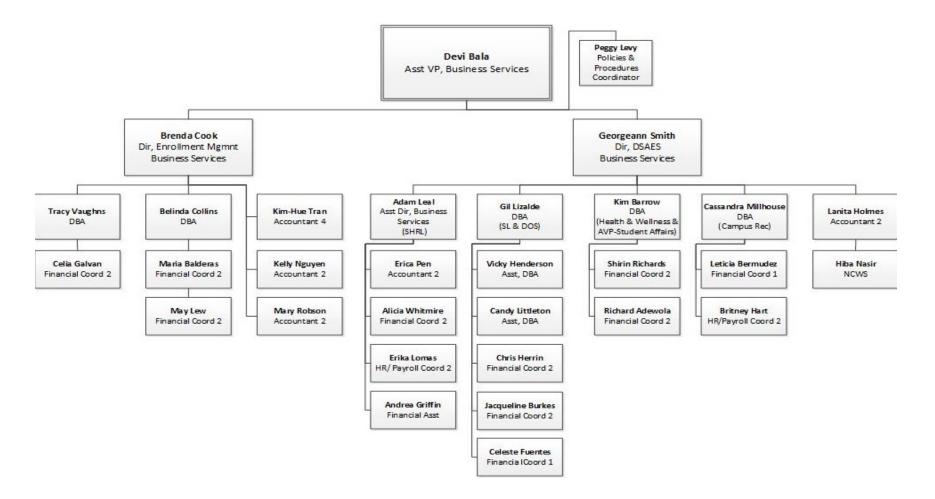
Excess Funds

Returned \$60,010


- \$49k Lapsed Salary/Fringes
 - 2 Retirees were Funded by SFAC
 - **²**1 Team Supervisor left the University
- Remainder Regular Operating Expenses
 - Business Services SFAC Est. Mid-Year



Meet the Business Services' Teams








Business Services' Administrative Team

- **Assistant VP for Business Services**
- Division Business Operations Director
- Enrollment Services Business Director
- Accountant for Division of Student Affairs (cost center verifications & ad hoc reporting)



Business Services' Team for Enrollment Services & Financial Aid



UNIVERSITY of HOUSTON BUSINESS SERVICES

Business Services' Team serving Student Housing & Residential Life







Business Services' Team for the Campus Recreation & Wellness Center Works with 2 of the 32 SFAC Funded Units









Business Services' Team for Health and Wellness Works with 6 out of the 32 SFAC Funded Units



UH Health Center Counseling and Psychological Services University Career Services Cougars in Recovery Urban Experience Program Center for Students with Disabilities





Business Services' Team Serving Student Life and Dean of Students Works with 21 out of the 32 SFAC Funded Units*





Supporting Student Success and Tier One Student Experience

EVENT PARTICIPATION

- 🛎 🛛 Сат'ѕ Васк
- 📽 🛛 Fall Fest
- Cougar's First Impression
- WEEKS OF WELCOME
- WH FAMILY WEEKEND
- 📽 🛛 Housing Fair
- 🖀 🛛 Cougar Move-In
- TAILGATE MONITORS (DOS)
- 📽 🛛 Frontier Fiesta Bank
- **FRONTIER FIESTA COOK OFF JUDGES**
- FRONTIER FIESTA PRE EVENT LOGISTICS



UNIT PARTICIPATION

- FRATERNAL EXCELLENCE PROGRAM EVALUATOR
- PROGRAM DEVELOPMENT
- Advisors for Registered Student Organizations
- MENTORS TO STUDENTS
- DSAES LINK PROGRAM
- Awards Presenter(s) Student Leader Ceremony
- Serve on Area Leadership Teams
- Program Task Force Members





COMMITTEE PARTICIPATION

- STUDENT LIFE STAFF MORALE
- STUDENT LIFE STAFF SEARCH COMMITTEES
- PURCHASING COMMITTEES
- MARCH OF DIMES
- STUDENT CENTER POLICY BOARD
- STUDENT APPRECIATION DAY LUNCHEON
- STUDENT EMPLOYEE EMPLOYMENT TEAM
- SHRL OPENING
- SHRL DEVELOPMENT
- SHRL OFF SITE CHECK IN
- SHRL ASSESSMENT
- CFSL TOWNHOUSE REVIEW



UNIVERSITY ENGAGEMENT

- HUMAN RESOURCES GRIEVANCE APPEAL PANELS
- BLACK LEADERSHIP NETWORK
- UH Alumni Network
- WGRC BOOK CLUB
- ACUI MEMBERSHIP
- COUGAR CUDOS RECIPIENTS
- DSAES OUTSTANDING NEW EMPLOYEE NOMINEES
- DSAES OUTSTANDING SUPPORT STAFF NOMINEE
- DSAES AWARD RECIPIENTS
- DSAES PROFESSIONAL DEVELOPMENT EVENTS





Questions?

