

UNIVERSITY of HOUSTON GERALD D. HINES COLLEGE of AR URE and DESIGN



# **UNIVERSITY of HOUSTON**

INTERIOR SIGN PROGRAM

**DESIGN GUIDELINES** 

Update v.7 02.15.2021  $\begin{array}{c} \textbf{Creation Dates} \\ \text{v.1 01.14.14} \\ \text{v.4 05.07.19} \\ \text{v.5 10.22.19} \\ \text{v.6 06.05.20} \end{array}$ 

### SIGN INDEX

WAYFINDING SIGNAGE GUIDELINES				
Sheet #	Туре	Description		
00	-	General Information		
01	Α	Room ID Plaque - Flexible and with sheet clip option		
02	В	Room ID Plaque - Permanent		
03	С	Room Numbering Plaque		
	D	Clear View Sheet Holder - Vertical		
04	Е	Restroom Plaque		
	E1	Sharps Disposal Plaque		
	E2	All Gender Restroom		
	E3	Mothers Room		
05	E4	Classroom Information Plaque		
06	М	Restroom Wayfinding Flag Sign		
	M1	AED Wayfinding Flag Sign		
	M2	Fire Extinguisher Flag Sign		
07	G	Elevator Egress Plaque		
08	н	Egress Plaque		
09	F	Stairwell Plaque-stairwell side 2 stories or less		
	0	Stairwell ID Plaque-occupant side		
	Р	Maximum Occupancy Plaque		
10	F1	Stairwell Plaque-stairwell side 3 or more stories		
11	I	Type I Directory (Building)		
12	J	Directory (Department)		
13	L	Wayfinding Panel (Suspended)		
14	κ	Miscellaneous Vinyl		
15	Ν	LEED Certification Plaque		

### PUBLIC ART SIGNAGE GUIDELINES

Sheet #	Туре	Description
15	PA1 PA2	Public Art Plaque - Acrylic Public Art Plaque - Stainless Steel

### DONOR SIGNAGE GUIDELINES

Sheet # Type		Description			
16 17 18	- R1 R2 R2	Donor Recognition Sign Family Recognition Plaque - Level 1 Recognition Plaque - Level 2 Recognition Cut Lettera - Level 2			
19 20 21	R2 R3 R4 R5	Recognition Cut Letters - Level 2 Tribute and Recognition Plaques Donor Wall - Standard Donor Wall - Custom			

### **UH Interior Sign Program V.6**

UPDATES IN v.6

### Global

Title blocks update Drawing Set reorganized and sheet numbering updated Thermoform acrylic added to material specifications UH logo lockup updated

### Cover Sheet updated

Sheet 00 New sign types added to Index New project symbols added to library Project colors and materials updated Sign index update General notes edited

Sheet 01 Fabrication notes updated Plaque thickness adjusted

Sheet 02 Fabrication notes updated Plaque thickness adjusted

Sheet 03 Fabrication notes updated Type C dimensions updated Installation configurations expanded

Sheet 04 Fabrication notes updated Type E1 Sharps Disposal fabrication detailed

Sheet 05 Fabrication notes updated Type E3 General Purpose Classroom plaque detailed

Sheet 06 Fabrication notes updated Type M1 AED Flag and M2 Fire Extinguisher Flag added

Sheet 07 Fabrication notes updated

Sheet 08 Fabrication notes updated

Sheet 09 Fabrication notes updated Type F Stairwell and P Occupancy updated and added

Sheet 10 Fabrication notes updated Type F1 Stairwell plaque added

Sheet 11 Fabrication notes updated Type F1 Stairwell plaque added

Sheet 12 Fabrication notes updated

Sheet 13 Fabrication notes updated

Sheet 14 Fabrication notes updated

### UH Interior Sign Program V.7

UPDATES IN v.7

Global Title blocks update Verified and adjusted dimensions Fabrication Notes revised for clarity

Cover Sheet updated

Sheet 00 Updated General Notes

Sheet 04 each public All Gender restroom.

Sheet 05

moveable furniture.

Sheet 06

Sheet 10 Updated Note

Sheet 15 Added LEED Certification Plaque Added Public Art Plaques (PA Series)

Sheets 16 - 21

Added Note: Provide Sharps signs on the first floor of every building at each public Men's restroom, each public Women's restroom, and

Added Note: Provide Need Assistance signs at general purpose classrooms controlled and scheduled by the University Registrar and also at classrooms controlled by individual colleges or departments. For classrooms controlled by colleges and departments, consult with the UH Project Manager to obtain the correct Technology phone number, which will be different from the number for general purpose classrooms.

Added Note: Provide Type D sheet holders only at classrooms with

Added Note: Provide M2 flag signs in close proximity to fire extinguishers located (1) on the normal path of exit travel in public hallways and (2) in laboratories and workshops. M2 flag signs are generally not necessary in electrical and other rooms.

Incorporated Interior Donor Signage (R Series)

UNIVERSITY of HOUSTON





M minor design

ISSUE	DATE
REFERENCE SET	02.15.2021



# Update Index

### **GENERAL NOTES FOR FABRICATION AND INSTALLATION**

THESE DRAWINGS REPRESENT DESIGN INTENT ONLY AND INDICATE THE GRAPHIC DESIGNER'S INTENTIONS FOR PRODUCT SIZES, MATERIALS, FINISHES, AND INSTALLATION. THE CONTRACTOR IS REQUIRED TO PROVIDE SHOP DRAWINGS AND DETAILS FOR EACH SIGN TYPE AND, WHERE NECESSARY, TO PROVIDE DETAILED DRAWINGS STAMPED BY A LICENSED ENGINEER. SHOP DRAWINGS MUST BE APPROVED BY OWNER, ARCHITECT AND designLAB BEFORE FABRICATION.

1. Written dimensions on these drawings have precedence over scaled dimensions. Notify Owner and designLab of any variations from the dimensions, materials, conditions and contract amount shown by these drawings prior to the execution of any work.

2. All sign copy in these drawings should be considered to be representative and is subject to change. Refer to final approved message schedule for final copy on all signs.

3. Contractor shall notify designLab of any discrepancies in these documents immediately and shall not proceed or allow sub-fabricators to work in those areas until said discrepancies are resolved.

4. Contractor shall submit shop drawings for all sign types including fabrication details, structural details and installation specifications, etc. Shop drawings shall include location plans and a message schedule for all signs. Shop drawings shall be submitted to Owner and designLab for approval prior to fabrication.

5. Contractor shall conform to the intent of these drawings and specifications and submit to Owner, Architect and designLab samples for all finishes and materials for approval before commencement of such work.

6. Partial or incomplete submittals will be rejected.

7. Contractor shall be responsible for all required fees and permits for the fabrication and installation of signs and shall procure these before proceeding with work.

8. Contractor shall provide Grade 2 braille on all sign types requiring braille. This braille shall conform to ADA codes and regulations.

9. All work shall be done in accordance with applicable codes and to the highest standards of trade practice. All sign components are to be straight, square, and true to one another. All material joints and seams are to be fabricated so that joints and seams are unnoticeable.

10. Prior to commencing any work, Contractor who is awarded all or part of fabrication and/or installation shall review with Owner, Architect and designLab the phasing of their work and secure approval from all parties

**PROJECT COLORS** 

(P2) 

(P3)

(P5)

(P6)

 $\langle V1 \rangle$ 

<v2>

 $\langle v_3 \rangle$ 

**COLORS AND MATERIAL/FINISHES** 

11. All interior finish and trim materials are to meet Class III flame spread ratings of 76 to 200, as per applicable code.

12. Contractor shall warrant that all merchandise is free of defects in material or workmanship and shall provide Owner with a written warranty to replace or repair any merchandise that fails to conform to above for a period of no less than one (1) year from date of final acceptance.

13. Contractor shall provide and install adequate blocking for all wall hung and wall supported items except for those items which are hung from items not in contract.

14. Contractor shall patch and repair all existing surfaces as required prior to applying new finishes. All openings, voids, or unfinished surfaces created by removal or alteration of existing work shall be closed or patched and finished as necessary to match existing continuous surfaces or new finishes required.

15. All hangers, channels, rods and other miscellaneous support steel shall be installed by the Contractor as and shall be fastened to the existing structure in such a manner as to not compromise its existing structural integrity or fire rating.

16. Contractor shall keep the site work area(s) clear of unnecessary debris and shall keep all work area(s) secured when unattended for the duration of the installation period.

17. Contractor shall clean the site of all unnecessary debris and clean all glass, chrome, and any other items before vacating the site and final Owner acceptance.

18. The drawings reflect the graphic designer's best efforts to interpret and apply standards established by the Americans with Disabilities Act of 1991 and as set forth by the Equal Opportunities Commission and the Department of Justice. designLab will not be held responsible for the interpretation of ADA Laws by others

PROJECT MATERIALS

### **PROJECT TYPE STYLES**

Frutiger 55 Roman

# abcdefghijklmnopgrstuvwxyz ABCDEFGHIJKLMNOPQRSTUVWXYZ 1234567890

ADA Tactile Compliant

### Frutiger 65 Bold

# abcdefghijklmnopqrstuvwxyz ABCDEFGHIJKLMNOPQRSTUVWXYZ 1234567890

Trade Gothic Bold abcdefghijklmnopgrstuvwxyz ABCDEFGHIJKLMNOPQRSTUVWXYZ 1234567890


Trade Gothic Medium abcdefghijklmnopqrstuvwxyz ABCDEFGHIJKLMNOPQRSTUVWXYZ 1234567890

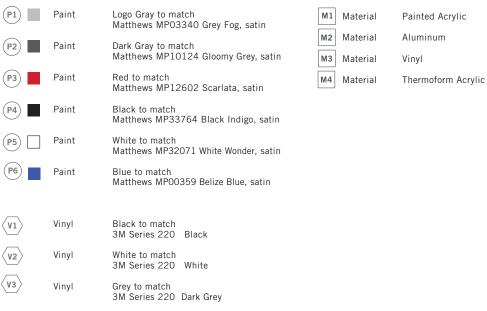
Trade Gothic Light abcdefghijklmnopqrstuvwxyz ABCDEFGHIJKLMNOPQRSTUVWXYZ 1234567890

**Optical Compliant** 

# **PROJECT SYMBOLS**







Sheet







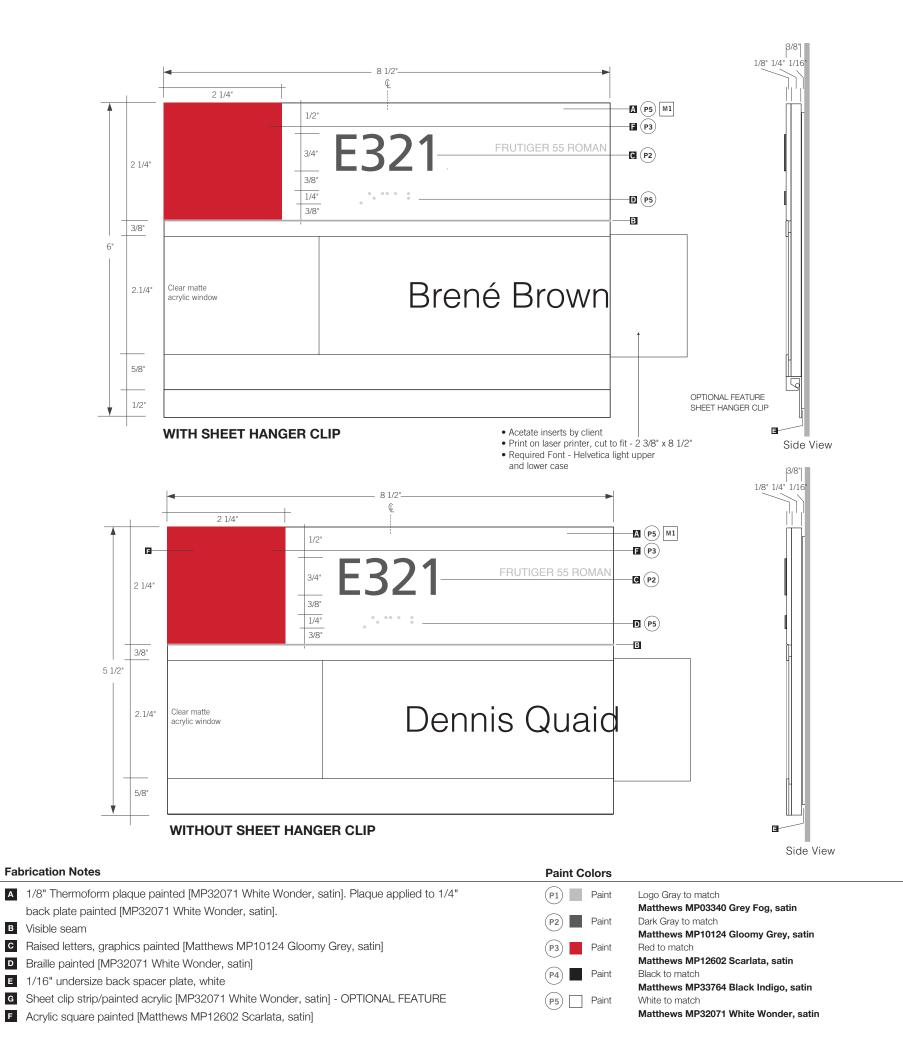
DATE ISSUE REFERENCE SET 02.15.2021



UNIVERSITY of HOUSTON



minor desigr

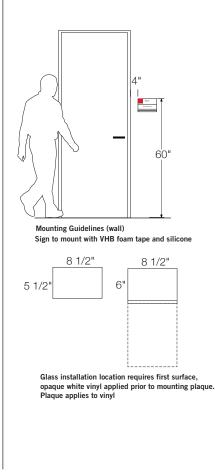


M1 Material Painted Acrylic M2 Material Aluminum M3 Material Vinyl M4 Material Thermoform Acrylic UNIVERSITY of HOUSTON





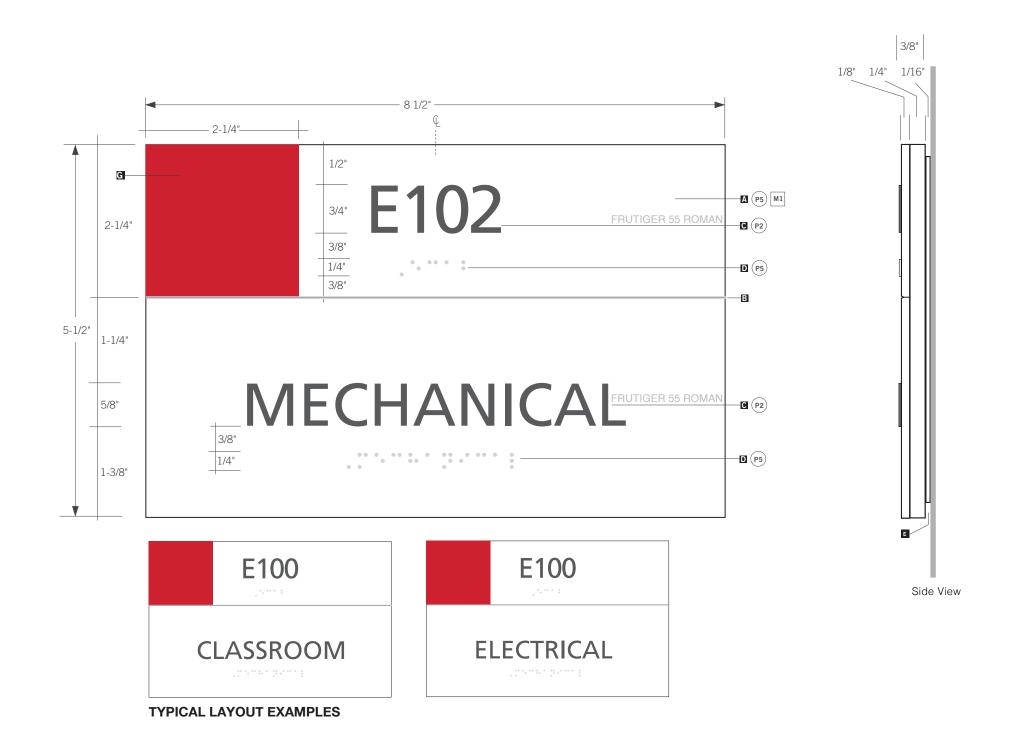
ISSUE	DATE
REFERENCE SET	02.15.2021




### Material/Finishes

University of Houston Interior Sign Program H

# Sign Type Α Room Plaque (Flexible)



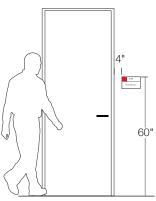


UNIVERSITY of HOUSTON





ISSUE	DATE
REFERENCE SET	02.15.2021



Mounting Guidelines (wall) Sign to mount with VHB foam tape and silicone



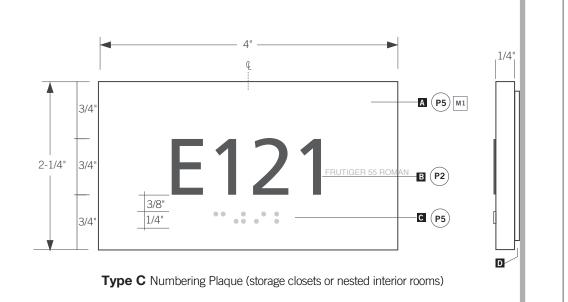
Glass installation location requires first surface, opaque white vinyl applied prior to mounting plaque Plaque applies to vinyl

### Material/Finishes

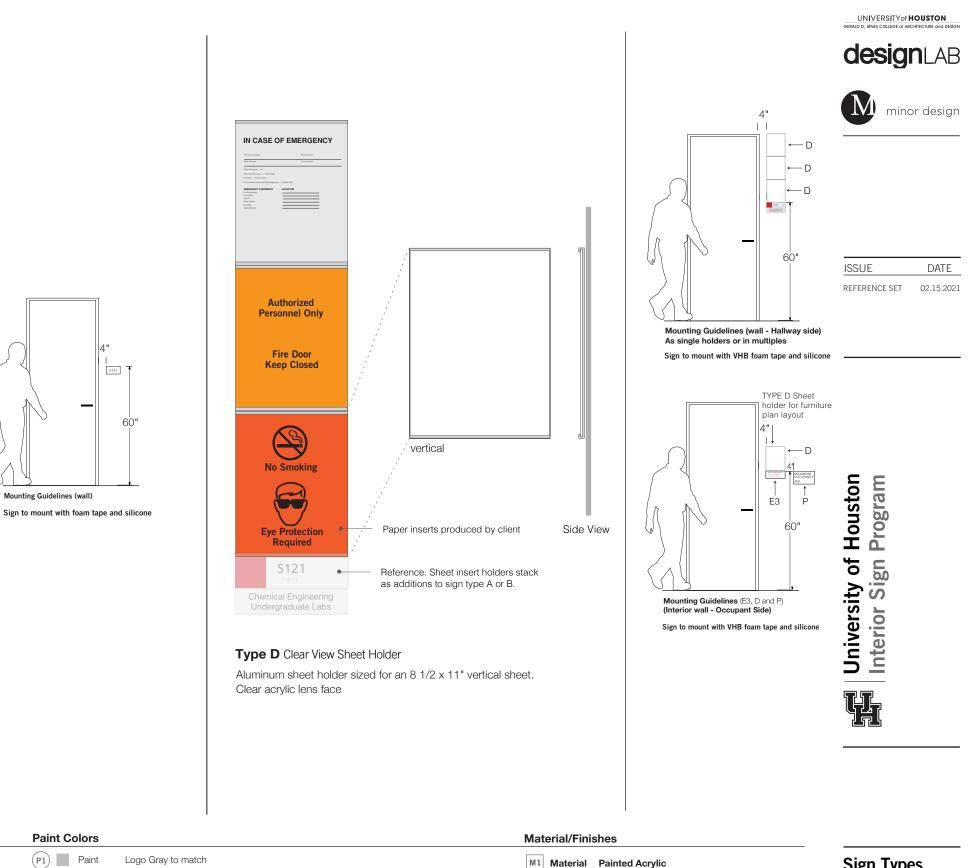
M1 Material Painted Acrylic M2 Material Aluminum M3 Material Vinyl Material Thermoform Acrylic

Program University of Houston Interior Sign Program Ħ

# Sign Type Β Room Plaque (Permanent)



Side View



### **Fabrication Notes**

A 1/4" Thermoform plaque painted [MP32071 White Wonder, satin]

B Raised letters, painted [Matthews MP10124 Gloomy Grey, satin]

c Braille painted [MP32071 White Wonder, satin]

1/16" undersize spacer plate, painted [MP32071 White Wonder, satin]

(P1) Paint (P2) Paint (P3) Paint (P4) Paint (P5) Paint Logo Gray to match Matthews MP03340 Grey Fog, satin Dark Gray to match Matthews MP10124 Gloomy Grey, satin Red to match Matthews MP12602 Scarlata, satin Black to match Matthews MP33764 Black Indigo, satin White to match Matthews MP32071 White Wonder, satin

M2 M3

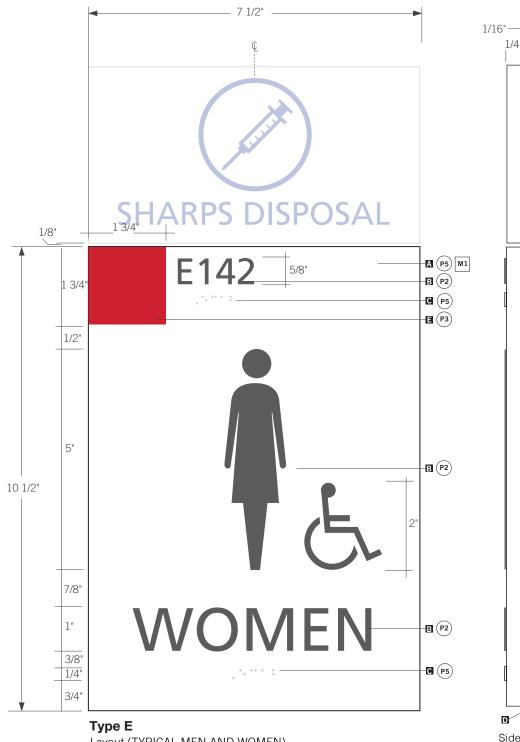
M4

Material	Painted Acrylic
Material	Aluminum
Material	Vinyl
Material	Thermoform Acrylic

# Sign Types C/D

Numbering Plaque Clear View Sheet Holders

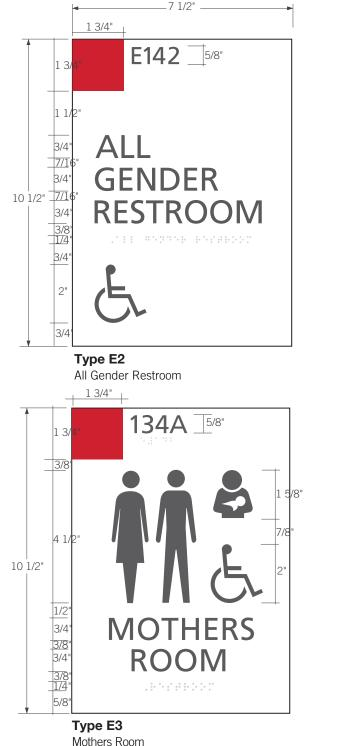




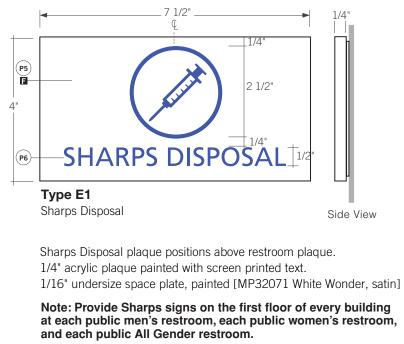
Layout

E ut (TYPICAL MEN AND WOMEN)	Side View		Type E3 Mothers Room	
otes	Paint	Colors		
oform plaque painted [MP32071 White Wonder, satin] ers, graphics painted [Matthews MP10124 Gloomy Grey, satin] ed [MP32071 White Wonder, satin]	(P1) (P2)	Paint Paint	Logo Gray to match Matthews MP03340 Grey For Dark Gray to match Matthews MP10124 Gloomy	
rsize space plate, painted [MP32071 White Wonder, satin] phic painted [Matthews MP12602 Scarlata, satin]	(P3)	Paint	Red to match Matthews MP12602 Scarlata	

1/4



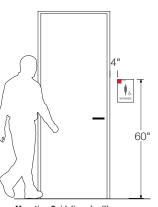
Matthews MP32071 White Wonder, satin





Fabrication Notes	Paint Colors	Material/F
<ul> <li>A 1/4" Thermoform plaque painted [MP32071 White Wonder, satin]</li> <li>B Raised letters, graphics painted [Matthews MP10124 Gloomy Grey, satin]</li> </ul>	P1     Paint     Logo Gray to match     P6     Paint     Sharps Sign to match       Matthews MP03340 Grey Fog, satin     Matthews MP0355     Belize Blue	wii wiater
c Braille painted [MP32071 White Wonder, satin]	Matthews MP10124 Gloomy Grey, satin	M3 Mater
D 1/16" undersize space plate, painted [MP32071 White Wonder, satin]	(P3) Paint Red to match	
E Square graphic painted [Matthews MP12602 Scarlata, satin]	Matthews MP12602 Scarlata, satin       (P4)     Paint       Black to match	M4 Mater
1/14" acrylic plaque, painted [MP32071 White Wonder, satin]. Copy Screenprints to match	Matthews MP33764 Black Indigo, satin	
[Matthews MP00359 Belize Blue, satin]	(P5) Paint White to match	

Side View



Mounting Guidelines (wall) Sign to mount with VHB foam tape and silicone

ISSUE

DATE

REFERENCE SET 02.15.2021



# l/Finishes

terial Painted Acrylic terial Aluminum terial Vinyl terial Thermoform Acrylic

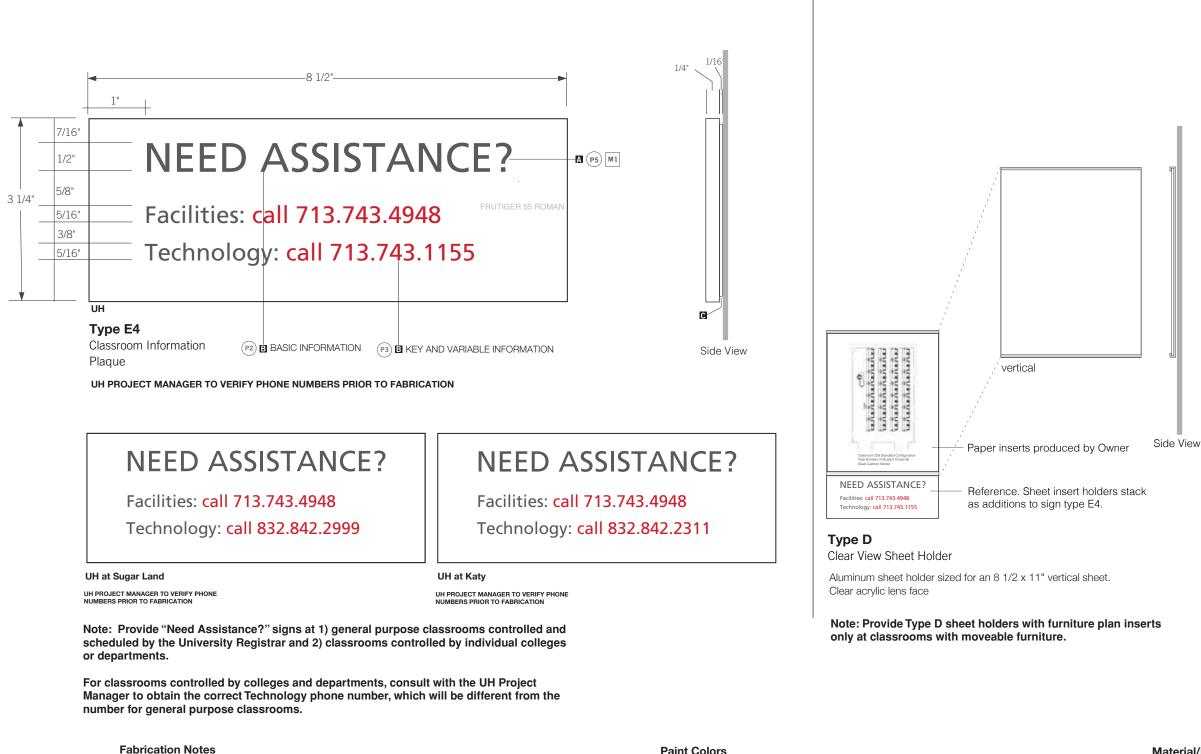


Sheet No.

UNIVERSITY of HOUSTON







### **Paint Colors** (P1) Paint Logo Gray to match A 1/4" acrylic plaque painted [MP32071 White Wonder, satin] Matthews MP03340 Grey Fog, satin **B** Digital applied text - Color Match P2 and P3 as indicated (P2) Paint Dark Gray to match C 1/16" Undersize space plate, painted [MP32071 White Wonder, satin] Matthews MP10124 Gloomy Grey, satin (P3) Red to match Matthews MP12602 Scarlata, satin Paint Black to match Matthews MP33764 Black Indigo, satin

(P5) Paint

White to match

Matthews MP32071 White Wonder, satin

M1 | M2 P М3 M4

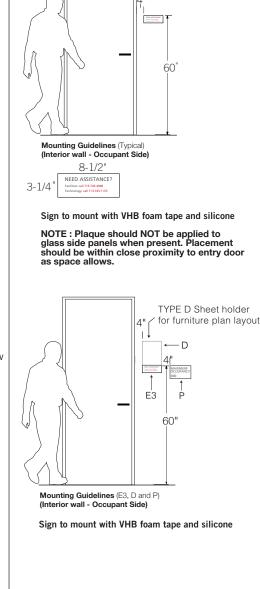






minor desigr

ISSUE	DATE
REFERENCE SET	02.15.2021



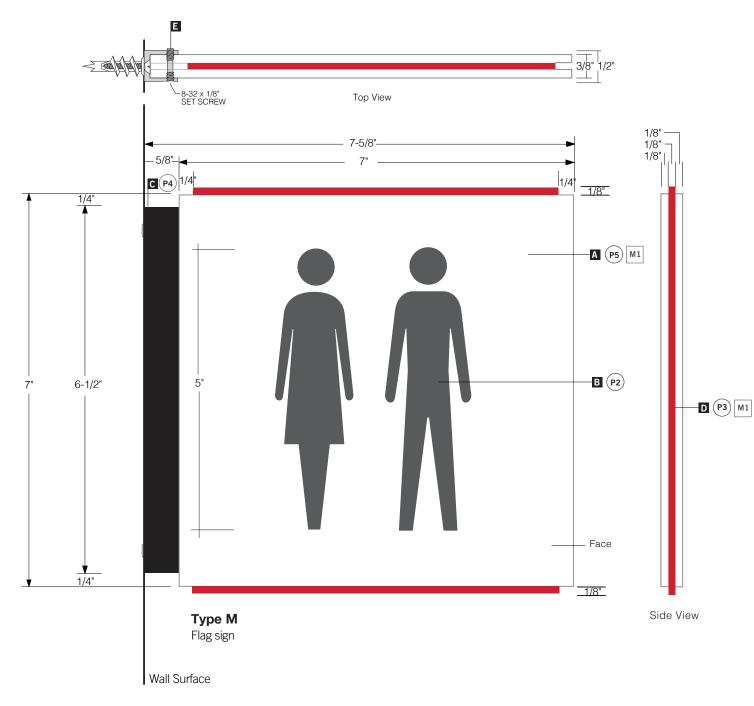
Houston Program Sign of University Interior H


### Material/Finishes

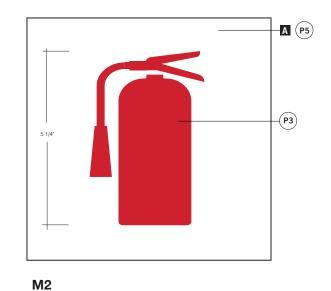
Material	Painted Acrylic
Material	Aluminum
Material	Vinyl
Material	Thermoform Acrylic

Sign Type **E4 Classroom Information** Plaque

Sheet







Matthews MP32071 White Wonder, satin

Face Layout - Alt.

Note: Provide M2 flag signs in close proximity to fire extinguishers located (1) on the normal path of exit travel in public hallways and (2) in laboratories and workshops. M2 flag signs are generally not necessary in electrical and other rooms.

Fabrication Notes	Paint Colors		Mat	teria
<ul> <li>1/8" acrylic plaque, painted [MP32071 White Wonder, satin]</li> <li>Screen printed graphics painted to match indicated colors</li> <li>5/8" aluminum channel painted to match [MP33764 Black Indigo, satin]</li> <li>1/8" acrylic center panel painted to match [MP12602 Scarlata, satin]</li> <li>Sign panels placed in channel and held with set screws</li> </ul>	P1    Paint      P2    Paint      P3    Paint      P4    Paint      P5    Paint	Logo Gray to match Matthews MP03340 Grey Fog, satin Dark Gray to match Matthews MP10124 Gloomy Grey, satin Red to match Matthews MP12602 Scarlata, satin Black to match Matthews MP33764 Black Indigo, satin White to match	M2 M3	] Ma ] Ma ] Ma ] Ma

UNIVERSITY of HOUSTON **design**LAB minor design ISSUE DATE REFERENCE SET 02.15.2021 †ħ 84" University of Houston Interior Sign Program

# rial/Finishes

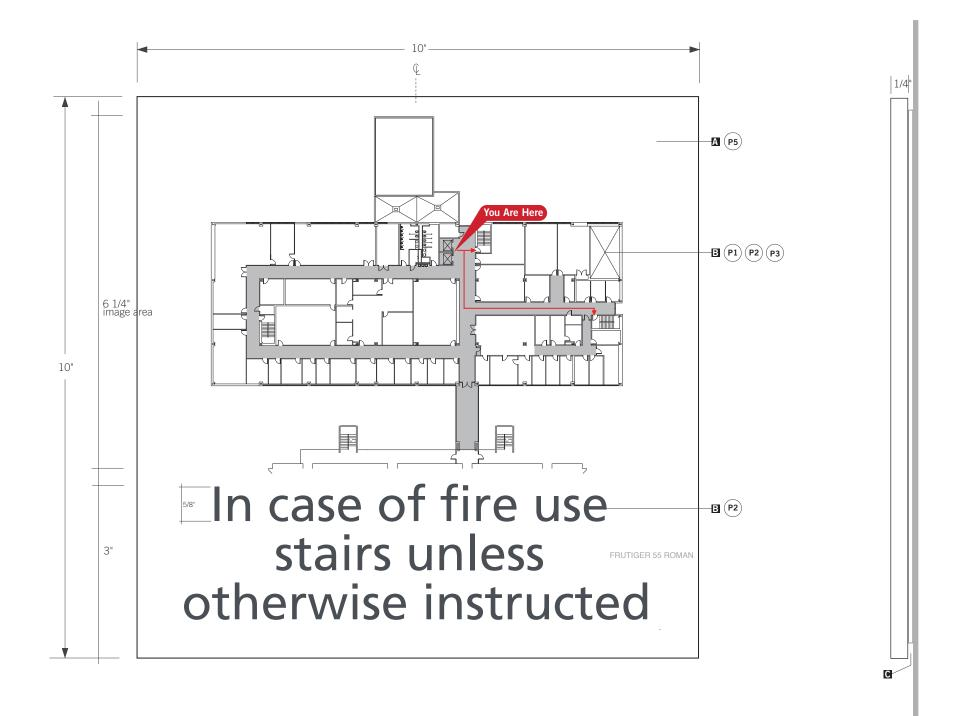
Material Painted Acrylic Material Aluminum Material Vinyl Material Thermoform Acrylic

Mounting Guidelines (wall)

Sign Type M / M1 / M2 Flag Signs

Sheet No.

Ħ



Side View

### **Fabrication Notes** Paint Colors A 1/4" acrylic plaque painted [MP32071 White Wonder, satin] (P1) Paint Logo Gray to match Matthews MP03340 Grey Fog, satin B Screen printed graphics and text [Matthews MP10124 Gloomy Grey, satin] (P2) Paint Dark Gray to match Matthews MP03340 Grey Fog, satin] [Matthews MP12602 Scarlata, satin] Matthews MP10124 Gloomy Grey, satin c 1/16" undersize spacer plate, painted [MP32071 White Wonder, satin] (P3) Red to match Matthews MP12602 Scarlata, satin (P4) Paint Black to match Matthews MP33764 Black Indigo, satin

(P5) Paint

White to match

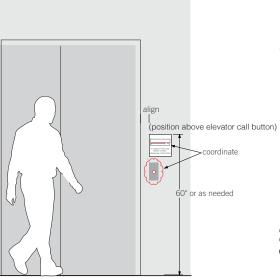
Matthews MP32071 White Wonder, satin

UNIVERSITY of HOUSTON





ISSUE	DATE
REFERENCE SET	02.15.2021



Mounting Guidelines (wall) Sign to mount with VHB foam tape and silicone

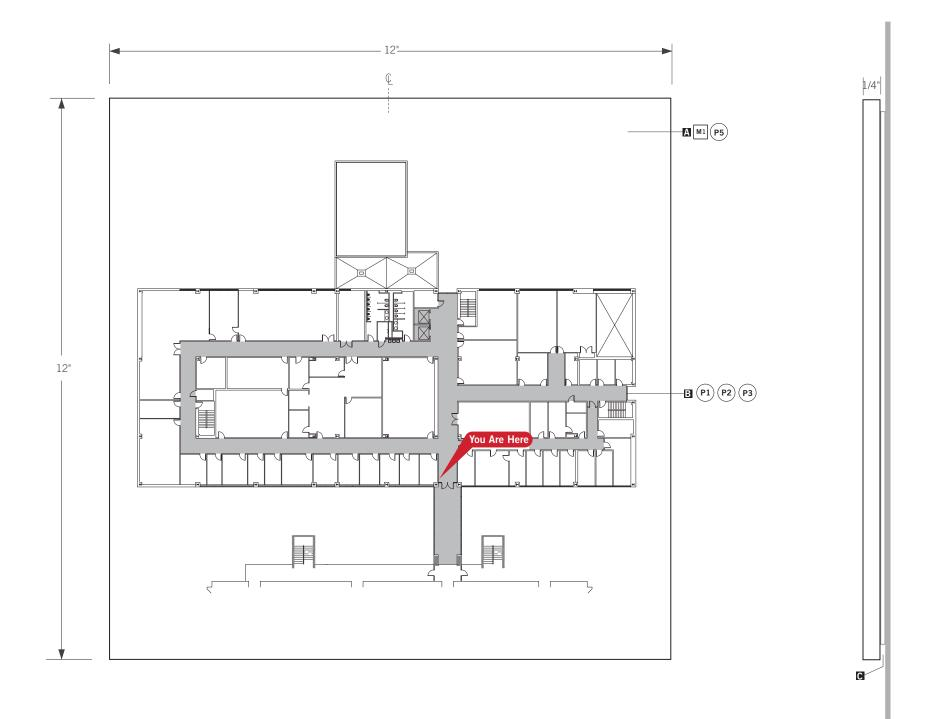


### Material/Finishes

M1 Material Painted Acrylic M2 Material Aluminum M3 Material Vinyl M4 Material Thermoform Acrylic

# Sign Type G Elevator Egress Plaque





Side View

### **Fabrication Notes** Paint Colors (P1) Paint Logo Gray to match A 1/4" acrylic plaque painted [MP32071 White Wonder, satin] Matthews MP03340 Grey Fog, satin B Screen printed graphics and text [Matthews MP10124 Gloomy Grey, satin] (P2) Paint Dark Gray to match Matthews MP03340 Grey Fog, satin] [Matthews MP12602 Scarlata, satin] Matthews MP10124 Gloomy Grey, satin (P3) Paint c 1/16" undersize spacer plate, painted [MP32071 White Wonder, satin] Red to match Matthews MP12602 Scarlata, satin (P4) Paint Black to match Matthews MP33764 Black Indigo, satin

(P5) Paint

White to match

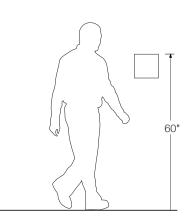
Matthews MP32071 White Wonder, satin

UNIVERSITY of HOUSTON





ISSUE	DATE
REFERENCE SET	02.15.2021

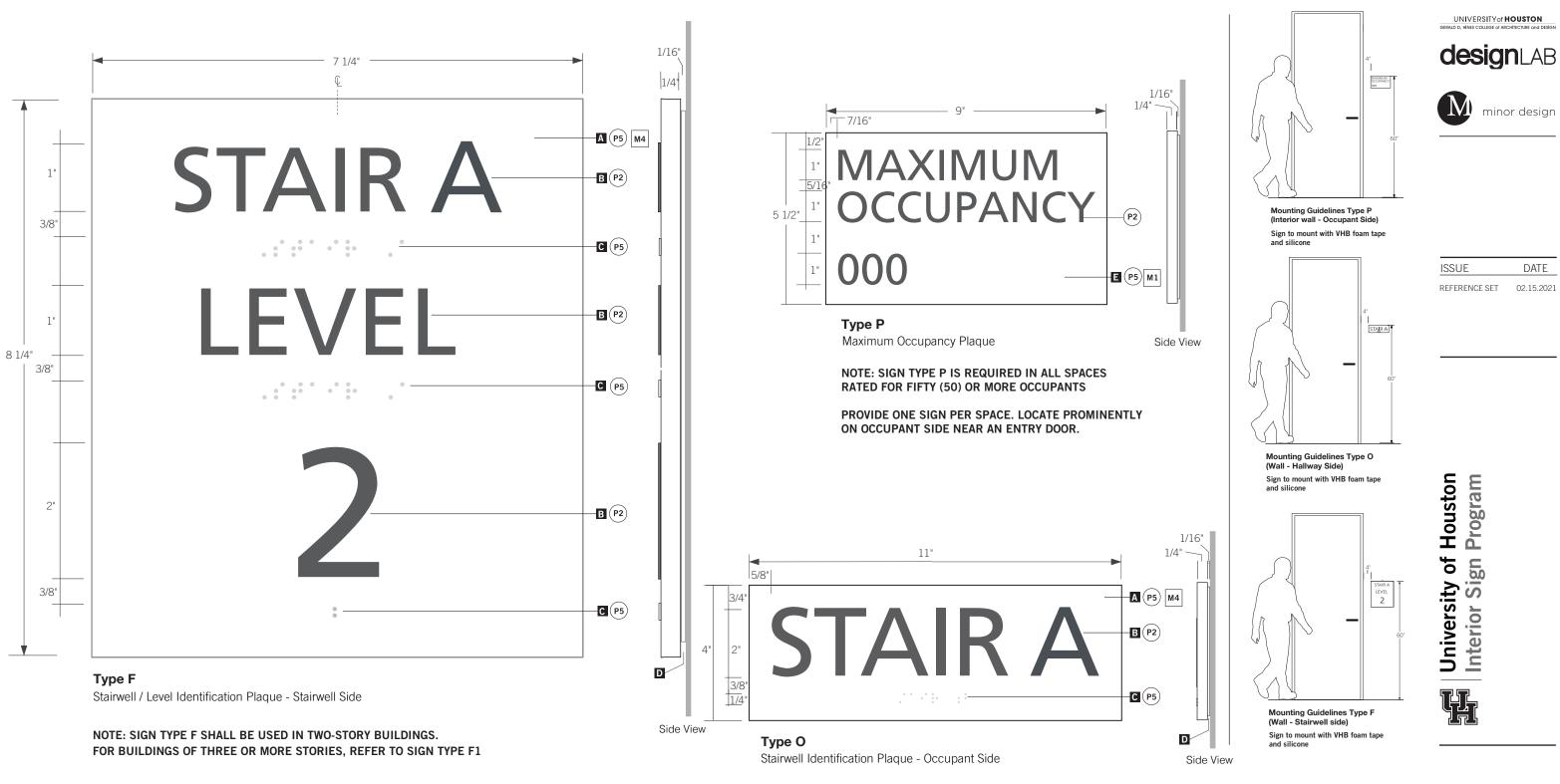


Mounting Guidelines (wall) Sign to mount with VHB foam tape and silicone

### Material/Finishes

M1 Material Painted Acrylic M2 Material Aluminum M3 Material Vinyl M4 Material Thermoform Acrylic University of Houston Interior Sign Program Ħ

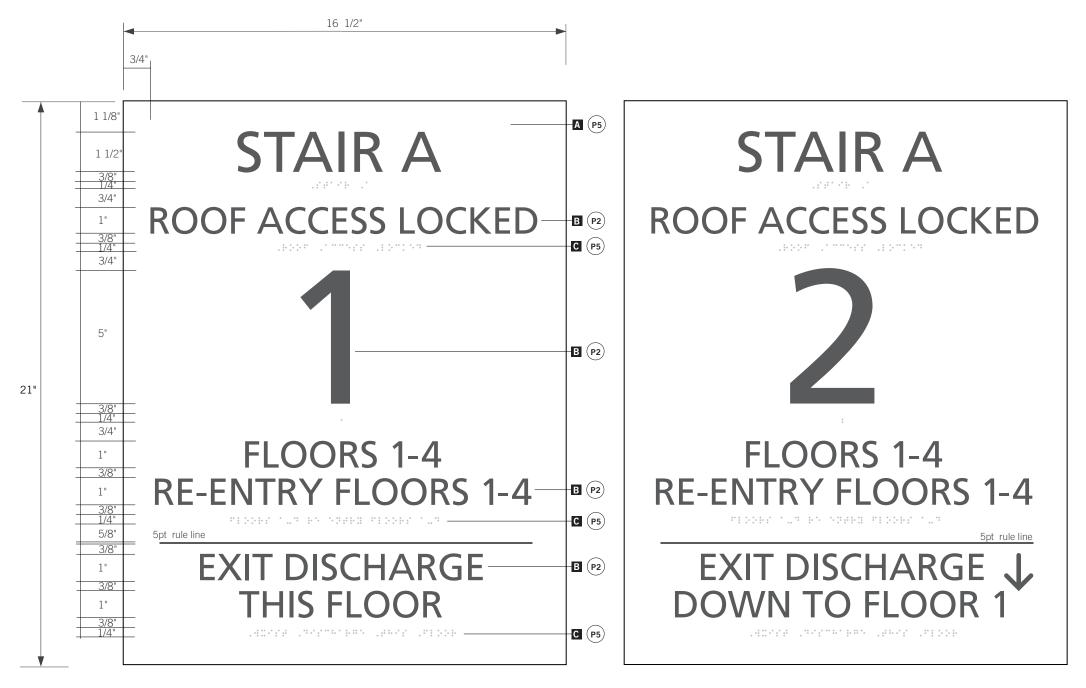
# Sign Type H Egress Plaque



Fabrication Notes	Paint Colors	Material/Finishes
<ul> <li>1/4" Thermoform plaque painted [MP32071 White Wonder, satin]</li> <li>Raised letters, graphics painted [Matthews MP10124 Gloomy Grey, satin]</li> <li>Braille painted [MP32071 White Wonder, satin]</li> <li>1/16" undersize spacer plate, painted [MP32071 White Wonder, satin]</li> <li>1/14" acrylic plaque, painted [MP32071 White Wonder, satin]. Copy Screenprints to match Matthews MP10124 Gloomy Grey, satin]</li> </ul>	P1       Paint       Logo Gray to match Matthews MP03340 Grey Fog, satin         P2       Paint       Dark Gray to match Matthews MP10124 Gloomy Grey, satin         P3       Paint       Red to match Matthews MP12602 Scarlata, satin         P4       Paint       Black to match Matthews MP33764 Black Indigo, satin         P5       Paint       White to match Matthews MP32071 White Wonder, satin	M1MaterialPainted AcrylicM2MaterialAluminumM3MaterialVinylM4MaterialThermoform Acrylic

# Sign Type F / O / P Stairwell Plaques Max Occupancy

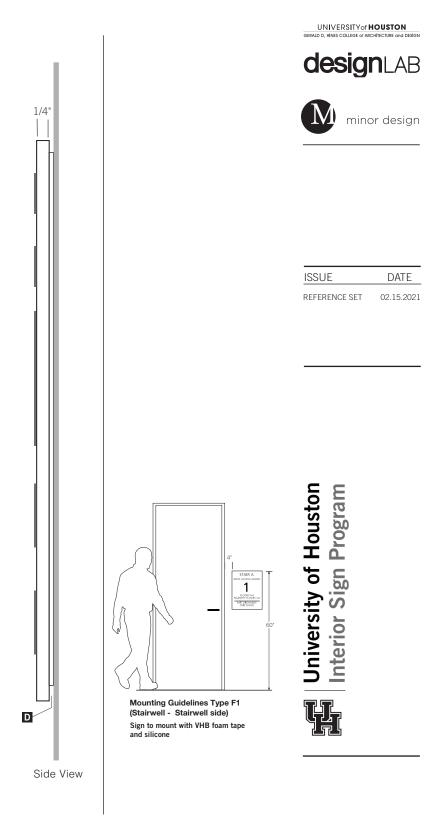




NOTE: SIGN TYPE F1 SHALL BE USED IN BUILDINGS OF THREE OR MORE STORIES. COMPLY WITH NFPA 101, SECTION 7.2.2.5.4.

Fabrication Notes	Paint Colors		Material/Finishes
<ul> <li>A 1/4" Thermoform plaque painted [MP32071 White Wonder, satin] first surface</li> <li>B Raised letters and graphics painted [Matthews MP10124 Gloomy Grey, satin]</li> <li>C Braille painted [MP32071 White Wonder, satin]</li> <li>D 1/16" undersize spacer plate, painted [MP32071 White Wonder, satin]</li> </ul>	P1    Paint      P2    Paint      P3    Paint      P4    Paint      P5    Paint	Logo Gray to match Matthews MP03340 Grey Fog, satin Dark Gray to match Matthews MP10124 Gloomy Grey, satin Red to match Matthews MP12602 Scarlata, satin Black to match Matthews MP33764 Black Indigo, satin White to match	M1MaterialPainted AcrylicM2MaterialAluminumM3MaterialVinylM4MaterialThermoform Acrylic

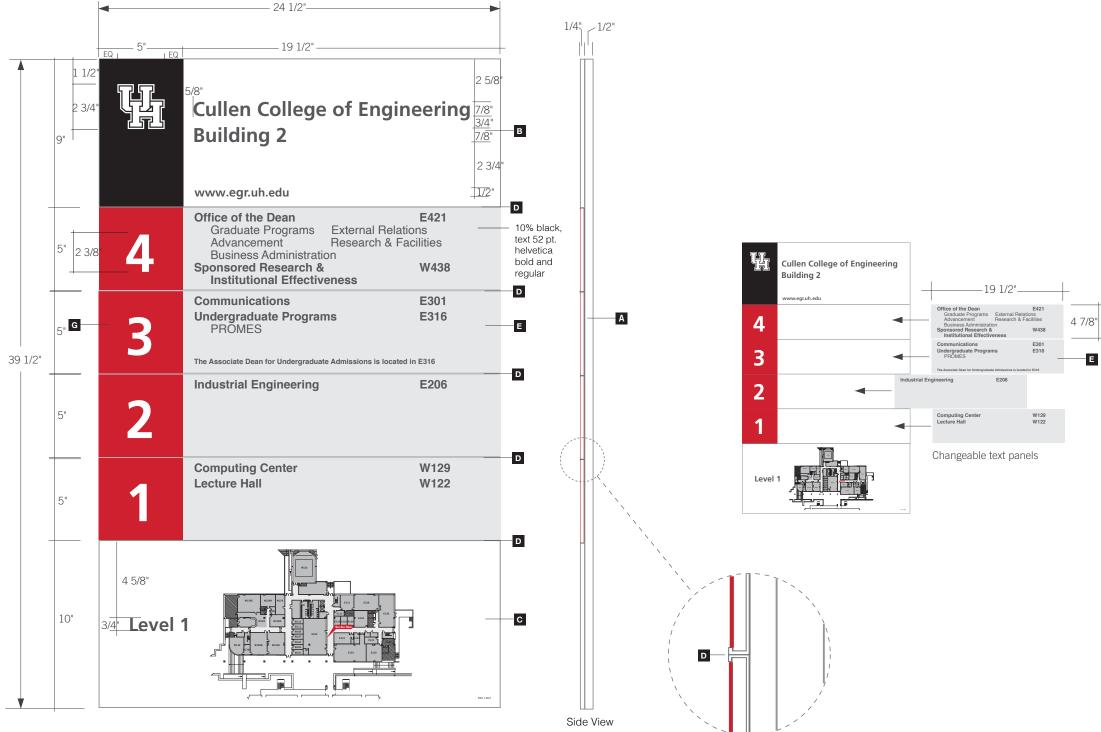
Matthews MP32071 White Wonder, satin



Sign Type **F1** Stairwell Plaque (Stairwell Side) 3 or More Floors

Sheet





SIGN FONT FAMILY - FRUTIGER **CHANGEABLE TEXT PANELS - HELVETICA FAMILY** 

Fabrication Notes	Paint Colors	Material
<ul> <li>1/2" acrylic back panel painted [MP32071 White Wonder, satin]</li> <li>Header, 1/4" acrylic panel painted [MP32071 White Wonder, satin] digital printed panel mounted to acrylic back panel. text prints to match P2 Matthews MP10124 Gloomy Grey, satin</li> <li>Footer, 1/4" acrylic panel painted [MP32071 White Wonder, satin] digital printed panel mounted to acrylic back panel. text prints to match</li> <li>Aluminum channels to house digital inserts - clear anodized finish</li> <li>Digital produced inserts printed on 3/16" (5mm) white PVC panel - [Sintra] Contractor to provide inserts based on Owner/Architect's message schedule</li> </ul>	P1       Paint       Logo Gray to match Matthews MP03340 Grey Fog, satin         P2       Paint       Dark Gray to match Matthews MP10124 Gloomy Grey, satin         P3       Paint       Red to match Matthews MP12602 Scarlata, satin         P4       Paint       Black to match Matthews MP33764 Black Indigo, satin         P5       Paint       White to match Matthews MP32071 White Wonder, satin	M1MateM2MateM3MateM4Mate

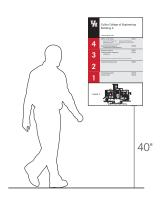
Contractor to provide inserts based on Owner/Architect's message schedule G Painted acrylic sections [Matthews MP12602 Scarlata, satin], White vinyl text

UNIVERSITY of HOUSTON





ISSUE	DATE
REFERENCE SET	02.15.2021



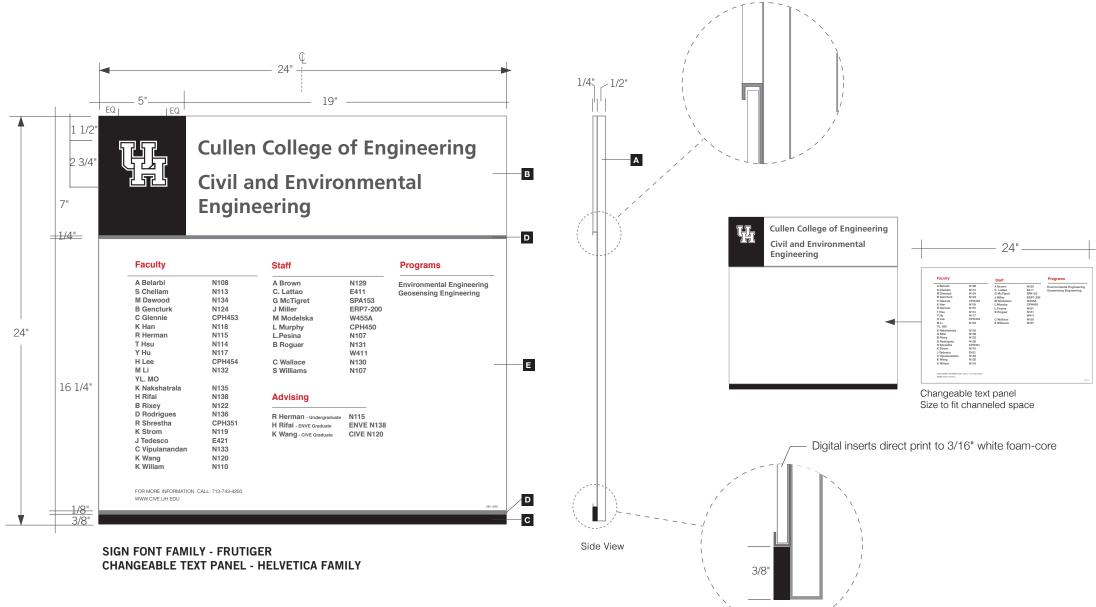
Mounting Guidelines (wall) Sign to pin mount with silicone



### ial/Finishes

aterial Painted Acrylic aterial Aluminum laterial Vinyl laterial Thermoform Acrylic

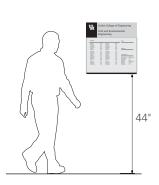
# Sign Type Directory (Building)



Fabrication Notes	Paint Colors	Material/Finishes
<ul> <li>A 1/2" acrylic back panel painted [MP32071 White Wonder, satin]</li> <li>B Header, 1/4" acrylic panel painted [MP32071 White Wonder, satin] digital printed panel mounted to acrylic back panel. text prints to match P2 Matthews MP10124 Gloomy Grey, satin</li> <li>C Acrylic footer band painted [MP33764 Black Indigo, satin]</li> <li>D Aluminum channels to house digital inserts - clear anodized finish</li> <li>E Digital inserts direct print to 3/16" white foam-core Contractor to provide inserts based on Owner/Architect's message schedule</li> </ul>	P1       Paint       Logo Gray to match         Matthews MP03340 Grey Fog, satin       Matthews MP03340 Grey Fog, satin         P2       Paint       Dark Gray to match         P3       Paint       Matthews MP10124 Gloomy Grey, satin         P3       Paint       Red to match         P4       Paint       Black to match         P5       Paint       White to match         Matthews MP32071 White Wonder, satin       Matthews MP32071 White Wonder, satin	M1MaterialPainted AcrylicM2MaterialAluminumM3MaterialVinylM4MaterialThermoform Acrylic



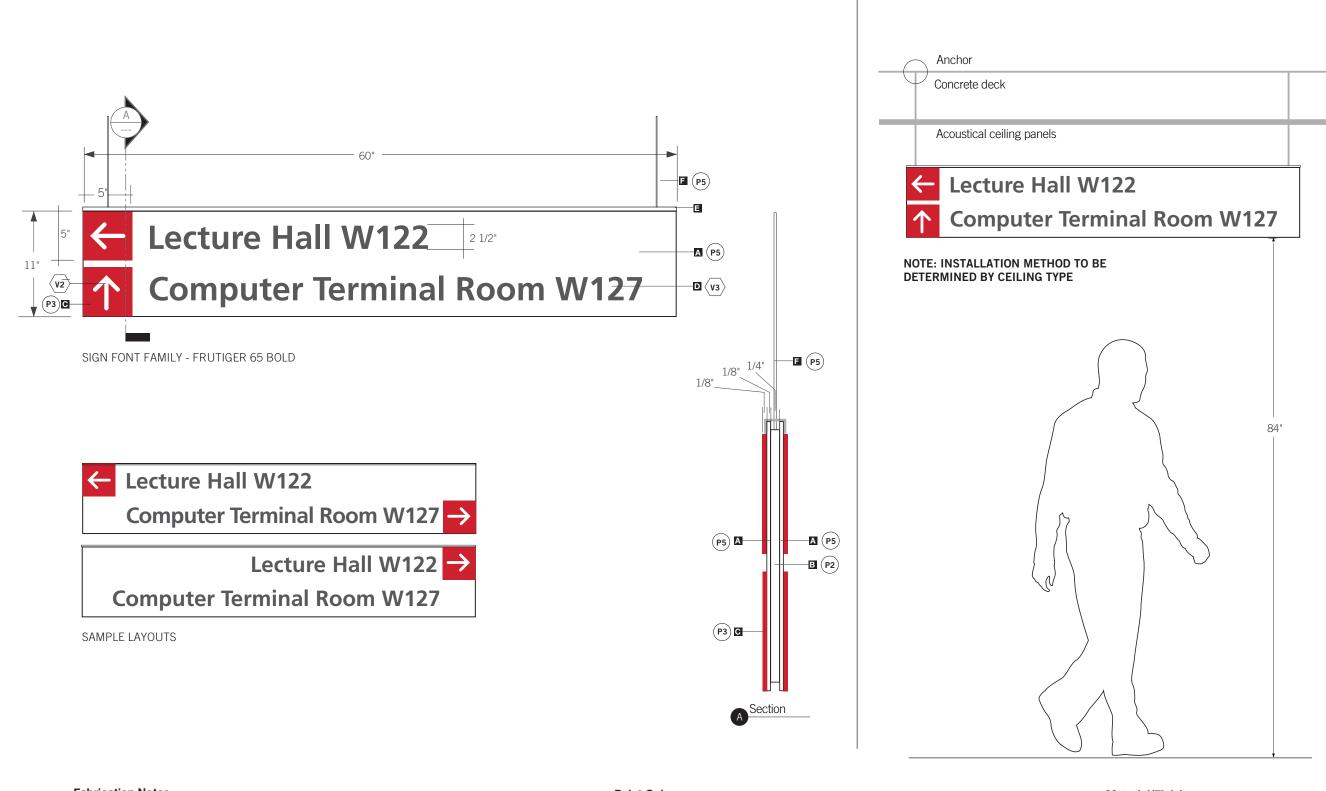




Mounting Guidelines (wall) Sign to pin mount with silicone

# University of Houston Interior Sign Program Ħ

Sign Type Directory (Department)



### **Fabrication Notes Paint Colors** (P1) Paint Logo Gray to match A 1/8" acrylic panels painted [MP32071 White Wonder, satin]. Panels double sided. M1 Matthews MP03340 Grey Fog, satin B 1/4" thick acrylic center panel, edges painted [MP32071 White Wonder, satin] M2 (P2) Paint Dark Gray to match c 1/8" thick acrylic square painted [Matthews MP12602 Scarlata, satin] Matthews MP10124 Gloomy Grey, satin М3 (P3) Red to match D Vinyl text, 3M 220 Series Dark Grey M4 Matthews MP12602 Scarlata, satin E 1/2" aluminum U channel for structure painted [MP32071 White Wonder, satin] (P4) Black to match F Mounting rod painted [MP32071 White Wonder, satin] Matthews MP33764 Black Indigo, satin (P5) Paint White to match

Matthews MP32071 White Wonder, satin

UNIVERSITY of HOUSTON





minor design

ISSUE	DATE
REFERENCE SET	02.15.2021



# Sign Type

Wayfinding Panel (Suspended)

Sheet No.



### Material/Finishes

Material	Painted Acrylic
Material	Aluminum
Material	Vinyl
Material	Thermoform Acrylic

# <sup>3/4"</sup> PLEASE KEEP DOORS CLOSED **FACULTY ONLY** Hours 8 am to 5 pm

FRUTIGER 65 BOLD

NOTE: REPRESENTATIVE EXAMPLES SHOWN. APPLICATIONS WILL DICTATE SIZE AND COLOR DECISIONS. DEFAULT COLOR WHITE. **GLASS APPLICATIONS TO BE WHITE** 

Fabrication Notes	Paint Colors	Material/Fi
Vinyl applied first surface [3M 220 Series]	P1       Paint       Logo Gray to match         Matthews MP03340 Grey Fog, satin         P2       Paint         Dark Gray to match         Matthews MP10124 Gloomy Grey, satin         P3       Paint         Red to match         Matthews MP12602 Scarlata, satin         P4       Paint         Black to match         Matthews MP33764 Black Indigo, satin         (P5)       Paint	M1MateriaM2MateriaM3MateriaM4Materia
	Matthews MP32071 White Wonder, satin	

UNIVERSITY of HOUSTON





M minor design

ISSUE	DATE
REFERENCE SET	02.15.2021



### inishes

al Painted Acrylic al Aluminum al Vinyl al Thermoform Acrylic Sign Type Κ Miscellaneous Vinyl

# 8" Aluminum LEED Certified building plaque. Available through greenplaque.com. Locate plaque in the public lobby of the building.

BRUSHED ALUMINUM PLAQUE - CLEAR COATED USGBC PROJECT NUMBER REQUIRED TO PURCHASE.

Brushed aluminum plaque machined from solid aluminum sheet stock composed of up to 85% recycled material. Stud-screw mounting and a mounting template is included.

# https://www.greenplaque.com



Type N

Fabrication Notes Type PA1-Acrylic

A Acrylic plaque, 3/16" thick, edges gently beveled edges,

painted white. P5, [MP32071 White Wonder, satin]

**D** Font - Helvetica Neue Bold, Bold Italic Light, Light Italic

C Mounts to surface with VHB tape and silicone

B Screen printed text, gray. P2 [MP10124 Gloomy Grey, satin]

1" 13/16" Rachel Hecker USA, 1958 3 3/8" Tailgate 1991 (P5) M1 A Acrylic on birch panels Gift of Bill and Stephanie Smith Helvetica Neue Light 24pt Public Art 7/16" \_University of Houston System 7/16" PA1 - Acrylic **Rachel Hecker** USA, 1958 Tailgate 1991 Acrylic on birch panels Gift of Location to be confirmed by University Architect. Bill and Stephanie Smith А Public Art University of Houston System PA2 - Stainless Steel Fabrication Notes Type PA2-Stainless Steel

60"

A Stainless steel plate, 1/8" thick, etched and infill white

<sup>B</sup> Pin mount with silicone and VHB tape to surface

Plate finish, light non-directional finish. Eased edges

C Font - Helvetica Neue Bold, Bold Italic Light, Light Italic

- 48"-

Mounting Guidelines

Display in the main lobby near entry doors approximately 48" from vestibule

### **Paint Colors** (P1) Paint Logo Gray to match Matthews MP03340 Grey Fog, sat (P2) Paint Dark Gray to match Matthews MP10124 Gloomy Grey Red to match Matthews MP12602 Scarlata, sat Black to match Matthews MP33764 Black Indigo, satin (P5) Paint White to match Matthews MP32071 White Wonder, satin

UNIVERSITY of HOUSTON





M minor design

ISSUE	DATE
REFERENCE SET	02.15.2021

Choice of material and location of sign to be determined in consultation with Public Art of the University of Houston System. Message to be provided by PAUHS

6"




Program University of Houston Sign Interior 

### Material/Finishes

atin	M1	Material	Painted Acrylic
1111	M2	Material	Aluminum
y, satin	М3	Material	Vinyl
tin	M4	Material	Thermoform Acrylic







UNIVERSITY of HOUSTON



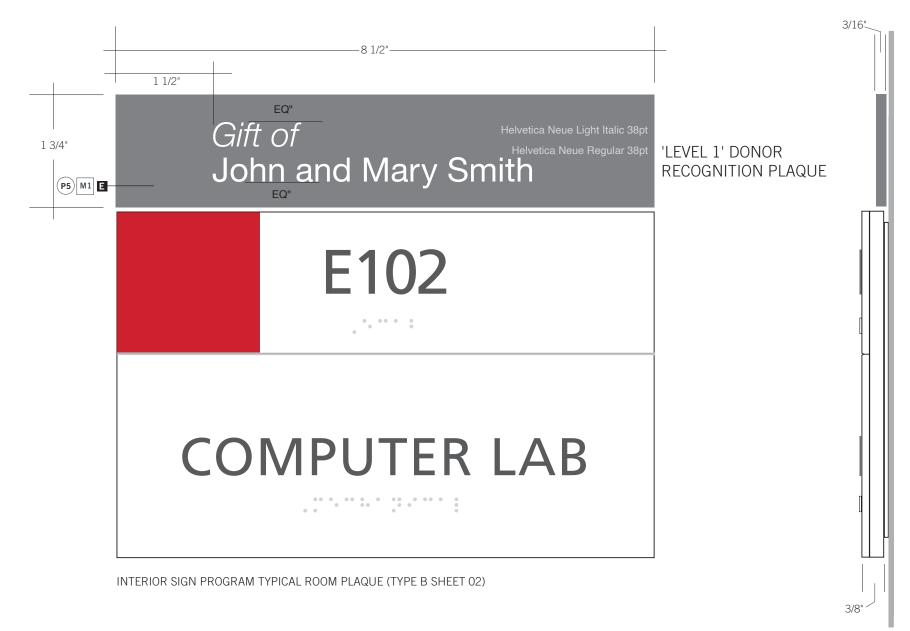


ISSUE	DATE
REFERENCE SET	02.15.2021

William Smith William Smith William Smith	William Smith William Smith William Smith William Smith	Willam Smith	
William Smith William Smith	William Smith William Smith		
William Smith	William Smith	William Smith	1
		William Smith	1

University of Houston Interior Sign Program H

# Sign Family Donor Recognition



Side View

Fabrication Notes	Paint Colors	Material/Finishes
<ul> <li>3/16" thick painted acrylic plaque. Plaque painted P2 [MP10124 Gloomy Grey, satin]</li> <li>Screen printed text, to match white. P5, [MP32071 White Wonder, satin]</li> <li>Font - Helvetica Neue Regular, Light Italic</li> </ul>	P1       Paint       Logo Gray to match         Matthews MP03340 Grey Fog, satin         P2       Paint         Dark Gray to match         Matthews MP10124 Gloomy Grey, satin	M1     Material     Painted Acrylic       M2     Material     Aluminum       M3     Material     Vinyl
Silicone and VHB tape to wall	P3 Paint Red to match Matthews MP12602 Scarlata, satin P4 Paint Black to match Matthews MP33764 Black Indigo, satin	M4 Material Thermoform Acrylic
	P5 Paint White to match	

Matthews MP32071 White Wonder, satin

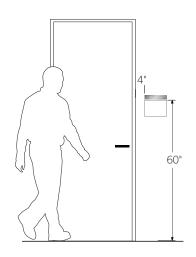
UNIVERSITY of HOUSTON





minor design

ISSUE	DATE
REFERENCE SET	02.15.2021

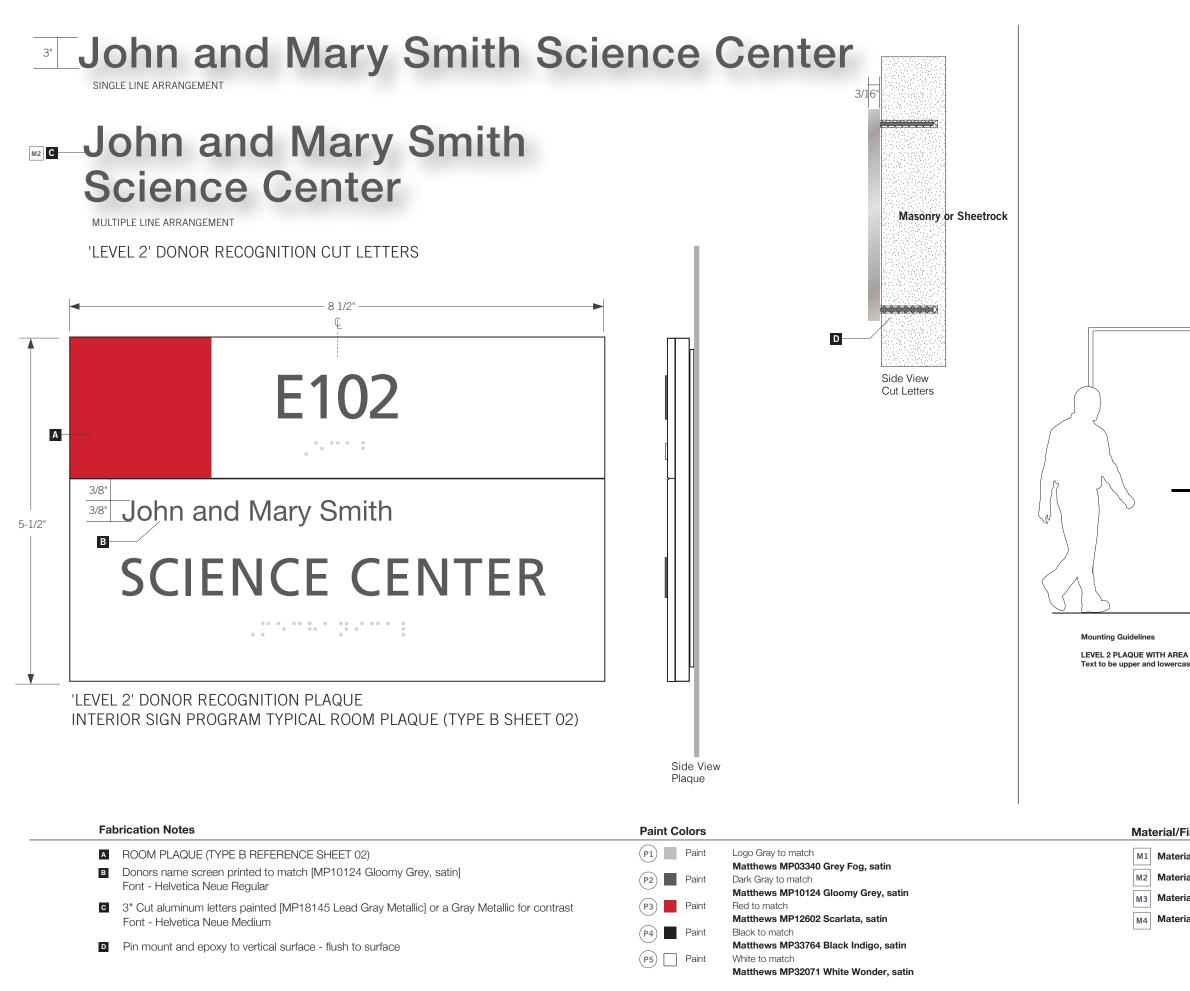


Mounting Guidelines (wall)

'Level 1' Donor recognition plaque located above standard Type B sign. Sign to mount with VHB foam tape and silicone

University of Houston Interior Sign Program H

Sign Type **R1** Donor Recognition Plaque



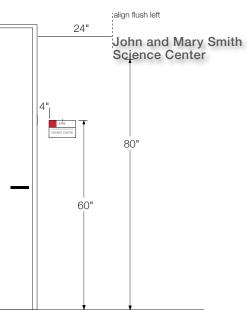
UNIVERSITY of HOUSTON





M minor design

ISSUE	DATE
REFERENCE SET	02.15.2021




LEVEL 2 PLAQUE WITH AREA RECOGNITION CUT LETTERS



### Material/Finishes

Material	Painted Acrylic
Material	Aluminum
Material	Vinyl
Material	Thermoform Acrylic

Sign Type **R2** Donor Recognition Plaque and Cut Letters



UNIVERSITY of HOUSTON






minor design

ISSUE	DATE
REFERENCE SET	02.15.2021



# Sign Type **R3** Tribute and Recognition Plaques





# GRID AND PANEL CONFIGURATIONS ARE CUSTOMIZABLE TO REQUIRED LISTING CATEGORIES AND SPECIFIC NAME LISTINGS. ILLUSTRATIVE EXAMPLE SHOWN

Fabrication Notes	Paint Colors		Materi
A 1/4" acrylic panels with 1/8" square channels between panel. Channels created by spaced application of face panels to backer panel. Panels painted [MP32071 White Wonder, satin]	P1 Paint	Logo Gray to match Matthews MP03340 Grey Fog, satin	M1 <b>M</b>
B Header text cut aluminum letters 3/16" thick, painted [MP10124 Gloomy Grey] Font - Helvetica Neue Medium	P2 Paint	Dark Gray to match Matthews MP10124 Gloomy Grey, satin Red to match	M2 <b>N</b> M3 <b>N</b>
C Donor listings screen printed to match [MP10124 Gloomy Grey] Font - Helvetica Neue Regular	(P4) Paint	Matthews MP12602 Scarlata, satin Black to match	M4 N
D 1/2" acrylic backer panel painted face and edges [MP32071 White Wonder, satin]	P5 Paint	Matthews MP33764 Black Indigo, satin White to match	
E Sign unit mounts to wall with studs and silicone		Matthews MP32071 White Wonder, satin	

UNIVERSITY of HOUSTON





ISSUE	DATE
REFERENCE SET	02.15.2021





Sheet No.



-	
S	
inted Acrylic	
•	

Side View

terial/Finishes Material Pai

Material Aluminum Material Vinyl

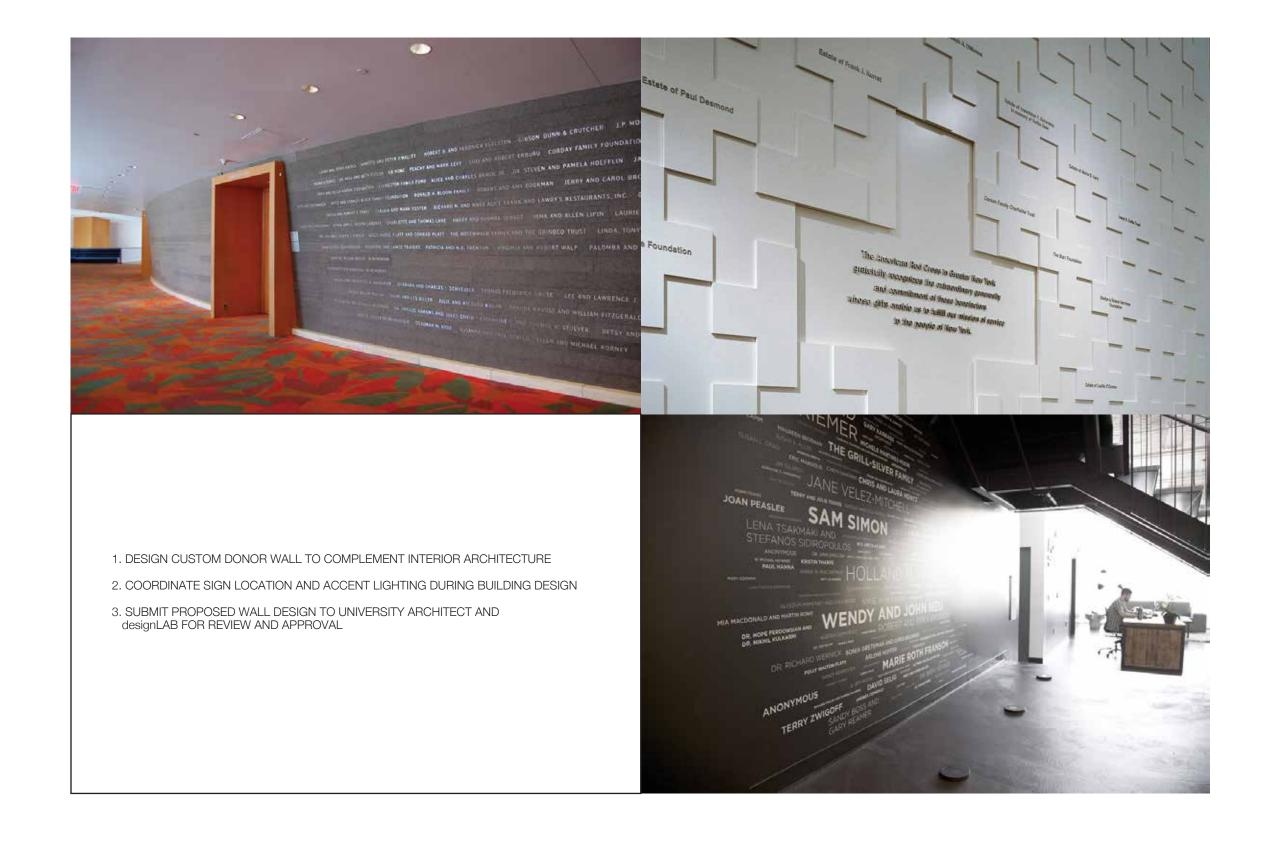
(P5) M1 A-

(P5) M1 D

E

Material Thermoform Acrylic

20



UNIVERSITY of HOUSTON GERALD D. HINES COLLEGE OF ARCHITECTURE and DEC





ISSUE	DATE
REFERENCE SET	02.15.2021



Sign Type **R5** Custom Donor Wall Sheet No. 21 PAGE INTENTIONALLY LEFT BLANK