oject: UH	Campus Stan	dard								selı	JX
e: Fixtu	ıre			Qty:							
aturn C	utoff 2 LEI		THE PARTY WITH		,						
er Code:	SAC2L -		_1		40 - 14	- <u>BK</u>		- CN1963	303 <u>-</u>		
SAC2L	Series	SAC2L Saturn 2 C LED		ler Code:	Series	- Height	Finish	- <u>Ор</u>	tions		
	Optics	R1 Type I	R2 Type II	R3 Type III	R3W Type III (Wide)	R4 Type IV	R5R Type V (Round)	R5S Type V (Square)	R5Q Type V (Rectangular)		
1	Mounting	1 Single									
	Light Engine	5G450 39W/4352I	5G700 m 62W/653	5G105 7lm 94W/910							
40	ССТ	40 4000K, 90	CRI								
14	Power Cord Length	14 14'									l
DV.	Finish	BK Black									
ВК	Voltage	120 120V	208 208V	240 240V	277 277V						
DN											
	Custom	SAC2L,						*F '.		'	í
N196303	Custom	CN2050	Option - As h twist-lock	HS* House Side (180°)	e Shield		,	to light fixture to a building. (e only—restricted s located close Compatible with I, III, and IV only.		

IP65 ROHS UNION MADE

WET!

5 YEAR (LED WARRANTY)

ida

Date:

Project: UH	Campus Star	ndard		selux
Type: Pole			Qty:	
	ipered Alu	ıminum Pole		
Order Code:	AT535188 - 13	<u>BK - BC - HB - CN226590</u> -	·	
AT535188	Series	AT535188 5"-3"/-" Round Tapered Aluminum Pole		
13	Height	13 13'		
ВК	Finish	BK Black		
ВС	Base Cover	BC Aluminum Base Cover		
НВ	Custom	Hinged Pole		
CN226590	Custom	CN226590 Project Specific Base Cover for University of Houston Campus	Standard	
	Option	REC GFCI Receptacle with Weatherproof Cover		
	Option	PC Photocell PC - CN205065		
	Option	2BBA24* 24" Breakaway Banner Arms	* For limited use only - restricted to light poles along campus roads and along combined fire lanes/pedestrian ways. The addition of banner arms requires approval of the University Architect and the Division of University Marketing and Communications. Only two banner arms (one banner) are permitted on a pole.	
Product Modif	fications equirements for review by f			Approvals

IP65 ROHS UNION MADE

5 LEDWARRANTY

ida

NRTL WET!

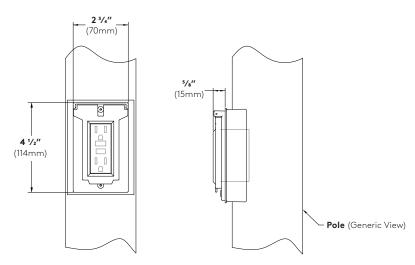
Date:



Optional Accessories

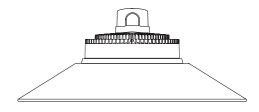
GFCI Receptacle (REC)

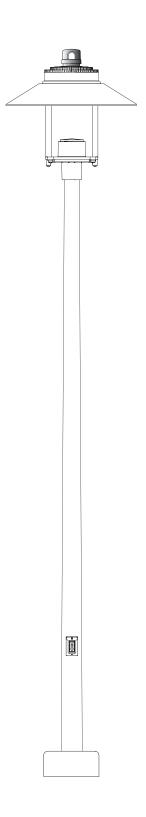
120V 15A GFCI duplex receptacle with weather-proof, self-closing cover; located 36" (915mm) from base of pole, inline with handhole. Receptacle is intended only for portable tools or other portable equipment to be connected to outlet only when attended by operating personnel.



Cover show in closed position

Photocell (PC) - CN205065

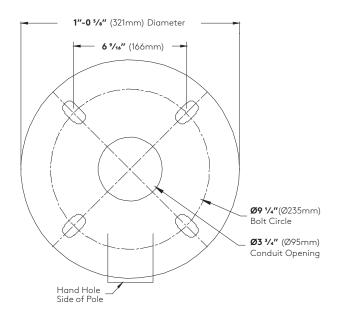




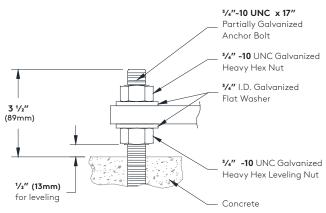


Bolt Circle

Use caution when setting anchor bolts. Bolts must be vertically straight and centered on dimensions shown.



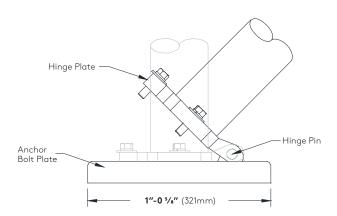
Anchor Bolt Detail



Bolt Circle Details (not to scale)

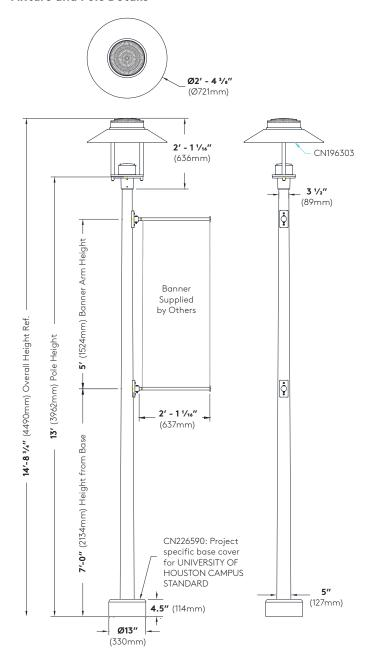
Both Circle Poles 0.5/4" circle
Pole = 0.5-3 1/2" taper
Bolt Circle = 0.9 1/4"
Conduit Hole = 0.3 1/4"
For Standard Anchor Bolt = 0.5/4"-17"
Anchor Bolt Projection = 3.1/2"

Anchor Bolt Hinge Plate Detail

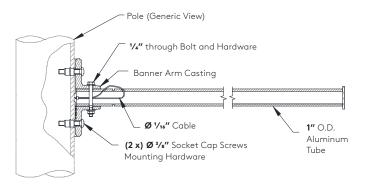




Fixture and Pole Details



Breakaway Banner Arm Detail



Note: Base cover shall rest directly on top of concrete footing and fully cover anchoring hardware. Adjust leveling nuts and trim excess anchor bolt projection as required.