









UNIVERSITY OF HOUSTON

INTERIOR SIGN PROGRAM

DESIGN GUIDELINES

Update **v.8** 04.10.2024

Creation Dates v.1 01.14.14 v.2 10.31.17 v.3 01.15.18

v.4 05.07.19 **v.5** 10.22.19 **v.6** 06.05.20

v.7 02.15.21

Sheet #	Туре	Description
00.1	-	Updates to Guidelines
00.2	-	General Notes - Colors / Materials / Type / Symbol
00.3	-	General Notes - Fabrication and Installation Notes
00.4	-	Sign Family - Types A through E
00.5	-	Sign Family - Types F through K
00.6	-	Sign Family - Types L through O
00.7	-	Sign Family - Gray Accent Option

WAYFINDING SIGNAGE

Sheet #	Туре	Description	Sheet #	Туре	Description	
01	Α	Room Plaque - Flexible Name Insert (typical with red accent)	20 20	L2 L3	Wayfinding Panel - (Wall Mount, Large) Wayfinding Panel -	
02	Α	Room Plaque - Alternative with Gray Accent	20	L3	(Max. 5 Listings - Wall Mount)	
03	В	Room Plaque - Permanent Use Space	04	М	Flag Sign (Restrooms)	
04	Č	Number Plaque	21 21	M1	Flag Sign (AED Equipment)	
04	Ď	Clear View Sheet Holders	21	M2	Flag Sign (Fire Extinguisher)	
05	Ē	Restroom Plaque	22	N	Assistive Listening Plaque	
05	Ē1	All Gender Restroom Plague	22	IN	(Classroom Side)	
05	E2	Mothers Room Plague	23	0	Need Assistance Plague	
05	E3	Sharps Disposal Plague	23	•	(Classroom Side)	
06	E4	Elevator Cab Interior Identification Plaque			(Glassiosiii Glas)	
07	E5	Elevator Identification Plague				
07	E6	Elevator Jamb Floor Level Identification	PUBLIC	ART		
08	F	Stairwell Identification Plaque - Occupant Side	Sheet #	Type	Description	
08	F1	Stairwell Plague - Stairwell Side			· · · · · · · · · · · · · · · · · · ·	
		(2 stories or less)	24	PA1	Public Art Plaque - Acrylic	
09	F2	Stairwell Plaque - Stairwell Side	24	PA2	Public Art Plaque - Stainless Steel	
		(3 stories or more)				
10	F3	Èlevator Egress Plaque Hallway Egress Plaque		DONOR		
11	F4			Sheet # Type Description		
12	F5	Maximum Occupancy Plaque		туре	Description	
12	F6	Area of Refuge Plaque - Occupant Side	25		Typo B Sign Family	
13	G	Miscellaneous Vinyl	26	- R1	Type R Sign Family Recognition Plague	
14	J	Directory (Building - Typical at Entrance and Elevators)	27	R2	Recognition Cut Letters	
15	J1	Directory (Department)	28	R3	Tribute Plaque	
16	K	Suite Entry Vinyl	29	R4	Group Donor Plaque	
17	K 1	Suite Identification Plaque (Multi-Tenant)	30	R5	Standard Donor Wall	
18	K2	Reception Wall Type	31	R6	Donor Story Plague	
19	L	Wayfinding Panel (Suspended)	01	110	Donor Story Flaque	
20	L1	Wayfinding Panel - (Wall Mount, Small)				

UNIVERSITY of HOUSTON

UH Interior Sign Program V.8

04.10.2024

Global

UPDATES IN v.8

Title block update

Dimensions verified and adjusted

Fabrication notes revised for clarity

Replaced UH wordmark with University name in Helvetica

designLAB



ISSUE	DATE
REFERENCE SET	04.10.2024
-	



Updates to **Guidelines**

Sheet

06.05.2020

UH Interior Sign Program V.6

Global

Title blocks update Drawing Set reorganized and sheet numbering updated Thermoform acrylic added to material specifications

UH logo lockup updated **Cover Sheet updated**

UPDATES IN v.6

Sheet 00

New sign types added to Index New project symbols added to library Project colors and materials updated Sign index update General notes edited

Sheet 01

Fabrication notes updated Plaque thickness adjusted

Sheet 02

Fabrication notes updated Plaque thickness adjusted

Sheet 03

Fabrication notes updated Type C dimensions updated Installation configurations expanded

Sheet 04

Fabrication notes updated Type E1 Sharps Disposal fabrication detailed

Sheet 05

Fabrication notes updated Type E3 General Purpose Classroom plaque detailed

Sheet 06

Fabrication notes updated Type M1 AED Flag and M2 Fire Extinguisher Flag added

Sheet 07

Fabrication notes updated

Sheet 08

Fabrication notes updated

Sheet 09

Fabrication notes updated Type F Stairwell and P Occupancy updated and added

Sheet 10

Fabrication notes updated Type F1 Stairwell plaque added

Sheet 11

Fabrication notes updated Type F1 Stairwell plaque added

Sheet 12

Fabrication notes updated

Sheet 13

Fabrication notes updated

Sheet 14

Fabrication notes updated

UH Interior Sign Program V.7 02.15.2021

UPDATES IN v.7

Global

Title blocks update Verified and adjusted dimensions Fabrication Notes revised for clarity

Cover Sheet updated

Sheet 00

Updated General Notes

Sheet 04

Added Note: Provide Sharps signs on the first floor of every building at each public Men's restroom, each public Women's restroom, and each public All Gender restroom.

Sheet 05

Added Note: Provide Need Assistance signs at general purpose classrooms controlled and scheduled by the University Registrar and also at classrooms controlled by individual colleges or departments. For classrooms controlled by colleges and departments, consult with the UH Project Manager to obtain the correct Technology phone number, which will be different from the number for general purpose classrooms.

Added Note: Provide Type D sheet holders only at classrooms with moveable furniture.

Sheet 06

Added Note: Provide M2 flag signs in close proximity to fire extinguishers located (1) on the normal path of exit travel in public hallways and (2) in laboratories and workshops. M2 flag signs are generally not necessary in electrical and other rooms.

Sheet 10

Updated Note

Sheet 15

Added LEED Certification Plaque Added Public Art Plaques (PA Series)

Sheets 16 - 21

Incorporated Interior Donor Signage (R Series)

General Notes Colors / Materials /

Type / Symbols

UNIVERSITY of HOUSTON



PROJECT SYMBOLS

UNIVERSITY OF HOUSTON

















Electronic logo files provided by Owner. Request vector file through UH Branding at www.uh.edu/marcom/requests/logo/

PROJECT TYPE STYLES

Frutiger 55 Roman

abcdefghijklmnopgrstuvwxyz **ABCDEFGHIJKLMNOPQRSTUVWXYZ** 1234567890

Frutiger 65 Bold

abcdefghijklmnopgrstuvwxyz **ABCDEFGHIJKLMNOPQRSTUVWXYZ** 1234567890

ADA Tactile Compliant Purchase Fonts from www.linotype.com Helvetica Neue Medium

abcdefghijklmnopgrstuvwxyz **ABCDEFGHIJKLMNOPQRSTUVWXYZ** 1234567890

Helvetica Neue Bold

abcdefghijklmnopgrstuvwxyz **ABCDEFGHIJKLMNOPQRSTUVWXYZ** 1234567890

Helvetica Neue Regular

abcdefghijklmnopgrstuvwxyz **ABCDEFGHIJKLMNOPQRSTUVWXYZ** 1234567890

Helvetica Neue Light abcdefghijklmnopgrstuvwxyz ABCDEFGHIJKLMNOPQRSTUVWXYZ 1234567890

PROJECT COLORS, MATERIALS AND FINISHES

Paint Colors

Light Gray to match Matthews MP03340 Grey Fog, satin

Dark Gray to match Matthews MP10124 Gloomy Grey, satin

Red to match Matthews MP12602 Scarlata, satin

Black to match Matthews MP33764 Black Indigo, satin

White to match Matthews MP32071 White Wonder, satin

Blue to match Matthews MP00359 Belize Blue, satin

Grey Metallic to match Matthews MP18145 Lead Grey Metallic

All specified colors are from the Matthews Paint System (MP) and are the basis of design for UH interior signage standards. A fabricator may substitute a matching color from another manufacturer's paint system only with Facilities Planning approval.

Pantone (PMS) or RAL colors are NOT equivalent and their use for interior signage is NOT approved, except for digital graphics such as fire egress floor plans.

Material

M1 Painted Acrylic

M2 Aluminum

M3 Vinyl

M4 Thermoform Acrylic

M5 Stainless Steel

Vinyl Colors

⟨v₁⟩ Vinyl

Black to match 3M Series 220 Black

⟨v₂⟩ Vinyl

White to match 3M Series 220 White

 $\langle v_3 \rangle$ Vinyl

Gray to match

3M Series 220 Dark Grey

00.2

Fabrication and Installation

GENERAL NOTES FOR FABRICATION AND INSTALLATION

THESE DESIGN GUIDELINES REPRESENT DESIGN INTENT ONLY AND INDICATE THE OWNER'S INTENTIONS FOR PRODUCT SIZES, MATERIALS, FINISHES, AND INSTALLATION. THE CONTRACTOR IS REQUIRED TO PROVIDE SHOP DRAWINGS AND DETAILS FOR EACH SIGN TYPE AND, WHERE NECESSARY, TO PROVIDE DETAILED DRAWINGS STAMPED BY A LICENSED ENGINEER. SHOP DRAWINGS MUST BE APPROVED BY OWNER AND ARCHITECT/DESIGNER BEFORE FABRICATION.

- 1. Written dimensions have precedence over scaled dimensions. Notify Owner of any variations from the dimensions, materials, and conditions shown by these drawings prior to execution of any work.
- 2. Sign copy in these Design Guidelines is representative and is subject to change. Refer to final approved message schedule for final copy on all signs.
- 3. The Design Guidelines reflect best efforts to interpret and apply standards established by the Americans with Disabilities Act of 1991 and as set forth by the Equal Opportunities Commission and the Department of Justice. The Owner will not be held responsible for the interpretation of ADA Laws by others.
- 4. Notify Owner of any discrepancies in these documents immediately. Do not proceed or allow sub-fabricators to work in those areas until said discrepancies are resolved.
- 5. Conform to the intent of these Design Guidelines. Submit shop drawings to Owner and Architect/Designer for approval prior to fabrication. The submittal shall include the following:
 - 4.a Shop drawings for all sign types including fabrication details, structural details, installation specifications, etc.
 - 4.b Location plans created by Architect
 - 4.c Face layouts for all signs
 - 4.d Samples for all finishes and materials
- 6. Partial or incomplete submittals will be rejected.
- 7. Provide Grade 2 braille on all sign types requiring braille. This braille shall conform to ADA codes and regulations.
- 8. Perform all work in accordance with applicable codes and to the highest standards of trade practice. All sign components are to be straight, square, and true to one another. All material joints and seams are to be fabricated so that joints and seams are unnoticeable unless specified otherwise in these Design Guidelines.
- 9. Prior to commencing any work, review with Owner and Architect/Designer the phasing of work and secure approval from all parties.
- 10. Meet Class III flame spread ratings of 76 to 200, as per applicable code for all interior finish and trim materials.
- 11. Provide and install adequate blocking for all wall hung and wall supported items except for those items that are hung from items not in contract.

- 12. Patch and repair all existing surfaces as required prior to applying new finishes. All openings, voids, or unfinished surfaces created by removal or alteration of existing work shall be closed or patched and finished as necessary to match existing continuous surfaces or new finishes required.
- 13. Install all hangers, channels, rods and other miscellaneous support steel as necessary for the support of suspended equipment (signage). Fasten Supports to the existing structure in such a manner as to not compromise its existing structural integrity or fire rating.
- 14. Keep the site work area(s) clear of unnecessary debris and keep all work area(s) secured when unattended for the duration of the installation period.
- 15. Clean the site of all unnecessary debris and clean all glass, chrome, and any other items before vacating the site and final Owner acceptance.
- 16. Warrant that all merchandise is free of defects in material or workmanship and shall provide Owner with a written warranty to replace or repair any merchandise that fails to conform to above for a period of no less than one (1) year from date of final acceptance.
- 17. Architect/Designer will inspect work after installation and submit a punchlist to the UH Project Manager.

E121

Type C Number Plaque

designLAB



ISSUE	DATE
REFERENCE SET	04.10.2024



Type A Room Plaque Typical with Red Accent (With flexible name insert)

E321

Brené Brown

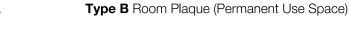
Type A Room Plaque Alternative with Gray Accent. Gray accent applies to entire collection of sign types if used. See Sheet 07 for complete family of Gray Accent plaques

E142

GENDER

RESTROOM


ALL





E102


MECHANICAL



University of Houston Interior Sign Program Sign Program



Types A through E



Type D Clear View Sheet Holder



Type E Restroom Plaque



Type E5 Elevator Identification Plaque



Type E6 Elevator Jamb Floor Level Identification

Type E4 Elevator Cab Interior Identification Plaque

designLAB



ISSUE	DATE
REFERENCE SET	04.10.2024



Type F Stairwell Identification Plaque -Occupant Side




Type F5 Maximum Occupancy Plaque



Type F6 Area of Refuge Plaque -Occupant Side (Unsprinklered Buildings Only)

FIRE DOOR KEEP CLOSED

Type G Miscellaneous Vinyl



Type F1 Stairwell Plaque - Stairwell Side (2 stories or less)


Building 2

Type J Directory (Building) Typical at Entries and Elevators

Cullen College of Engineering



Type F2 Stairwell Plaque - Stairwell Side (3 stories or more)



Type J1 Directory (Department)



In case of fire use

stairs unless

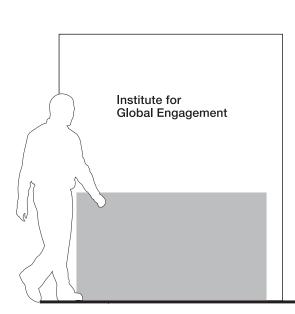
otherwise instructed

Type F3 Elevator Egress Plaque

Type K Suite Entry Vinyl



Type K1 Multi-Tenant Suite Identification Plaque



Type F4 Hallway Egress Plaque

Type K2 Reception Wall Sign (Raised Letters)

Sign Family

University of Houston

Program

Sign

Interior

Types F through K

minor design

ISSUE	DATE
REFERENCE SET	04.10.2024
-	

UNIVERSITY of HOUSTON

GERALD D. HINES COLLEGE OF A BOULD TO SHEET STATES.



ISSUE	DATE
REFERENCE SET	04.10.2024



minor design

ISSUE	DATE		
REFERENCE SET	04.10.202		









NEED ASSISTANCE?

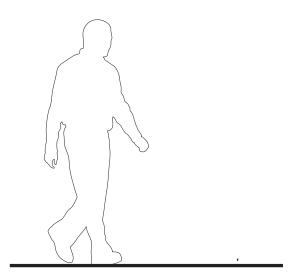
Facilities: call 713.743.4948 Technology: call 713.743.1155

Type O Need Assistance Plaque

(Classroom Side)

Types L through O

← Lecture Hall W122 ↑ Computer Terminal Room W127




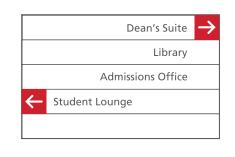
Health 1 Health 2 CAPS Student Health Center **UH Health Family Care Center**

Type L1 Wayfinding Panel


(Wall Mounted, Small)

Connected Buildings





Type L Wayfinding Panel (Suspended)



Type L2 Wayfinding Panel (Wall Mounted, Large) Connected Buildings



Type M2 Flag Sign (Fire Extinguisher)

Type L3 Wayfinding Panel (Wall Mounted) Single Building Maximum five listing



Type N Assistive Listening Plaque (Classroom Side)

E321

Type A Room Plaque

(With flexible name insert)

E141

Brené Brown





designLAB

ISSUE	DATE
REFERENCE SET	04.10.2024


Program




University of Houston Sign Interior (



DATE
04.10.202






Community Health Faculty Offices Skills and Innovation


Type K1 Suite Identification Plaque

← Health 2

CAPS



Type J Directory (Building - Typical at Entries and Elevators)



Type M Flag Sign (Restrooms)



E142

GENDER

RESTROOM

ALL



E143

MOTHERS

ROOM

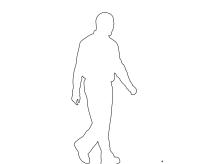
E102

MECHANICAL

Type B Room Plaque (Permanent Use Space)

Type E1 All Gender Restroom Plaque Type E2 Mothers Room Plaque


Type M1 Flag Sign (AED Equipment) **Type M2** Flag Sign (Fire Extinguisher)



Lecture Hall W122

Computer Terminal Room W127

Type L Wayfinding Panel (Suspended)



Health 2

CAPS

College of Nursing

Health 1

Type L1 Wayfinding Panel (Wall Mounted, Small) Connected Buildings

Type L2 Wayfinding Panel (Wall Mounted, Large) Connected Buildings

UH Health Family Care Center

Eve Surgery Center Perioperative Care

Type L3 Wayfinding Panel (Wall Mounted) Single Building Maximum five listing

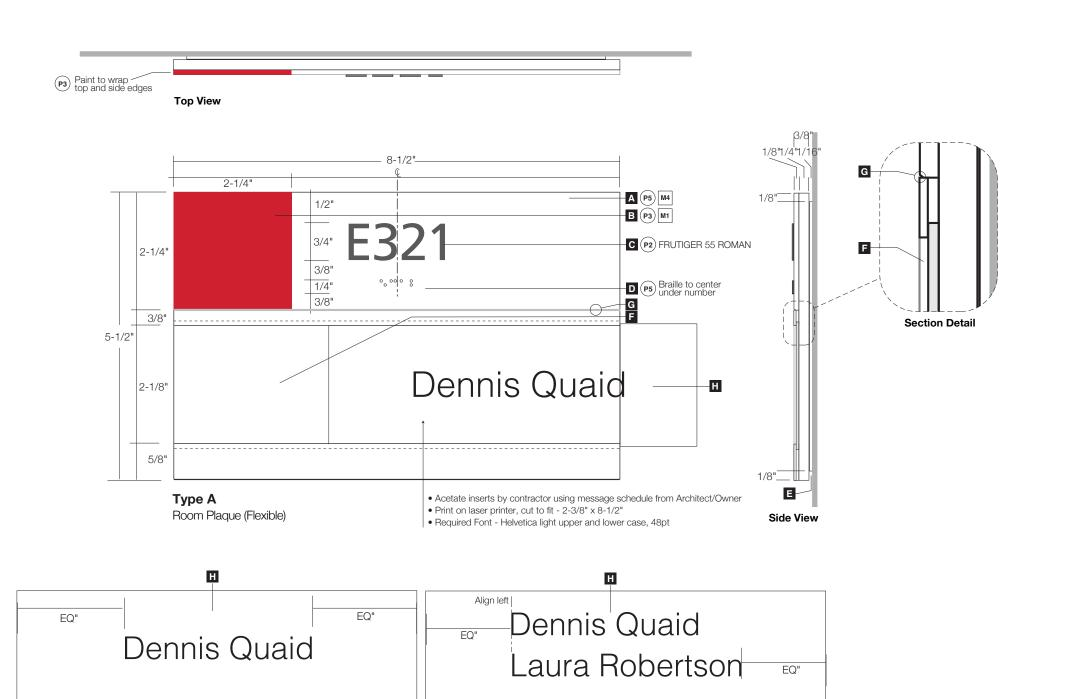
Dean's Suite

Library

Admissions Office

← Student Lounge

Sign Family Gray Accent Option



Acetate insert layout option for shared office

OWNER/DESIGNER TO PROVIDE

☐ Digital files for all artwork (Adobe Illustrator CC)

CONTRACTOR TO PROVIDE:

- Shop drawings
- Face layouts for all signs
- Location Plan
- Paint and Material samples 3-1/2x3-1/2" (Quantity 4)
- Prototype(s) for approval of all sign types

Mounting Guidelines (Wall)

White Vinyl

Installation on glass requires opaque

white vinyl applied on first surface

prior to mounting plaque. Plaque

Sign to mount with VHB

foam tape and silicone

applies to vinyl.

CONTRACTOR TO VERIFY FIELD CONDITIONS

UNIVERSITY of HOUSTON
GERALD D. HINES COLLEGE OF ARCHITECTURE and DESIGN



UNIVERSITY of HOUSTON





University of Houston Interior Sign Program

Material

- 1/8" Thermoform plaque painted [MP32071 White Wonder, satin]. Plaque applied to 1/4" back plate painted [MP32071 White Wonder, satin]
- Acrylic square painted [Matthews MP12602 Scarlata, satin], exposed edges to be painted same color
- Raised letters, graphics painted [Matthews MP10124 Gloomy Grey, satin]
- Braille painted [MP32071 White Wonder, satin]
- 1/16" undersized acrylic spacer plate, painted [MP32071 White Wonder, satin]
- F Clear matte acrylic window
- G Visible seam created by lightly eased edges
- H Acetate Insert

Fabrication Notes

- Light Gray to match Matthews MP03340 Grey Fog, satin
- (P2) Dark Gray to match Matthews MP10124 Gloomy Grey, satin
- (P3) Red to match Matthews MP12602 Scarlata, satin

Paint Colors

- Black to match Matthews MP33764 Black Indigo, satin
- Black to match watthews will do not black indigo, satil
 - White to match Matthews MP32071 White Wonder, sating

Grey Metallic to match Matthews MP18145 Lead Grey Metallic

Blue to match Matthews MP00359 Belize Blue, satin

- M1 Painted Acrylic
- M2 Aluminum
- M3 Vinyl

5-1/2"

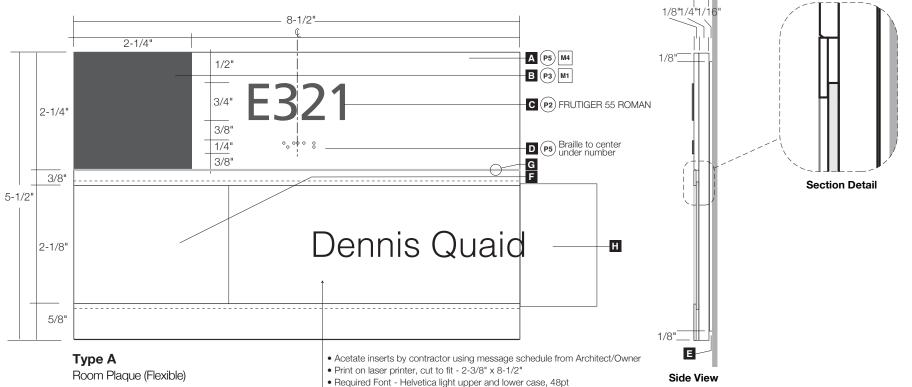
- M4 Thermoform Acrylic
- M5 Stainless Steel

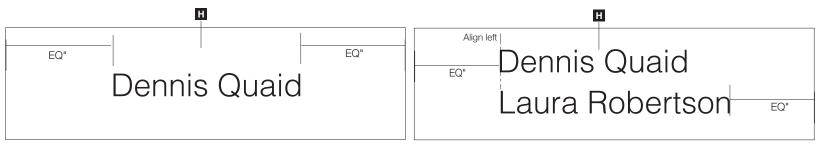
Sign Type

Room Plaque (Flexible Name Insert)

Sheet

Paint to wrap top and side edges Top View





Acetate insert layout option for shared office

OWNER/DESIGNER TO PROVIDE

☐ Digital files for all artwork (Adobe Illustrator CC)

CONTRACTOR TO PROVIDE:

- Shop drawings
- Face layouts for all signs
- Location Plan
- Paint and Material samples
- 3-1/2x3-1/2" (Quantity 4)
- Prototype(s) for approval of all sign types

CONTRACTOR TO VERIFY FIELD CONDITIONS

Mounting Guidelines (Wall)

Installation on glass requires opaque

white vinyl applied on first surface

prior to mounting plaque. Plaque

Sign to mount with VHB

foam tape and silicone

applies to vinyl.



UNIVERSITY of HOUSTON

designLAB





University of Houston

Material

5-1/2"

- 1/8" Thermoform plaque painted [MP32071 White Wonder, satin]. Plaque applied to 1/4" back plate painted [MP32071 White Wonder, satin]
- Acrylic square painted [Matthews MP12602 Scarlata, satin], exposed edges to be painted same color
- Raised letters, graphics painted [Matthews MP10124 Gloomy Grey, satin]
- **D** Braille painted [MP32071 White Wonder, satin]
- 1/16" undersized acrylic spacer plate, painted [MP32071 White Wonder, satin]
- F Clear matte acrylic window
- G Visible seam created by lightly eased edges
- H Acetate Insert

Fabrication Notes

- Light Gray to match Matthews MP03340 Grey Fog, satin
- (P2) Dark Gray to match Matthews MP10124 Gloomy Grey, satin
- Red to match Matthews MP12602 Scarlata, satin

Paint Colors

- Tiod to mator Matthews Wil 12002 Council, Gath
- Black to match Matthews MP33764 Black Indigo, satin
 - White to match Matthews MP32071 White Wonder, sating
- (P6) Blue to match Matthews MP00359 Belize Blue, sating
- Grey Metallic to match Matthews MP18145 Lead Grey Metallic

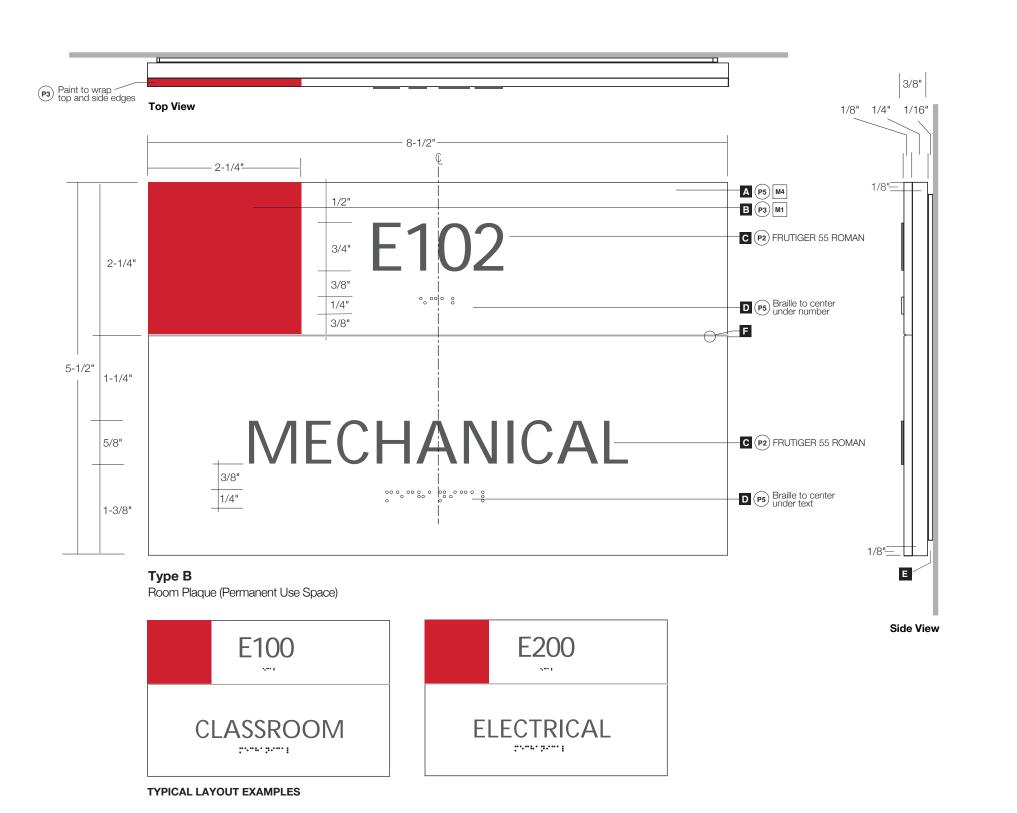
- M1 Painted Acrylic
- M2 Aluminum
- M3 Vinyl
- M4 Thermoform Acrylic
- M5 Stainless Steel

Sign Type

Room Plaque

Alternative with
Gray Accent

Sheet



☐ Digital files for all artwork (Adobe Illustrator CC)

CONTRACTOR TO PROVIDE:

- Shop drawings
- Face layouts for all signs
- Location Plan
- Paint and Material samples 3-1/2x3-1/2" (Quantity 4)
- Prototype(s) for approval of all sign types

CONTRACTOR TO VERIFY FIELD CONDITIONS



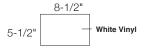
UNIVERSITY of HOUSTON

designLAB

UNIVERSITY of HOUSTON



Mounting Guidelines (Wall) Sign to mount with VHB foam tape and silicone



M1 Painted Acrylic

M5 Stainless Steel

M4 Thermoform Acrylic

M2 Aluminum

M3 Vinyl

Installation on glass requires opaque white vinyl applied on first surface prior to mounting plaque. Plaque applies to vinyl.

University of Houston Program Sign Interior

Fabrication Notes Paint Colors Material

- A 1/8" Thermoform plague painted [MP32071 White Wonder, satin]. Plague applied to 1/4" back plate painted [MP32071 White Wonder, satin].
- Acrylic square painted [Matthews MP12602 Scarlata, satin], exposed edges to be painted same color
- Raised letters, graphics painted [Matthews MP10124 Gloomy Grey, satin]
- Braille painted [MP32071 White Wonder, satin]
- 1/16" undersized acrylic spacer plate, painted [MP32071 White Wonder, satin]
- F Visible seam created by lightly eased edges

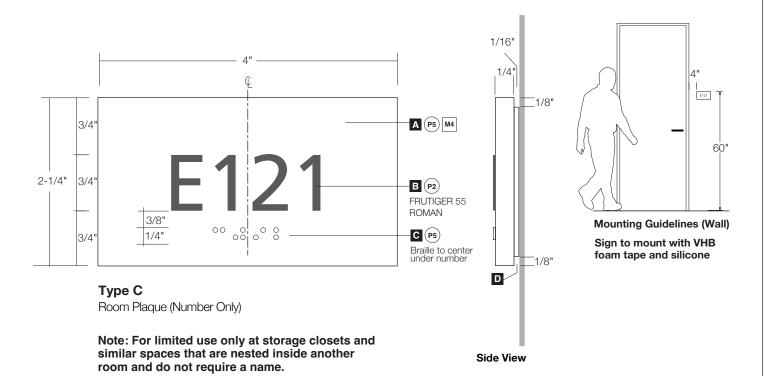
- Light Gray to match Matthews MP03340 Grey Fog, satin
- (P2) Dark Gray to match Matthews MP10124 Gloomy Grey, satin
- Red to match Matthews MP12602 Scarlata, satin
- (P4)
- (P6)
- Black to match Matthews MP33764 Black Indigo, satin White to match Matthews MP32071 White Wonder, satin Blue to match Matthews MP00359 Belize Blue, satin

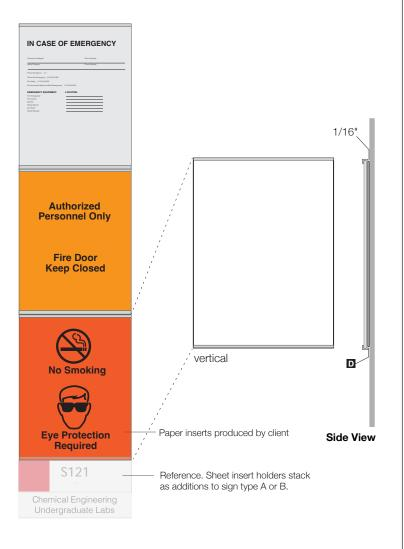
Grey Metallic to match Matthews MP18145 Lead Grey Metallic

- Sign Type
 - В

Room Plaque Permanent Use Space

Sheet





Type D Clear View Sheet Holder

Aluminum sheet holder with clear acrylic lens, sized for an 8-1/2 x 11" vertical sheet.

OWNER/DESIGNER TO PROVIDE

☐ Digital files for all artwork (Adobe Illustrator CC)

CONTRACTOR TO PROVIDE:

- Shop drawings
- Face layouts for all signs
- Location Plan
- Paint and Material samples
- 3-1/2x3-1/2" (Quantity 4)
- Prototype(s) for approval of all sign types

CONTRACTOR TO VERIFY FIELD CONDITIONS

Mounting Guidelines Type D

(Wall - Hallway side) as single

holder or in multiples up to 3

foam tape and silicone

Sheet Holder to mount with VHB



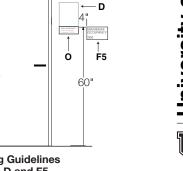
UNIVERSITY of HOUSTON

designLAB

UNIVERSITY of HOUSTON



University of Houston Interior Sign Program



TYPE D Sheet

holder for furniture plan layout

60"

Mounting Guidelines Types O, D and F5 (Interior wall - Occupant side)

Sign to mount with VHB foam tape and silicone

Fabrication Notes Paint Colors

- 1/4" Thermoform plaque painted [MP32071 White Wonder, satin]
- Raised letters, painted [Matthews MP10124 Gloomy Grey, satin]
- c Braille painted [MP32071 White Wonder, satin]
- 1/16" undersized acrylic spacer plate, painted [MP32071 White Wonder, satin]

- Light Gray to match Matthews MP03340 Grey Fog, satin
- Dark Gray to match Matthews MP10124 Gloomy Grey, satin
- (P3) Red to match Matthews MP12602 Scarlata, satin
- (P4) Black to match Matthews MP33764 Black Indigo, satin
- White to match Matthews MP32071 White Wonder, satin
- Blue to match Matthews MP00359 Belize Blue, satin
- Grey Metallic to match Matthews MP18145 Lead Grey Metallic

- M1 Painted Acrylic
- M2 Aluminum
- M3 Vinyl

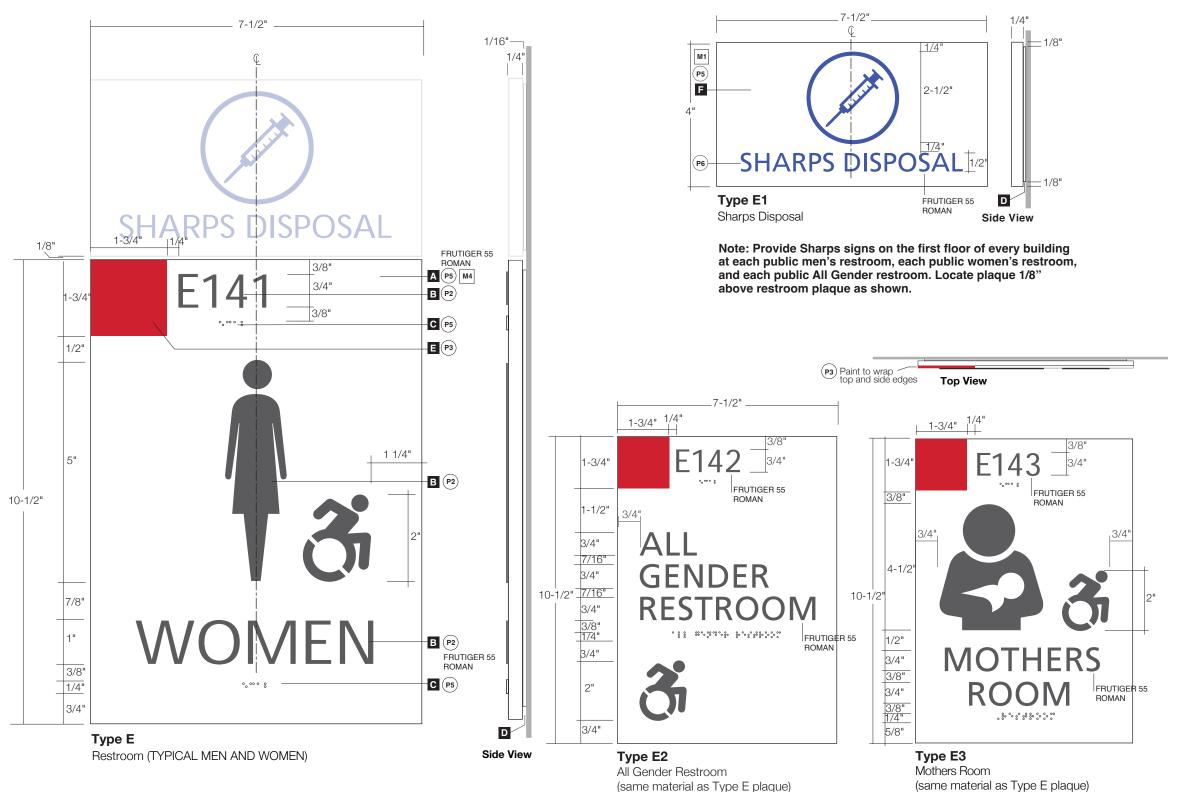
Material

- M4 Thermoform Acrylic
- M5 Stainless Steel

Sign Type C / D

Room Plaque (Number Only) Clear Vew Sheet Holder

Sheet No.



☐ Digital files for all artwork (Adobe Illustrator CC)

CONTRACTOR TO PROVIDE:

- Shop drawings
- Face layouts for all signs
- Location Plan
- Paint and Material samples
- 3-1/2x3-1/2" (Quantity 4)
- Prototype(s) for approval of all sign types

CONTRACTOR TO VERIFY FIELD CONDITIONS



UNIVERSITY of HOUSTON

designLAB

UNIVERSITY of HOUSTON

minor design

Mounting Guidelines (Wall) (Wall - Hallway side) Sign to mount with VHB foam tape and silicone

University of Houston

Fabrication Notes Paint Colors Material

- A 1/4" Thermoform plaque painted [MP32071 White Wonder, satin]
- B Raised letters, graphics painted [Matthews MP10124 Gloomy Grey, satin]
- c Braille painted [MP32071 White Wonder, satin]
- 1/16" undersized acrylic spacer plate, painted [MP32071 White Wonder, satin]
- Acrylic square painted [Matthews MP12602 Scarlata, satin], exposed edges to be painted same color
- 1/14" acrylic plaque, painted [MP32071 White Wonder, satin]. Copy Screenprints to match [Matthews MP00359 Belize Blue, satin]

- (P1) Light Gray to match Matthews MP03340 Grey Fog, sating
- (P2) Dark Gray to match Matthews MP10124 Gloomy Grey, satin
- P3) Red to match Matthews MP12602 Scarlata, satin
- (P4) Black to match Matthews MP33764 Black Indigo, satin
- Black to mater watthews will our of black inage, sati
 - White to match Matthews MP32071 White Wonder, satin

Grey Metallic to match Matthews MP18145 Lead Grey Metallic

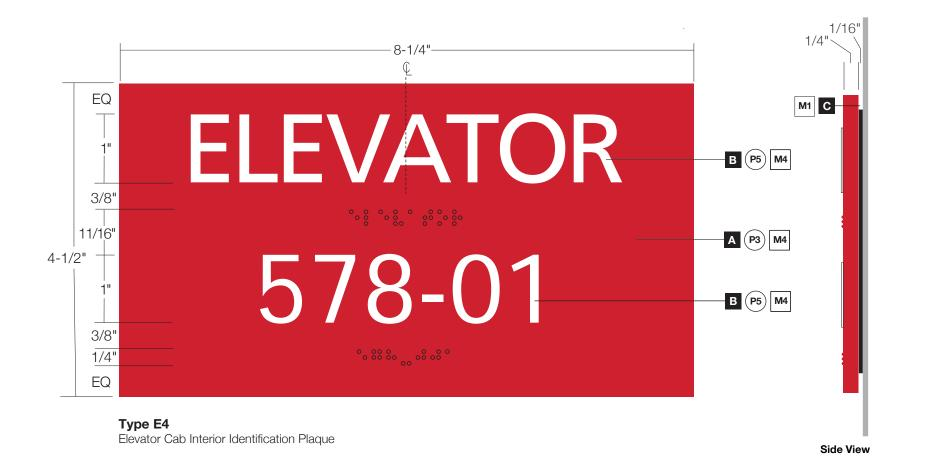
P6 Blue to match Matthews MP00359 Belize Blue, satin

- M1 Painted Acrylic
- M2 Aluminum
- M3 Vinyl
- M4 Thermoform Acrylic
- M5 Stainless Steel

Sign Type E / E1 / E2 / E3

Restroom
Sharps Disposal
All Gender
Mothers Room

Sheet



☐ Digital files for all artwork (Adobe Illustrator CC)

CONTRACTOR TO PROVIDE:

- Shop drawings
- Face layouts for all signs
- Location Plan
- Paint and Material samples 3-1/2x3-1/2" (Quantity 4)
- Prototype(s) for approval of all sign types

CONTRACTOR TO VERIFY FIELD CONDITIONS

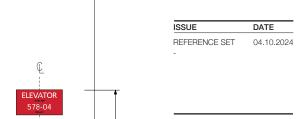
0 0 0 0 0 0 0 0

0 0

M minor design

UNIVERSITY of HOUSTON

designLAB



60"

University of Houston

Mounting Guidelines (Typical)

Mount centered above panel controls, 60" from floor to top of plaque.

Plaque to mount with VHB foam tape and silicone.

Fabrication Notes

- A 1/4" thick, thermoform acrylic plaque painted P3 [MP12602 Scarlata]
- Raised copy and braille. Braille [MP12602 Scarlata, satin], Copy painted P5 [MP32071 White Wonder].
- c 1/16" undersized black acrylic spacer plate

FONT - FRUTIGER 55 ROMAN

Paint Colors

- (P1) Light Gray to match Matthews MP03340 Grey Fog, sating
- (P2) Dark Gray to match Matthews MP10124 Gloomy Grey, satin
- (P3) Red to match Matthews MP12602 Scarlata, satin
- (P4) Black to match Matthews MP33764 Black Indigo, satin
- (P5) White to match Matthews MP32071 White Wonder, satin
- Blue to match Matthews MP00359 Belize Blue, satin
- Grey Metallic to match Matthews MP18145 Lead Grey Metallic

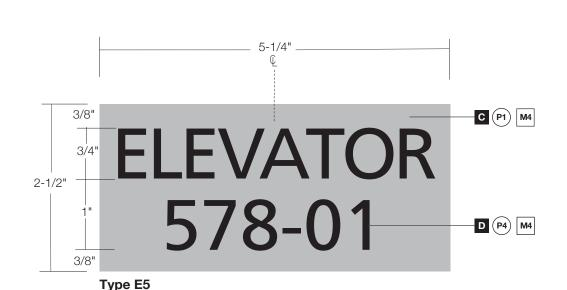
Material

- M1 Painted Acrylic
- M2 Aluminum
- M3 Vinyl
- M4 Thermoform Acrylic
- M5 Stainless Steel


Sign Type **E4**

Elevator Cab Interior Identification Plaque

Sheet



3/8" A P1 M4 - B (P4) [M4] 3/8" 5/8" 1/8" radius



Type E6 Elevator Jamb, Floor Level Identification Plate

☐ Digital files for all artwork (Adobe Illustrator CC)

CONTRACTOR TO PROVIDE:

Shop drawings

■ Face layouts for all signs

Location Plan

Plate 2

E6

Paint and Material samples 3-1/2x3-1/2" (Quantity 4)

■ Prototype(s) for approval of all sign types

CONTRACTOR TO VERIFY FIELD CONDITIONS

E5

minor design

DATE REFERENCE SET

UNIVERSITY of HOUSTON

designLAB

University of Houston Program Interior

Mounting Guidelines (Typical)

60" to Center

E6

Align with top edge of jamb frame.

Plaques to mount flush to wall surface with VHB foam tape and silicone.

Inside jamb - occupant side. Each elevator to receive 2 plates.

Plates to mount with VHB foam tape and silicone.

Fabrication Notes

A 1/8" thick, Thermoform acrylic plate painted P1, [MP03340 Grey Fog]

Plate and braille painted [MP03340 Grey Fog]. Raised copy painted P4, [MP33764 Black Indigo]

c 1/8" thick, Thermoform acrylic plate painted P1, [MP03340 Grey Fog]

Raised copy painted P4, [MP33764 Black Indigo]

Elevator Identification Plaque

FONT - FRUTIGER 55 ROMAN

Paint Colors

Light Gray to match Matthews MP03340 Grey Fog, satin

Dark Gray to match Matthews MP10124 Gloomy Grey, satin

Red to match Matthews MP12602 Scarlata, satin

Black to match Matthews MP33764 Black Indigo, satin

White to match Matthews MP32071 White Wonder, satin

Blue to match Matthews MP00359 Belize Blue, satin

Grey Metallic to match Matthews MP18145 Lead Grey Metallic

Material

M1 Painted Acrylic

M2 Aluminum

M3 Vinyl


M4 Thermoform Acrylic

M5 Stainless Steel

Sign Type E5/E6

Elevator Identification / Elevator Jamb Level Identification

Sheet

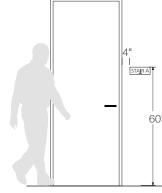


☐ Digital files for all artwork (Adobe Illustrator CC)

CONTRACTOR TO PROVIDE:

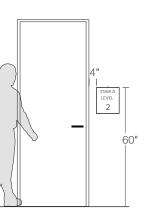
- Shop drawings
- Face layouts for all signs
- Location Plan
- Paint and Material samples
- 3-1/2x3-1/2" (Quantity 4)
- Prototype(s) for approval of all sign types

CONTRACTOR TO VERIFY FIELD CONDITIONS



Mounting Guidelines Type F (Hallway - Occupant Side)

Sign to mount with VHB foam tape and silicone



Mounting Guidelines Type F1 (Stairwell - Stairwell Side)

Sign to mount with VHB foam tape and silicone

UNIVERSITY of HOUSTON



UNIVERSITY of HOUSTON



ISSUE DATE
REFERENCE SET 04.10.2024

University of Houston

A 1/4" Thermoform plaque painted [MP32071 White Wonder, satin]

- B Raised letters, graphics painted [Matthews MP10124 Gloomy Grey, satin]
- c Braille painted [MP32071 White Wonder, satin]

Fabrication Notes

1/16" undersized acrylic spacer plate, painted [MP32071 White Wonder, satin]

Paint Colors

- P1) Light Gray to match Matthews MP03340 Grey Fog, satin
- P2 Dark Gray to match Matthews MP10124 Gloomy Grey, satin
- Red to match Matthews MP12602 Scarlata, satin
- (P4) Black to match Matthews MP33764 Black Indigo, satin
- White to match Matthews MP32071 White Wonder, satin
- Blue to match Matthews MP00359 Belize Blue, satin
- Grey Metallic to match Matthews MP18145 Lead Grey Metallic

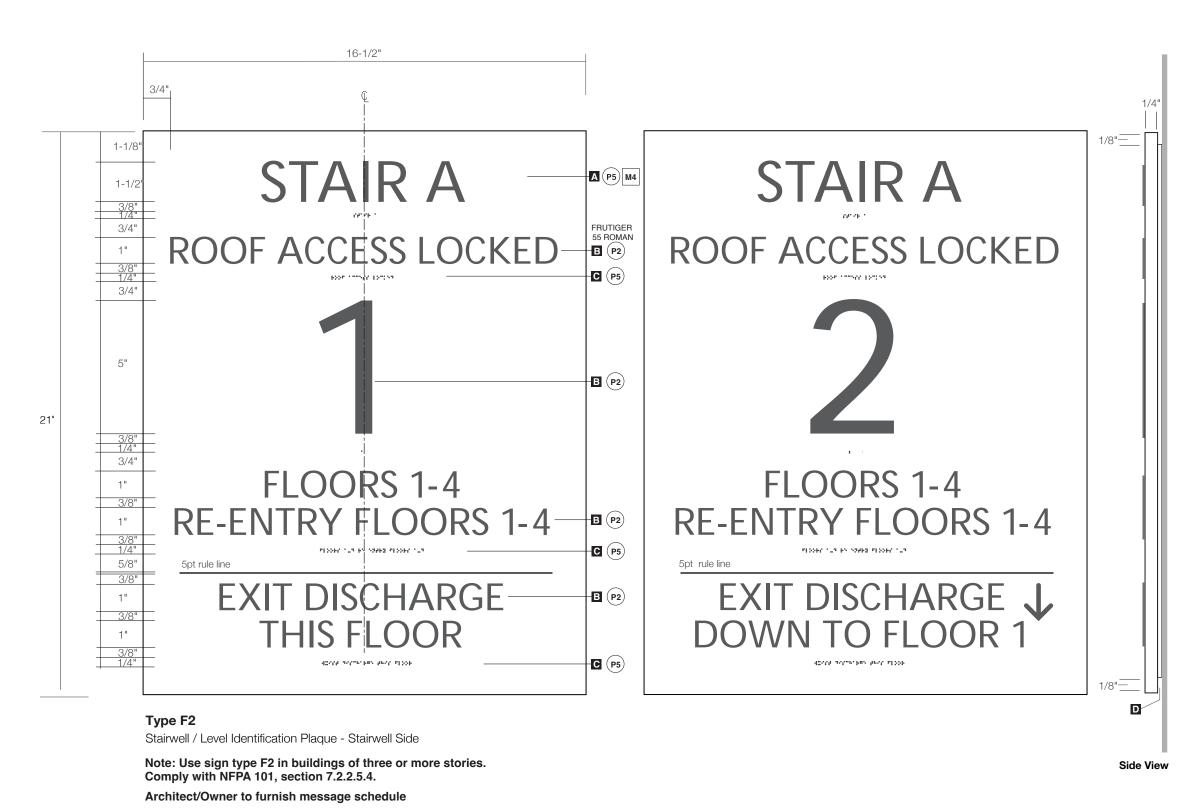
Material

- M1 Painted Acrylic
- M2 Aluminum
- мз Vinyl
- M4 Thermoform Acrylic
- M5 Stainless Steel

Sign Type F / F1

Stairwell ID Plaques Occupant Side Stairwell Side

Sheet

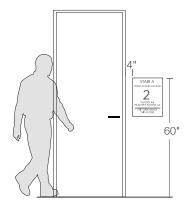


Digital files for all artwork (Adobe Illustrator CC)

CONTRACTOR TO PROVIDE:

- Shop drawings
- Face layouts for all signs
- Location Plan
- Paint and Material samples
- 3-1/2x3-1/2" (Quantity 4)
- Prototype(s) for approval of all sign types

CONTRACTOR TO VERIFY FIELD CONDITIONS



Mounting Guidelines Type F2 (Stairwell - Stairwell side)

Sign to mount with VHB foam tape and silicone

UNIVERSITY of HOUSTON



UNIVERSITY of HOUSTON



DATE REFERENCE SET 04.10.2024

University of Houston Program Sign Interior

Fabrication Notes Paint Colors Material

- A 1/4" Thermoform plaque painted [MP32071 White Wonder, satin] first surface
- B Raised letters and graphics painted [Matthews MP10124 Gloomy Grey, satin]
- c Braille painted [MP32071 White Wonder, satin]
- 1/16" undersized acrylic spacer plate, painted [MP32071 White Wonder, satin]

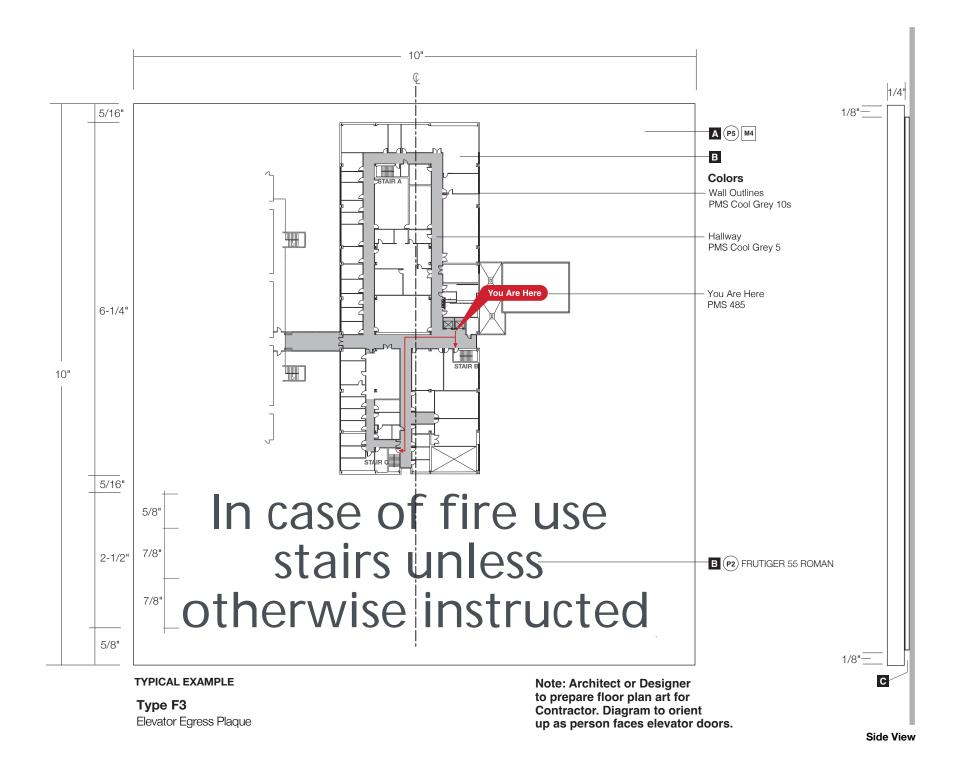
- Light Gray to match Matthews MP03340 Grey Fog, satin
- Dark Gray to match Matthews MP10124 Gloomy Grey, satin
- Red to match Matthews MP12602 Scarlata, satin
- Black to match Matthews MP33764 Black Indigo, satin
- White to match Matthews MP32071 White Wonder, sating
- Blue to match Matthews MP00359 Belize Blue, satin
- **Grey Metallic** to match Matthews MP18145 Lead Grey Metallic

- M1 Painted Acrylic
- M2 Aluminum
- M3 Vinyl
- M4 Thermoform Acrylic
- M5 Stainless Steel

Sign Type F2

Stairwell Plaque (Stairwell Side) 3 or More Floors

Sheet



Digital files for floor plan artwork (Adobe Illustrator CC)

CONTRACTOR TO PROVIDE:

- Shop drawings
- Face layouts for all signs
- Location Plan
- Paint and Material samples
- 3-1/2x3-1/2" (Quantity 4)
- Prototype(s) for approval of all sign types

CONTRACTOR TO VERIFY FIELD CONDITIONS

UNIVERSITY of HOUSTON









(position above

Mounting Guidelines (Wall)

Sign to mount with VHB foam tape and silicone

Fabrication Notes Paint Colors Material

- A 1/4" acrylic plaque painted [MP32071 White Wonder, satin]
- Digital printed graphic and text applied to first surface, satin clear overcoat, mounted to acrylic spacer plate. Graphic colors as indicated
- c 1/16" undersized acrylic spacer plate, painted [MP32071 White Wonder, satin]

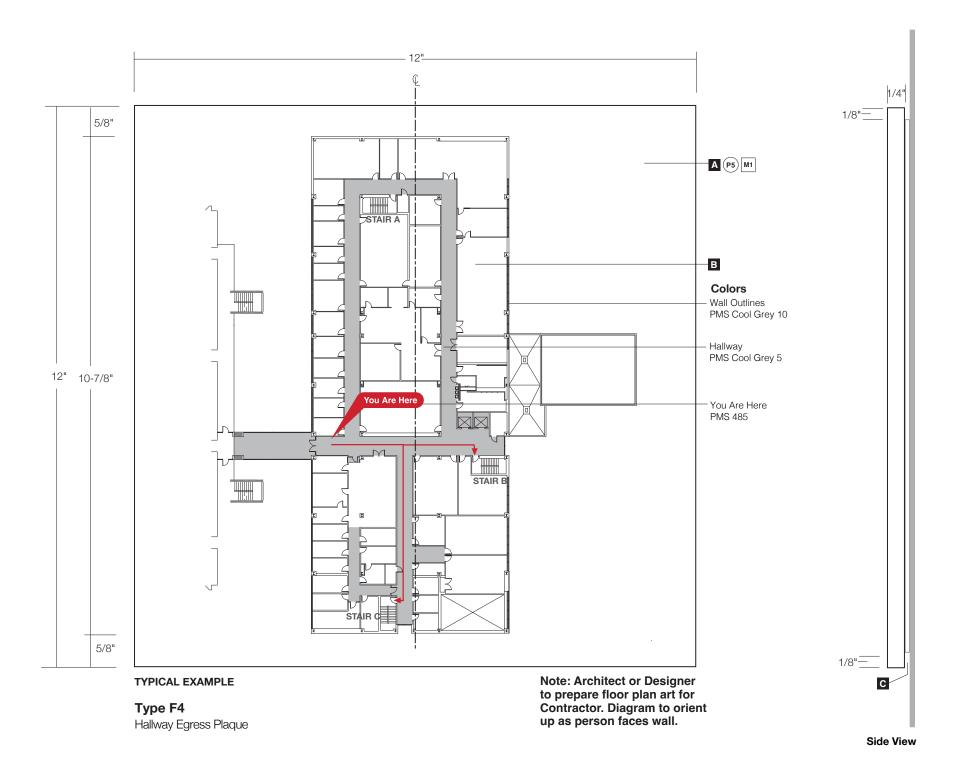
- Light Gray to match Matthews MP03340 Grey Fog, satin
- Dark Gray to match Matthews MP10124 Gloomy Grey, satin
- Red to match Matthews MP12602 Scarlata, satin
- Black to match Matthews MP33764 Black Indigo, satin
- White to match Matthews MP32071 White Wonder, satin
- Blue to match Matthews MP00359 Belize Blue, satin
- Grey Metallic to match Matthews MP18145 Lead Grey Metallic

- M1 Painted Acrylic
- M2 Aluminum
- M3 Vinyl
- M4 Thermoform Acrylic
- M5 Stainless Steel

Sign Type F3

Elevator Egress Plaque

Sheet



Digital files for floor plan artwork (Adobe Illustrator CC)

CONTRACTOR TO PROVIDE:

- Shop drawings
- Face layouts for all signs
- Location Plan
- Paint and Material samples
- 3-1/2x3-1/2" (Quantity 4)
- Prototype(s) for approval of all sign types

CONTRACTOR TO VERIFY FIELD CONDITIONS



UNIVERSITY of HOUSTON



UNIVERSITY of HOUSTON



ISSUE	DATE
REFERENCE SET	04.10.2024

University of Houston Program Sign Interior

Mounting Guidelines (Wall - Hallway) Sign to mount with VHB foam tape and silicone

A 1/4" acrylic plaque painted [MP32071 White Wonder, satin]

Fabrication Notes

B Direct print digital graphic applied to first surface, satin clear overcoat, mounted to acrylic spacer plate. Graphic colors as indicated

c 1/16" undersized acrylic spacer plate, painted [MP32071 White Wonder, satin]

Light Gray to match Matthews MP03340 Grey Fog, satin

Dark Gray to match Matthews MP10124 Gloomy Grey, satin

Red to match Matthews MP12602 Scarlata, satin

Paint Colors

Black to match Matthews MP33764 Black Indigo, satin

White to match Matthews MP32071 White Wonder, satin (P6) Blue to match Matthews MP00359 Belize Blue, satin

Grey Metallic to match Matthews MP18145 Lead Grey Metallic

Material

M1 Painted Acrylic

M2 Aluminum

M3 Vinyl

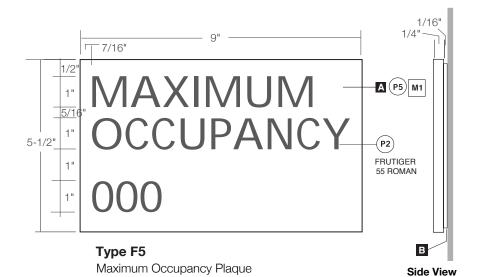
M4 Thermoform Acrylic

M5 Stainless Steel

Sign Type F4

Hallway Egress Plaque

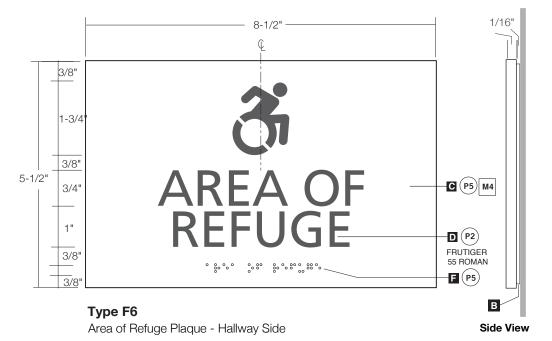
Sheet



Note: Sign type F5 is required in all spaces rated for fifty (50) or more occupants.

Provide one sign per space. Locate prominently on occupant side near an entry door.

Architect/Owner to furnish occupancy count.



Note: For use in non-sprinklered buildings

where required by NFPA.

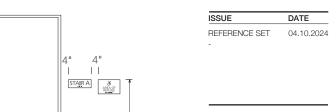
OWNER/DESIGNER TO PROVIDE

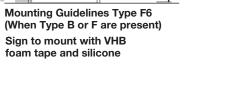
☐ Digital files for all artwork (Adobe Illustrator CC)

CONTRACTOR TO PROVIDE:

- Shop drawings
- Face layouts for all signs
- Location Plan
- Paint and Material samples 3-1/2x3-1/2" (Quantity 4)
- Prototype(s) for approval of all sign types

CONTRACTOR TO VERIFY FIELD CONDITIONS





University of Houston

UNIVERSITY of HOUSTON

designLAB

UNIVERSITY of HOUSTON

minor design

A 1/4" acrylic plaque, painted [MP32071 White Wonder, satin]. Copy Screenprints to match Matthews MP10124 Gloomy Grey, satin]

- 1/16" undersized acrylic spacer plate, painted [MP32071 White Wonder, satin]
- 1/4" Thermoform plaque painted [MP32071 White Wonder, satin]
- Raised letters, graphics painted [Matthews MP10124 Gloomy Grey, satin]
- Braille painted [MP32071 White Wonder, satin]

Fabrication Notes

Paint Colors

(P2) Dark Gray to match Matthews MP10124 Gloomy Grey, satin

Light Gray to match Matthews MP03340 Grey Fog, satin

- 2 and chart to mater material in 10121 chosting chap,
- (P3) Red to match Matthews MP12602 Scarlata, sating
- (P4) Black to match Matthews MP33764 Black Indigo, sating
- White to match Matthews MP32071 White Wonder, satin
- Blue to match Matthews MP00359 Belize Blue, satin
- (P7) Grey Metallic to match Matthews MP18145 Lead Grey Metallic

Material

- M1 Painted Acrylic
- M2 Aluminum
- M3 Vinyl
- M4 Thermoform Acrylic
- M5 Stainless Steel

Sign Type F5 / F6

Maximum Occupancy Plaque

Area of Refuge Plaque

Sheet No.

IFIRE DOOR. KEEP CLOSED.

STAFF ONLY

A B M3

NO EXIT

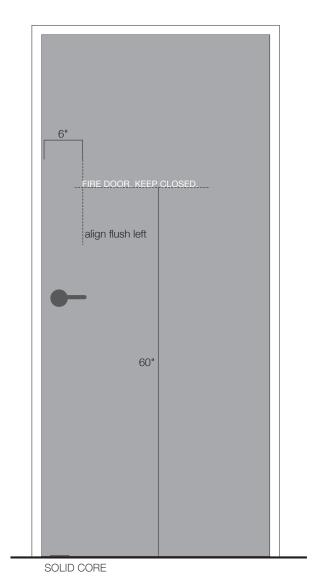
HOURS: 8am to 5pm

LEN THEATRE ACTIVITES THIS POINT.

Type G

Miscellaneous Vinyl (representative examples shown)

Note: Applications will dictate size and color decisions. Default color white. Applications on glass to be white.



OWNER/DESIGNER TO PROVIDE

☐ Digital files for all artwork (Adobe Illustrator CC)

CONTRACTOR TO PROVIDE:

- Shop drawings
- Face layouts for all signs
- Location Plan
- Paint and Material samples
- 3-1/2x3-1/2" (Quantity 4)
- Prototype(s) for approval of all sign types

CONTRACTOR TO VERIFY FIELD CONDITIONS

UNIVERSITY of HOUSTON

designLAB



ISSUE	DATE
REFERENCE SET	04.10.2024

University of Houston Program Interior

Fabrication Notes Paint Colors Material

- A Cut and applied white vinyl, 3M 220 series, first surface
- B Text Helvetica Neue Regular, Upper Case +25pt tracking

- Light Gray to match Matthews MP03340 Grey Fog, satin
- Dark Gray to match Matthews MP10124 Gloomy Grey, satin

White to match Matthews MP32071 White Wonder, sating

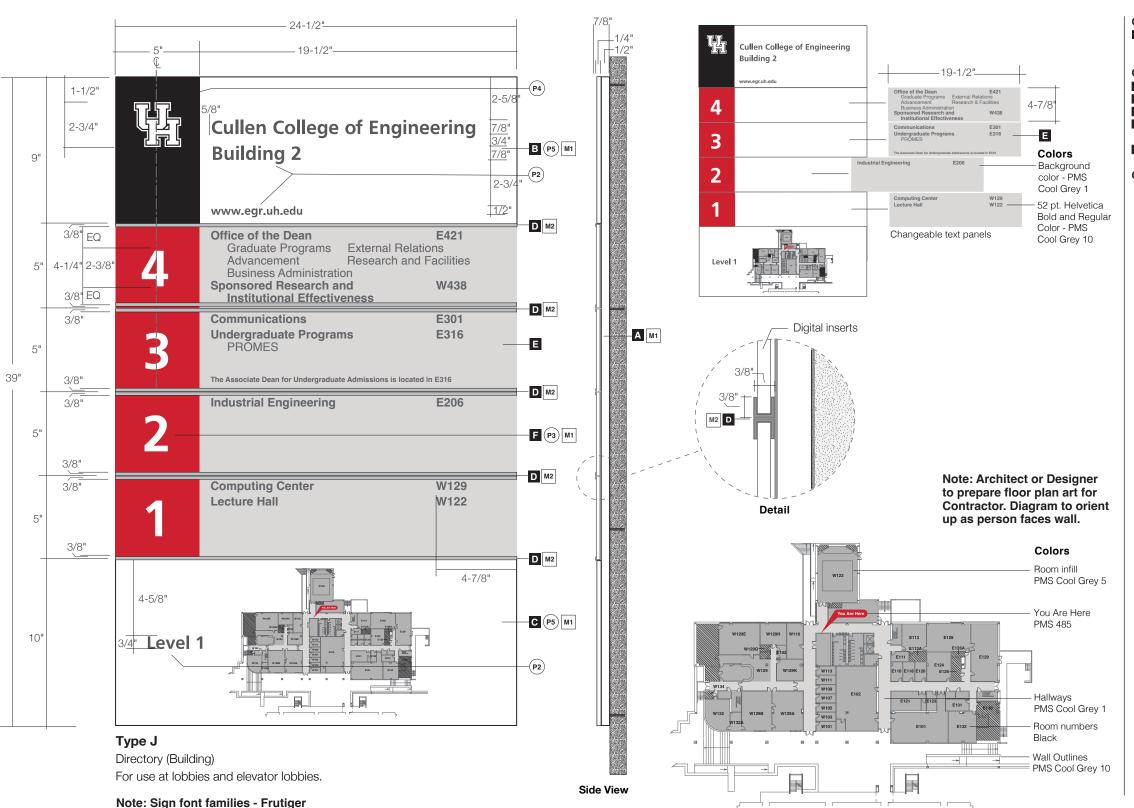
- Red to match Matthews MP12602 Scarlata, satin
- Black to match Matthews MP33764 Black Indigo, satin
- Blue to match Matthews MP00359 Belize Blue, satin
- Grey Metallic to match Matthews MP18145 Lead Grey Metallic

- M1 Painted Acrylic
- M2 Aluminum
- M3 Vinyl
- M4 Thermoform Acrylic
- M5 Stainless Steel

Sign Type

G

Miscellaneous Vinyl



Digital files for floor plan artwork (Adobe Illustrator CC)

CONTRACTOR TO PROVIDE:

- Shop drawings
- Face layouts for all signs
- Location Plan
- Paint and Material samples
- 3-1/2x3-1/2" (Quantity 4)
- Prototype(s) for approval of all sign types

Mounting Guidelines (wall)

foam tape and silicone


CONTRACTOR TO VERIFY FIELD CONDITIONS

UNIVERSITY of HOUSTON



UNIVERSITY of HOUSTON





Sign to pin mount with VHB

University of Houston Program Sign Interior

Fabrication Notes Paint Colors Material

- A 1/2" acrylic back panel painted P5, [MP32071 White Wonder, satin]
- B Header, 3/16" acrylic panel painted [MP32071 White Wonder, satin]. Text screen prints to match P2 [MP10124 Gloomy Grey, satin]. Acrylic accent piece paint black P4, with screen printed white logo

Changeable text panels - Helvetica

- Footer, 3/16" acrylic panel painted P5, [MP32071 White Wonder, satin]. Digital printed graphic applied to first surface, satin clear overcoat, mounted to acrylic back panel with thin mil adhesive
- Aluminum channels to house digital inserts clear anodized finish
- Digital produced inserts printed on 3/16" (5mm) white PVC panel [Sintra].
- Contractor to provide inserts based on Owner/Architect's message schedule 1/4" acrylic; paint P3, [MP12602 Scarlata, satin]. Text screen printed white. Permanently set in aluminum channels

- Light Gray to match Matthews MP03340 Grey Fog, satin
- Dark Gray to match Matthews MP10124 Gloomy Grey, satin

- (P6) Blue to match Matthews MP00359 Belize Blue, satin
- (P2)

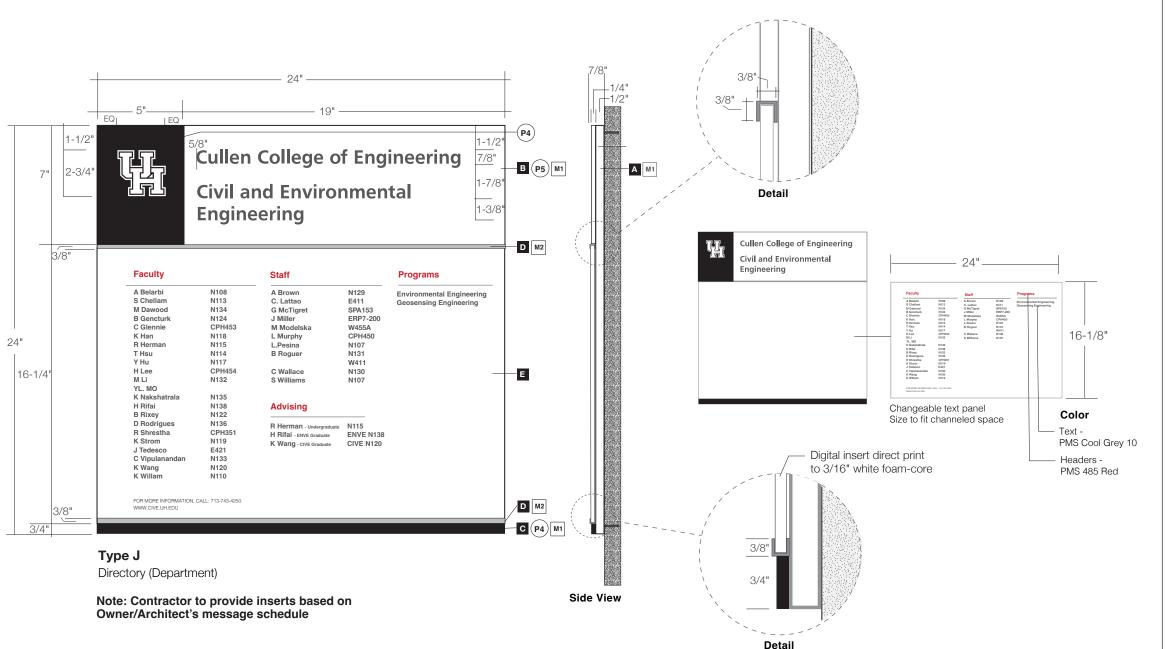
 - Red to match Matthews MP12602 Scarlata, satin
- Black to match Matthews MP33764 Black Indigo, satin
- White to match Matthews MP32071 White Wonder, satin
- **Grey Metallic** to match Matthews MP18145 Lead Grey Metallic

- M1 Painted Acrylic
- M2 Aluminum
- M3 Vinyl
- M4 Thermoform Acrylic
- M5 Stainless Steel

Sign Type

Directory (Building)

Sheet



☐ Digital files for all artwork (Adobe Illustrator CC)

CONTRACTOR TO PROVIDE:

- Shop drawings
- Face layouts for all signs
- Location Plan
- Paint and Material samples
- 3-1/2x3-1/2" (Quantity 4)
- Prototype(s) for approval of all sign types

CONTRACTOR TO VERIFY FIELD CONDITIONS





UNIVERSITY of HOUSTON





unting Guidelines (wall)

Mounting Guidelines (wall)
Sign to pin mount with VHB
foam tape and silicone



Paint Colors Material

- A 1/2" acrylic back panel painted P5, [MP32071 White Wonder, satin]
- Header, 3/16" acrylic panel painted [MP32071 White Wonder, satin]. Text screen prints to match P2 [MP10124 Gloomy Grey, satin]. Acrylic accent piece paint black P4, with screen printed white logo
- C Acrylic footer band painted [MP33764 Black Indigo, satin]
- Aluminum channels to house digital inserts clear anodized finish
- Digital inserts direct print to 3/16" white foam-core

Fabrication Notes

- Light Gray to match Matthews MP03340 Grey Fog, satin
- Dark Gray to match Matthews MP10124 Gloomy Grey, satin
- P3 Red to match Matthews MP12602 Scarlata, satin
- P4 Black to match Matthews MP33764 Black Indigo, satin
- White to match Matthews MP32071 White Wonder, satin

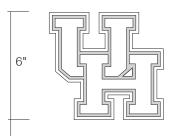
 Blue to match Matthews MP00359 Belize Blue, satin
- Grey Metallic to match Matthews MP18145 Lead Grey Metallic

- M1 Painted Acrylic
- M2 Aluminum
- M3 Vinyl
- M4 Thermoform Acrylic
- M5 Stainless Steel

Sign Type **J1**


Directory (Department)

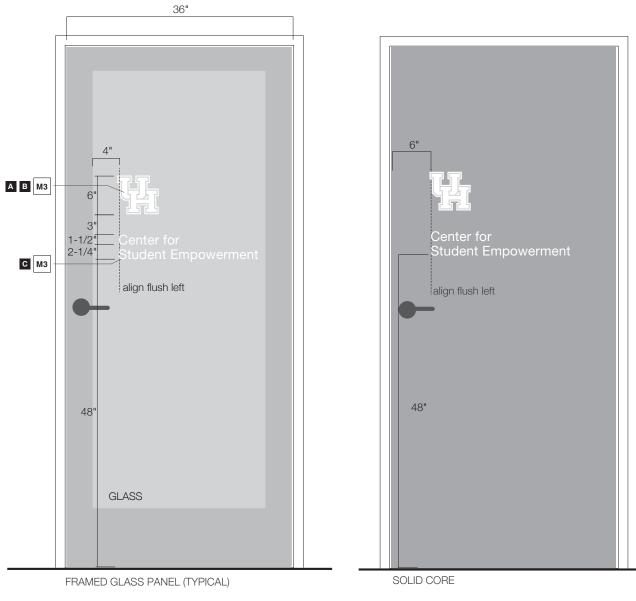
Sheet



1-1/2" Center for

2-1/4" Student Empowerment





Type K Suite Entry Vinyl

Note:

Request UH logo vector file through UH Branding at https://www.uh.edu/marcom/requests/logo/

OWNER/DESIGNER TO PROVIDE

☐ Digital files for all artwork (Adobe Illustrator CC)

CONTRACTOR TO PROVIDE:

- Shop drawings
- Face layouts for all signs
- Location Plan
- Paint and Material samples
- 3-1/2x3-1/2" (Quantity 4) ■ Prototype(s) for approval of all sign types

CONTRACTOR TO VERIFY FIELD CONDITIONS

UNIVERSITY of HOUSTON

designLAB



ISSUE	DATE
REFERENCE SET	04.10.2024

University of Houston Program Sign Interior

Fabrication Notes Paint Colors Material

- A Cut and applied white vinyl, 3M 220 series, first surface
- B UH Lockup
- c Text Helvetica Neue Regular, Title Case

- Light Gray to match Matthews MP03340 Grey Fog, satin Dark Gray to match Matthews MP10124 Gloomy Grey, satin Red to match Matthews MP12602 Scarlata, satin Black to match Matthews MP33764 Black Indigo, satin White to match Matthews MP32071 White Wonder, satin Blue to match Matthews MP00359 Belize Blue, satin Grey Metallic to match Matthews MP18145 Lead Grey Metallic
- M1 Painted Acrylic
- M2 Aluminum
- M3 Vinyl
- M4 Thermoform Acrylic
- M5 Stainless Steel

Sign Type K

Suite Entry

Vinyl

Sheet



Digital files for all artwork (Adobe Illustrator CC)

CONTRACTOR TO PROVIDE:

- Shop drawings
- Face layouts for all signs
- Location Plan
- Paint and Material samples
- 3-1/2x3-1/2" (Quantity 4)
- Prototype(s) for approval of all sign types

CONTRACTOR TO VERIFY FIELD CONDITIONS

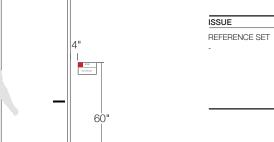


DATE

04.10.2024

UNIVERSITY of HOUSTON

designLAB



Mounting Guidelines (Wall) Sign to mount with VHB foam tape and silicone



Installation on glass requires opaque white vinyl applied on first surface prior to mounting plaque. Plaque applies to vinvl.



A 1/8" Thermoform plaque painted [MP32071 White Wonder, satin]. Plaque applied to 1/4" back plate painted [MP32071 White Wonder, satin]

Acrylic square painted [Matthews MP12602 Scarlata, satin], exposed edges to be painted same color

Raised letters, graphics painted [Matthews MP10124 Gloomy Grey, satin]

Braille painted [MP32071 White Wonder, satin]

1/8" Acrylic plaque painted [MP32071 White Wonder, satin]. Plaque applied to 1/4" back plate

Letters [not raised] screen printed [Matthews MP10124 Gloomy Grey, satin]

G Visible seam created by lightly eased edges

Fabrication Notes

1/16" undersized acrylic spacer plate, painted [MP32071 White Wonder, satin]

Paint Colors

Light Gray to match Matthews MP03340 Grey Fog, satin

(P2) Dark Gray to match Matthews MP10124 Gloomy Grey, satin

Red to match Matthews MP12602 Scarlata, satin

Black to match Matthews MP33764 Black Indigo, satin

White to match Matthews MP32071 White Wonder, satin

Blue to match Matthews MP00359 Belize Blue, satin

Grey Metallic to match Matthews MP18145 Lead Grey Metallic

Material

M1 Painted Acrylic

M2 Aluminum

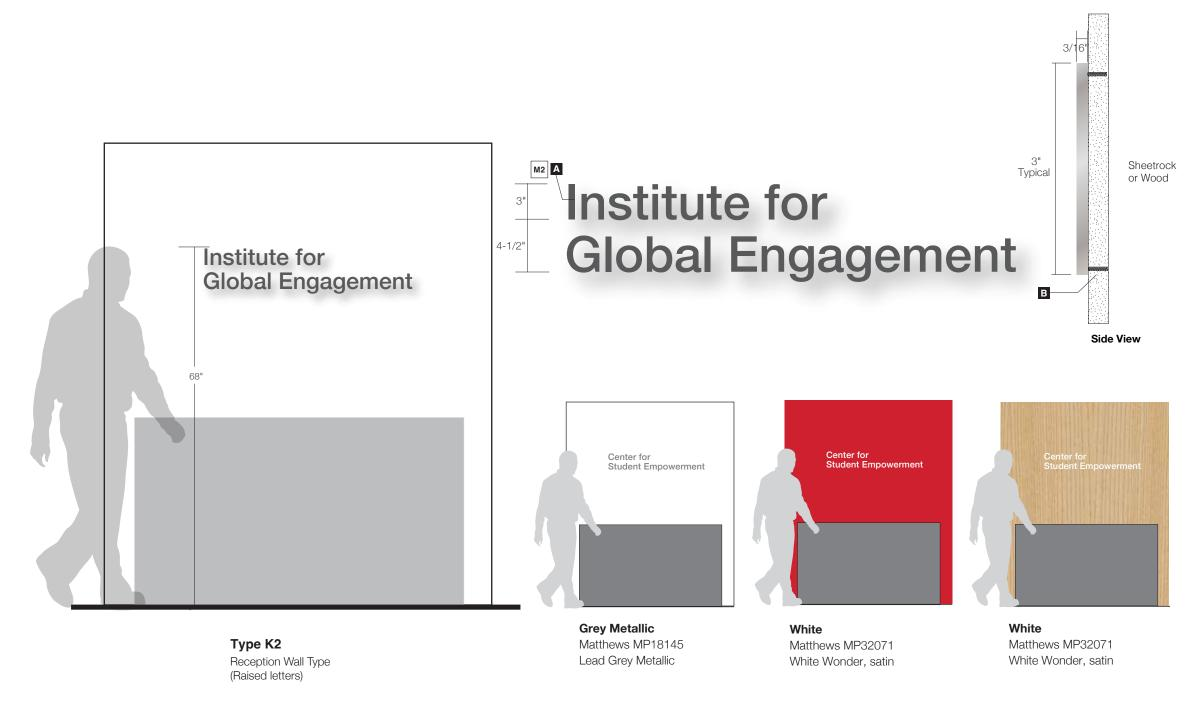
M3 Vinyl

M4 Thermoform Acrylic

M5 Stainless Steel

Sign Type **K**1

Suite Identification Plaque



☐ Digital files for all artwork (Adobe Illustrator CC)

CONTRACTOR TO PROVIDE:

- Shop drawings
- Face layouts for all signs
- Location Plan
- Paint and Material samples
- 3-1/2x3-1/2" (Quantity 4)
- Prototype(s) for approval of all sign types

CONTRACTOR TO VERIFY FIELD CONDITIONS

UNIVERSITY of HOUSTON

designLAB

UNIVERSITY of HOUSTON



REFERENCE SET 04.10.2024

University of Houston Interior Sign Program

Paint Colors

- A Cut aluminum letters painted P7 [MP18145 Lead Gray Metallic] or P6 White Matthews MP32071 White Wonder, satin
- Pin mount and silicone to vertical surface flush to surface
- Font Helvetica Neue Medium, Title case

Fabrication Notes

- (P1) Light Gray to match Matthews MP03340 Grey Fog, satin
- (P2) Dark Gray to match Matthews MP10124 Gloomy Grey, satin
- (P3) Red to match Matthews MP12602 Scarlata, sating
- (P4) Black to match Matthews MP33764 Black Indigo, satin
- White to match Matthews MP32071 White Wonder, satin
- Blue to match Matthews MP00359 Belize Blue, satin
- Grey Metallic to match Matthews MP18145 Lead Grey Metallic

- M1 Painted Acrylic
- anned Acry
- M2 Aluminum
- мз Vinyl

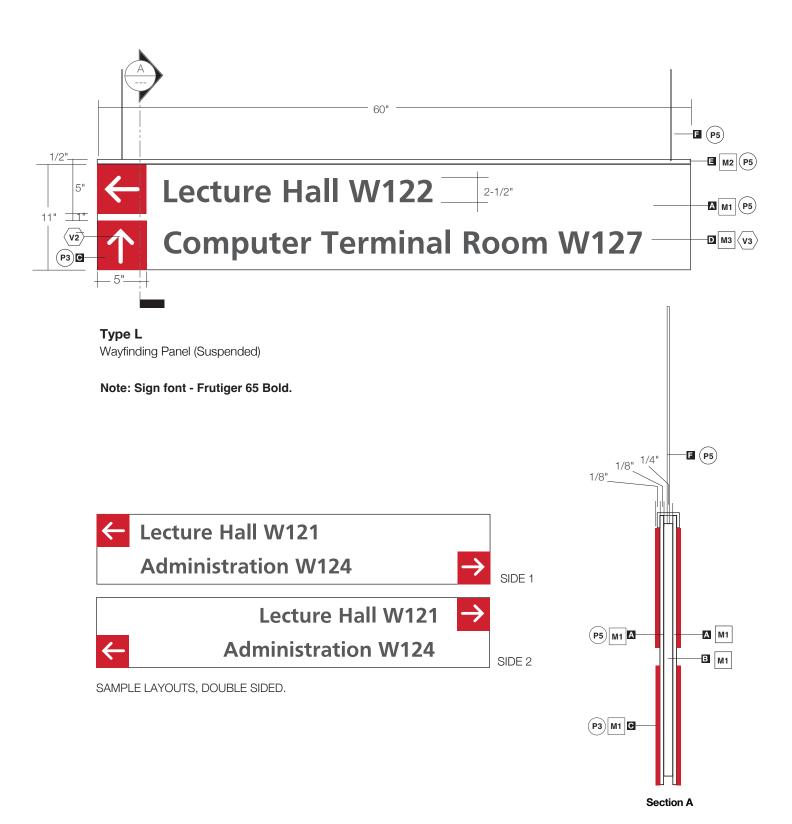
Material

- M4 Thermoform Acrylic
- M5 Stainless Steel

Sign Type **K2**

Reception Wall Type

Sheet






☐ Digital files for all artwork (Adobe Illustrator CC)

CONTRACTOR TO PROVIDE:

- Shop drawings
- Face layouts for all signs
- Location Plan
- Paint and Material samples
- 3-1/2x3-1/2" (Quantity 4)
- Prototype(s) for approval of all sign types



UNIVERSITY of HOUSTON





ISSUE	DATE
REFERENCE SET	04.10.2024

University of Houston Program Interior

A 1/8" acrylic panels painted [MP32071 White Wonder, satin]. Panels double sided.

B 1/4" thick acrylic center panel, edges painted [MP32071 White Wonder, satin]

1/8" thick acrylic square painted [Matthews MP12602 Scarlata, satin]

Vinyl text, 3M 220 Series Dark Grey

Fabrication Notes

1/2" aluminum U channel for structure painted [MP32071 White Wonder, satin]

Mounting rod painted [MP32071 White Wonder, satin]

Paint Colors

Light Gray to match Matthews MP03340 Grey Fog, satin

Dark Gray to match Matthews MP10124 Gloomy Grey, satin

Red to match Matthews MP12602 Scarlata, satin

Black to match Matthews MP33764 Black Indigo, satin

White to match Matthews MP32071 White Wonder, satin

Blue to match Matthews MP00359 Belize Blue, satin Grey Metallic to match Matthews MP18145 Lead Grey Metallic Material

M1 Painted Acrylic

M2 Aluminum

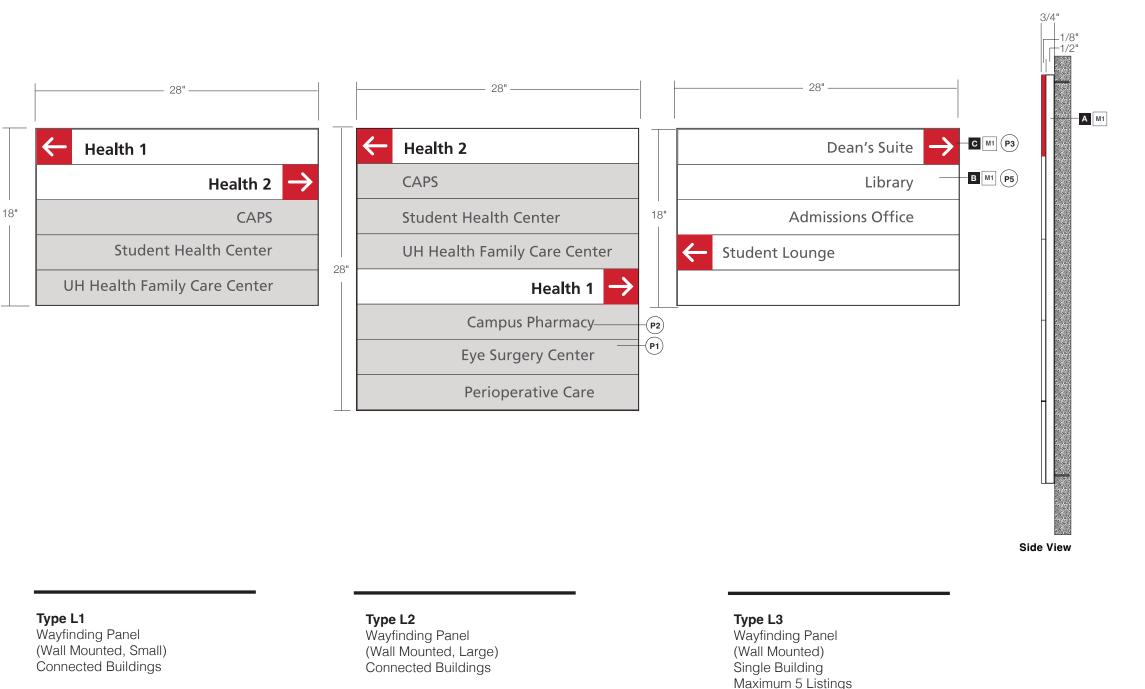
M3 Vinyl

M4 Thermoform Acrylic

M5 Stainless Steel

Sign Type

Wayfinding Panel (Suspended)



☐ Digital files for all artwork (Adobe Illustrator CC)

CONTRACTOR TO PROVIDE:

Shop drawings

Face layouts for all signs

Location Plan

Paint and Material samples

3-1/2x3-1/2" (Quantity 4)
■ Prototype(s) for approval of all sign types

CONTRACTOR TO VERIFY FIELD CONDITIONS


UNIVERSITY of HOUSTON

designLAB

UNIVERSITY of HOUSTON



ISSUE	DATE
REFERENCE SET	04.10.2024



Mounting Guidelines (wall)
Sign to pin mount with VHB
foam tape and silicone

University of Houston Interior Sign Program

Fabrication Notes

- A 1/2" acrylic back panel painted P5, [MP32071 White Wonder, satin]
- B 1/8" acrylic panel painted [MP32071 White Wonder, satin]. Text screen prints to match P2 [MP10124 Gloomy Grey, satin]
- Accent square painted [Matthews MP12602 Scarlata, satin], exposed edges to be painted same color
- D Text Frutiger Roman and 65 Bold, Title Case

Paint Colors

- (P1) Light Gray to match Matthews MP03340 Grey Fog, satin
- P2) Dark Gray to match Matthews MP10124 Gloomy Grey, sating
- (P3) Red to match Matthews MP12602 Scarlata, sating
- (P4) Black to match Matthews MP33764 Black Indigo, sating
 - White to match Matthews MP32071 White Wonder, satin
- Blue to match Matthews MP00359 Belize Blue, sating
- Grey Metallic to match Matthews MP18145 Lead Grey Metallic

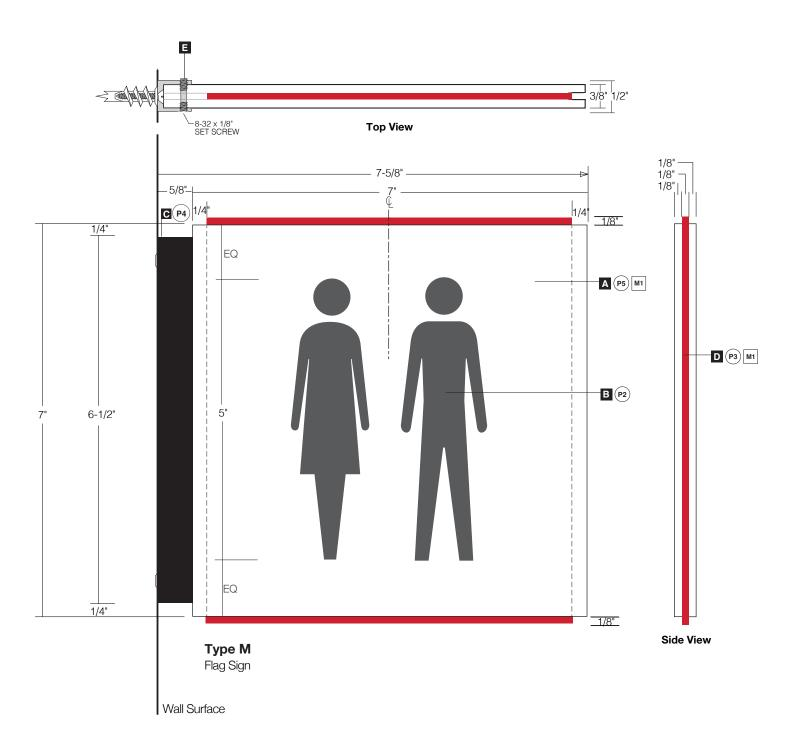
Material

- M1 Painted Acrylic
- M2 Aluminum
- M3 Vinyl
- M4 Thermoform Acrylic
- M5 Stainless Steel

Sign Type L1 / L2 / L3

Wayfinding Panels (Wall Mount)

Sheet



Fabrication Notes

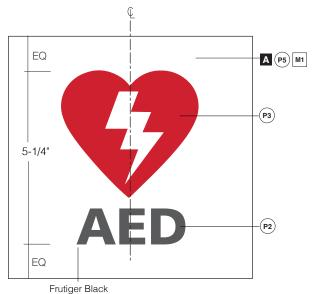
A 1/8" acrylic plaque, painted [MP32071 White Wonder, satin]

B Screen printed graphics painted to match indicated colors (2 sides)

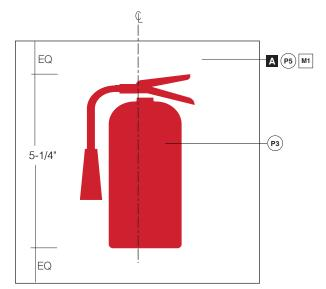
1/8" acrylic center panel painted to match [MP12602 Scarlata, satin]

5/8" aluminum channel painted to match [MP33764 Black Indigo, satin]

Sign panels placed in channel and held with set screws, flush when tightened



M1 Face Layout - Alt.



M2 Face Layout - Alt.

Paint Colors

(P2)

(P6)

Note: Provide M2 flag signs in close proximity to fire extinguishers that are located (1) on the normal path of exit travel in public hallways and (2) in laboratories and workshops. M2 flag signs are generally not necessary in electrical and other rooms.

UH Project Manager to confirm proposed locations of fire extinguishers, AED devices and related flag signs with UH Fire Marshal Office.

Light Gray to match Matthews MP03340 Grey Fog, satin

Black to match Matthews MP33764 Black Indigo, satin

White to match Matthews MP32071 White Wonder, satin

Grey Metallic to match Matthews MP18145 Lead Grey Metallic

Blue to match Matthews MP00359 Belize Blue, satin

Red to match Matthews MP12602 Scarlata, satin

Dark Gray to match Matthews MP10124 Gloomy Grey, satin

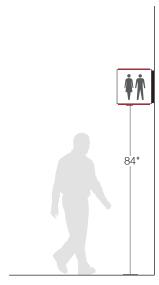
OWNER/DESIGNER TO PROVIDE

Digital files for all artwork (Adobe Illustrator CC)

CONTRACTOR TO PROVIDE:

- Shop drawings
- Face layouts for all signs
- Location Plan
- Paint and Material samples
- 3-1/2x3-1/2" (Quantity 4)
- Prototype(s) for approval of all sign types

CONTRACTOR TO VERIFY FIELD CONDITIONS



Mounting Guidelines (Wall)

Material

M3 Vinyl

M1 Painted Acrylic

M5 Stainless Steel

M4 Thermoform Acrylic

M2 Aluminum

Sign assembly attaches to surface with anchor bolts suitable for wall material

UNIVERSITY of HOUSTON



UNIVERSITY of HOUSTON



DATE REFERENCE SET 04.10.2024

University of Houston Program Sign Interior

Sign Type

M/M1/M2

Flag Signs

Sheet

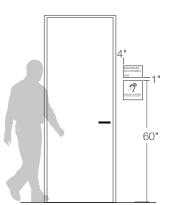


☐ Digital files for all artwork (Adobe Illustrator CC)

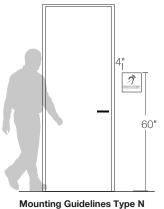
CONTRACTOR TO PROVIDE:

- Shop drawings
- Face layouts for all signs
- Location Plan
- Paint and Material samples
- 3-1/2x3-1/2" (Quantity 4)
- Prototype(s) for approval of all sign types

CONTRACTOR TO VERIFY FIELD CONDITIONS



Mounting Guidelines Type N and F5 (Classroom Side) Signs to mount with VHB foam tape and silicone



Mounting Guidelines Type (Classroom Side)

Sign to mount with VHB foam tape and silicone

UNIVERSITY of HOUSTON

GERALD D. HINES COLLEGE OF ARCHITECTURE and DESI



UNIVERSITY of HOUSTON



ISSUE DATE
REFERENCE SET 04.10.2024

University of Houston Interior Sign Program

A 1/4" Thermoform plaque painted [MP32071 White Wonder, satin]

B Raised letters, graphics painted [Matthews MP10124 Gloomy Grey, satin]

c Braille painted [MP32071 White Wonder, satin]

Fabrication Notes

1/16" undersized acrylic spacer plate, painted [MP32071 White Wonder, satin]

Paint Colors

(P1) Light Gray to match Matthews MP03340 Grey Fog, satin

P2 Dark Gray to match Matthews MP10124 Gloomy Grey, satin

Red to match Matthews MP12602 Scarlata, satin

Tiod to materi Matthews Wil 12002 Goanata, Gath

Black to match Matthews MP33764 Black Indigo, satin

Blue to match Matthews MP00359 Belize Blue, satin

Grey Metallic to match Matthews MP18145 Lead Grey Metallic

White to match Matthews MP32071 White Wonder, satin

Material

M1 Painted Acrylic

M2 Aluminum

M3 Vinyl

M4 Thermoform Acrylic

M5 Stainless Steel

Sign Type

N

Assistive Listening Plaque

Sheet



Note: UH Project Manager to verify phone numbers prior to fabrication.

NEED ASSISTANCE?

Facilities: call 713.743.4948

Technology: call 832.842.2999

UH at Sugar Land

UH PROJECT MANAGER TO VERIFY PHONE NUMBERS PRIOR TO FABRICATION

UH at Katy

UH PROJECT MANAGER TO VERIFY PHONE NUMBERS PRIOR TO FABRICATION

NEED ASSISTANCE?

Facilities: call 713,743,4948

Technology: call 832.842.2311

Note: Provide "Need Assistance?" signs at 1) general purpose classrooms controlled and scheduled by the University Registrar and 2) classrooms controlled by individual colleges and departments.

For classrooms controlled by colleges and departments, consult with the UH Project Manager to obtain the correct Technology phone number, which will be different from the number for general purpose classrooms.

vertical vertical Vertical Side View Paper inserts produced by Architect or Owner NEED ASSISTANCE? Fadilities: call 713,743,4948 Technology: call 713,743,1155 Time a D

Type D

Clear View Sheet Holder of Classrooms

Aluminum sheet holder sized for an 8 1/2 x 11" vertical sheet. Clear acrylic lens face

Note: Provide Type D sheet holders with "Need Assistance" Plaques. Architect or Owner to provide floor plan inserts at all classrooms and lecture halls.

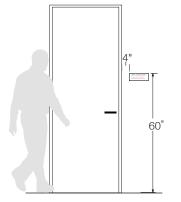
OWNER/DESIGNER TO PROVIDE

☐ Digital files for all artwork (Adobe Illustrator CC)

CONTRACTOR TO PROVIDE:

- Shop drawings
- Face layouts for all signs
- Location Plan
- Paint and Material samples
- 3-1/2x3-1/2" (Quantity 4)
 Prototype(s) for approval of all sign types

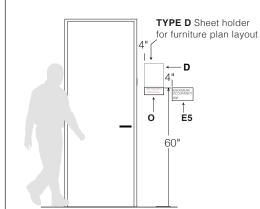
CONTRACTOR TO VERIFY FIELD CONDITIONS



Mounting Guidelines (Typical) (Interior wall - Classroom Side)

Sign to mount with VHB foam tape and silicone

Note: Type O plaque should NOT be applied to glass side panels when present. Placement should be within close proximity to entry door as space allows.



Mounting Guidelines Types E5, D and O (Interior wall - Classroom side)

Signs to mount with VHB foam tape and silicone

University of Houston Interior Sign Program

UNIVERSITY of HOUSTON

designLAB

minor design

DATE 04.10.2024

Fabrication Notes

- A 1/4" acrylic plaque painted [MP32071 White Wonder, satin]
- B Digital applied text Color Match P2 and P3 as indicated
- c 1/16" undersized acrylic spacer plate, painted [MP32071 White Wonder, satin]

Paint Colors

- Light Gray to match Matthews MP03340 Grey Fog, satin
- Dark Gray to match Matthews MP10124 Gloomy Grey, satin
- Red to match Matthews MP12602 Scarlata, satin
- P4) Black to match Matthews MP33764 Black Indigo, sating
- White to match Matthews MP32071 White Wonder, satin
- Blue to match Matthews MP00359 Belize Blue, sating
- Grey Metallic to match Matthews MP18145 Lead Grey Metallic

- M1 Painted Acrylic
- M2 Aluminum
- M3 Vinyl

Material

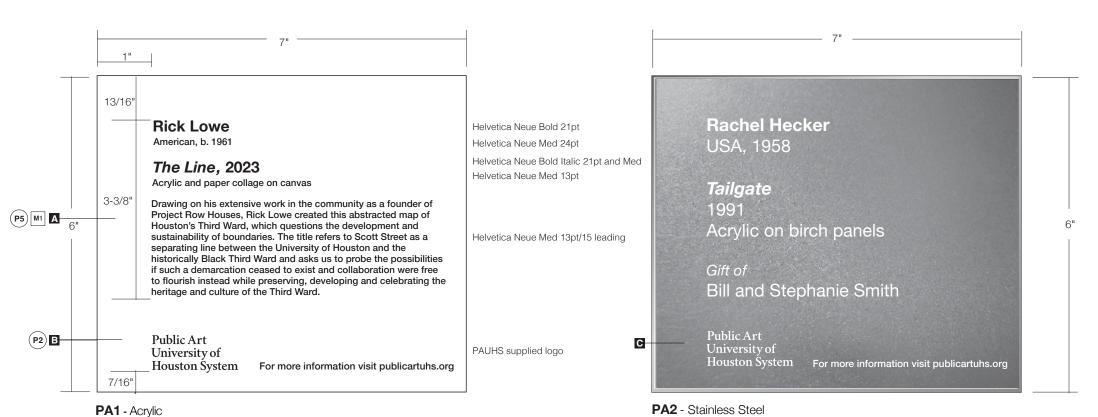
- M4 Thermoform Acrylic
- M5 Stainless Steel

Sign Type

Need Assistance

Plaque

eet



PA2 - Stainless Steel

Note: Choice of material and location of sign to be determined in consultation

with Public Art of the University of **Houston System. (PAUHS)**

PAUHS to supply artist information and interpretive paragragh, if any.

OWNER/DESIGNER TO PROVIDE

Digital files for all artwork (Adobe Illustrator CC)

CONTRACTOR TO PROVIDE:

- Shop drawings
- Face layouts for all signs
- Location Plan
- Paint and Material samples
- 3-1/2x3-1/2" (Quantity 4) ■ Prototype(s) for approval of all sign types

CONTRACTOR TO VERIFY FIELD CONDITIONS

UNIVERSITY of HOUSTON

designLAB

UNIVERSITY of HOUSTON



Mounting Guidelines (Wall)

Plaque to mount to wall surface in location determined by Owner.

Acrylic mount with VHB foam tape and silicone. Stainless steel mount with VHB tape and silicone or pin mount with VHB foam tape and silicone as determined by location.

ISSUE	DATE
REFERENCE SET	04.10.2024

Program **University of Houston** Sign Interior

Fabrication Notes Paint Colors Material

- A Acrylic plaque, 3/16" thick, gently beveled edges, painted white. P5, [MP32071 White Wonder, satin]
- B Screen printed text, gray. P2 [MP10124 Gloomy Grey, satin]
- Stainless steel plate, 1/8" thick, etched and infill white. Light non-directional finish. Eased edges

- Light Gray to match Matthews MP03340 Grey Fog, satin
- Dark Gray to match Matthews MP10124 Gloomy Grey, satin

Grey Metallic to match Matthews MP18145 Lead Grey Metallic

- Red to match Matthews MP12602 Scarlata, satin
- Black to match Matthews MP33764 Black Indigo, satin
- White to match Matthews MP32071 White Wonder, satin
- Blue to match Matthews MP00359 Belize Blue, satin

- M1 Painted Acrylic
- M2 Aluminum
- M3 Vinyl
- M4 Thermoform Acrylic
- M5 Stainless Steel

Sign Type PA1/PA2

Public Art Plaques

Sheet



Type R1Donor Recognition Plaque



Type R1aRecognition Plaque, alternative example

John and Mary Donor Science Center

Type R2

Donor Recognition Cut Letters



Single Name, Landscape (preferred orientation)

Type R3Individual Tribute Plaque (Landscape)



Multiple Names

Type R3aGroup Tribute Plaque (Portrait)

Faculty Lounge

Gift of

Maconda Brown O'Connor, Ph.D

Suzanne O'Connor

Christopher Smith

Suzanne Robertson, PH.D

Lynn Phillips

Multiple Names

Type R4 Group Don


Group Donor Recognition Plaque (Portrait)



Multiple Names

Type R4a

Group Donor Plaque, alternative example



Type R5Standard Donor Wall



Type R6Donor Story Plaque

designLAB

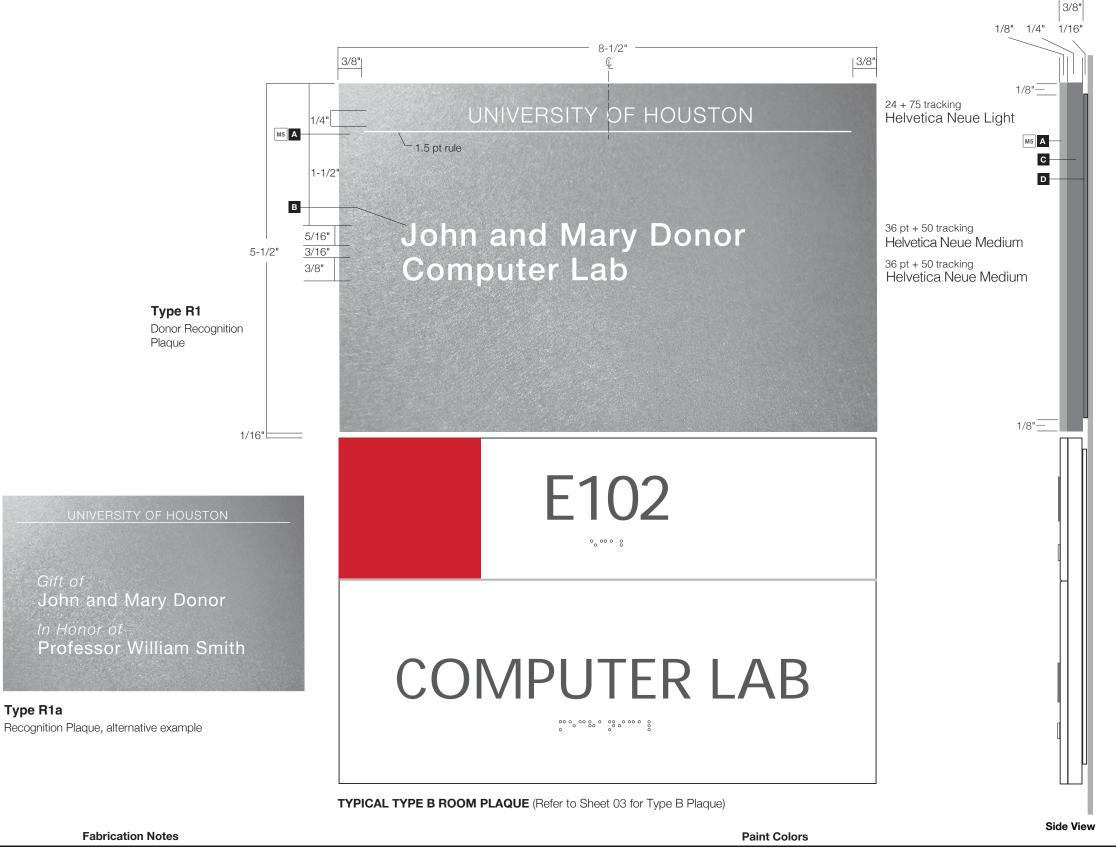
UNIVERSITY of HOUSTON



DATE
04.10.2024

University of Houston Interior Sign Program

Sign Type R
Donor
Recognition



A 1/8" thick stainless steel plaque. Light non-directional finish

1/4" acrylic spacer plate, edges painted metallic grey [MP18145 Lead Gray Metallic]

1/16" undersized back spacer plate, painted metallic grey [MP18145 Lead Gray Metallic]

B Copy etched and infilled white

Face plate epoxy to spacer plate.

Fonts - Helvetica Neue Regular, Light, Light Italic

OWNER/DESIGNER TO PROVIDE

Digital files for all artwork (Adobe Illustrator CC)

CONTRACTOR TO PROVIDE:

- Shop drawings
- Face layouts for all signs
- Location Plan
- Paint and Material samples
- 3-1/2x3-1/2" (Quantity 4)
- Prototype(s) for approval of all sign types

CONTRACTOR TO VERIFY FIELD CONDITIONS

UNIVERSITY of HOUSTON



UNIVERSITY of HOUSTON





Mounting Guidelines (wall) DONOR RECOGNITION PLAQUE Typr R1 and R1a GIFT to above standard Type B plaque. Sign to mount with VHB foam tape and silicone



Material

Light Gray to match Matthews MP03340 Grey Fog, satin

Black to match Matthews MP33764 Black Indigo, satin

Blue to match Matthews MP00359 Belize Blue, satin

White to match Matthews MP32071 White Wonder, satin

Grey Metallic to match Matthews MP18145 Lead Grey Metallic

Red to match Matthews MP12602 Scarlata, satin

Dark Gray to match Matthews MP10124 Gloomy Grey, satin

M1 Painted Acrylic

M2 Aluminum

M3 Vinyl

M4 Thermoform Acrylic

M5 Stainless Steel

Sign Type R1 / R1a

Donor Recognition Plaque

John and Mary Donor Science Center

SINGLE LINE ARRANGEMENT

John and Mary Donor Science Center

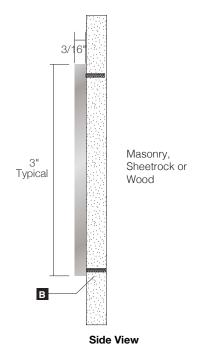
MULTIPLE LINE ARRANGEMENT

Type R2

Fabrication Notes

Donor Recognition Cut Letters

Note: 3" letter height is standard. Architect/Designer may propose larger letter sizes for architectural and visibility considerations in locations such as entry lobbies and other large, multi-height spaces. Larger letter sizes require approval of University Architect. Copy to be upper and lowercase.



Paint Colors

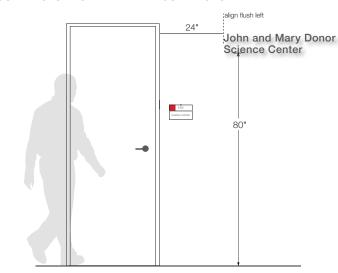
OWNER/DESIGNER TO PROVIDE

☐ Digital files for all artwork (Adobe Illustrator CC)

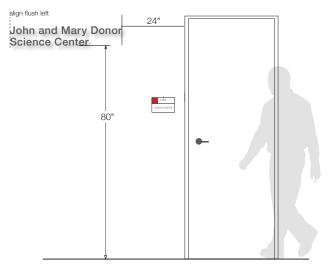
CONTRACTOR TO PROVIDE:

- Shop drawings
- Face layouts for all signs
- Location Plan
- Paint and Material samples 3-1/2x3-1/2" (Quantity 4)
- Prototype(s) for approval of all sign types

CONTRACTOR TO VERIFY FIELD CONDITIONS



Typical installation at named rooms. Lettersize may be larger in other applications



Mounting Guidelines
Letters to pin mount with VHB foam

PACILITIES PLANNING and CONSIRUCTION

UNIVERSITY of HOUSTON

designLAB



ISSUE	DATE
REFERENCE SET	04.10.2024

University of Houston

Cut aluminum letters painted P7 [MP18145 Lead Gray Metallic] or other Gray Metallic for contrast

Pin mount and silicone to vertical surface - flush to surface

Font - Helvetica Neue Medium, + 25pt spacing, Title case

(P1) Light Gray to match Matthews MP03340 Grey Fog, satin

Dark Gray to match Matthews MP10124 Gloomy Grey, satin

Red to match Matthews MP12602 Scarlata, satin

Black to match Matthews MP33764 Black Indigo, satin

Mhite to match Matthews MP32071 White Wonder, sating

Blue to match Matthews MP00359 Belize Blue, satin

Grey Metallic to match Matthews MP18145 Lead Grey Metallic

Material

M1 Painted Acrylic

M2 Aluminum

M3 Vinyl

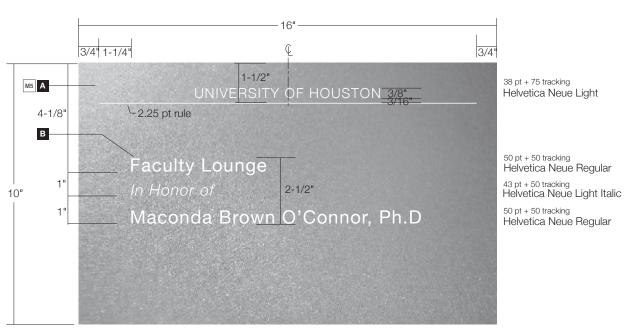
M4 Thermoform Acrylic

M5 Stainless Steel


Sign Type R2

Donor Recognition
Cut Letters

Sheet



Type R3 - Individual Tribute Plaque (Landscape)



Type R3a - Group Tribute Plague (Portrait)

3/8" M5 A С Masonry. Sheetrock or Wood Side View

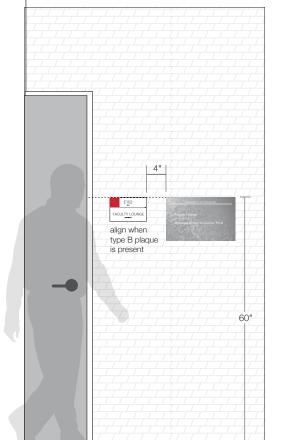
OWNER/DESIGNER TO PROVIDE

☐ Digital files for all artwork (Adobe Illustrator CC)

CONTRACTOR TO PROVIDE:

- Shop drawings
- Face layouts for all signs
- Location Plan
- Paint and Material samples 3-1/2x3-1/2" (Quantity 4)
- Prototype(s) for approval of all sign types

CONTRACTOR TO VERIFY FIELD CONDITIONS



Mounting Guidelines (wall) Plaque to pin mount with VHB foam tape and silicone

UNIVERSITY of HOUSTON

designLAB

UNIVERSITY of HOUSTON



ISSUE	DATE
REFERENCE SET	04.10.2024
-	

University of Houston Program Sign Interior

- A Stainless steel face plate, 1/8" thick, light non-directional finish.
- B Copy etched and infilled white

Fabrication Notes

© 3/8" acrylic spacer plate, edges painted metallic grey [MP18145 Lead Gray Metallic] Face plate pin mount and epoxy to spacer plate

Paint Colors

- Light Gray to match Matthews MP03340 Grey Fog, satin
- (P2) Dark Gray to match Matthews MP10124 Gloomy Grey, satin
- Red to match Matthews MP12602 Scarlata, satin
- (P4) Black to match Matthews MP33764 Black Indigo, satin
 - White to match Matthews MP32071 White Wonder, satin
- (P6) Blue to match Matthews MP00359 Belize Blue, satin
- Grey Metallic to match Matthews MP18145 Lead Grey Metallic

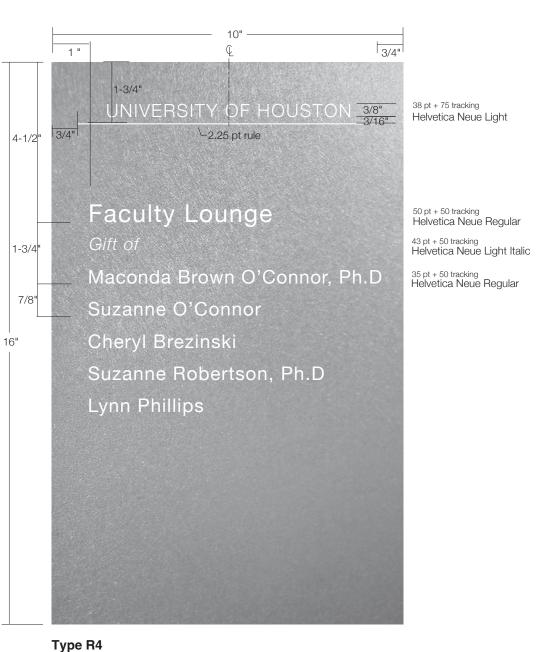
Material

- M1 Painted Acrylic
- M2 Aluminum
- M3 Vinyl
- M4 Thermoform Acrylic
- M5 Stainless Steel

Sign Type R3 / R3a

Individual/Group Tribute Plaques


Sheet



Group Donor Plaque



Type R4a Group Donor Plaque, alternative example



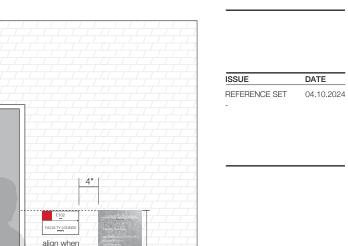
☐ Digital files for all artwork (Adobe Illustrator CC)

CONTRACTOR TO PROVIDE:

- Shop drawings
- Face layouts for all signs
- Location Plan
- Paint and Material samples
- 3-1/2x3-1/2" (Quantity 4) ■ Prototype(s) for approval of all sign types

type B plaque

CONTRACTOR TO VERIFY FIELD CONDITIONS



UNIVERSITY of HOUSTON

designLAB

UNIVERSITY of HOUSTON

minor design

Mounting Guidelines (wall) Plaque to pin mount with VHB foam

Type R4 - Group Donor Plaque

Fabrication Notes Paint Colors A Stainless steel face plate, 1/8" thick, light non-directional finish. B Copy etched and infilled white © 3/8" acrylic spacer plate, edges painted metallic grey [MP18145 Lead Gray Metallic] Face plate pin mount and epoxy to spacer plate

Light Gray to match Matthews MP03340 Grey Fog, satin

Dark Gray to match Matthews MP10124 Gloomy Grey, satin

Red to match Matthews MP12602 Scarlata, satin

Black to match Matthews MP33764 Black Indigo, satin

White to match Matthews MP32071 White Wonder, satin Blue to match Matthews MP00359 Belize Blue, satin

Grey Metallic to match Matthews MP18145 Lead Grey Metallic

Material

M1 Painted Acrylic

tape and silicone

- M2 Aluminum
- M3 Vinyl
- M4 Thermoform Acrylic
- M5 Stainless Steel

Sign Type R4 / R4a

University of Houston


Program

Sign

Interior

Group Donor Plaque

Sheet



Digital files for all artwork (Adobe Illustrator CC)

CONTRACTOR TO PROVIDE:

- Shop drawings
- Face layouts for all signs
- Location Plan
- Paint and Material samples
- 3-1/2x3-1/2" (Quantity 4)
- Prototype(s) for approval of all sign types

CONTRACTOR TO VERIFY FIELD CONDITIONS

designLAB

UNIVERSITY of HOUSTON

UNIVERSITY of HOUSTON



ISSUE	DATE
REFERENCE SET	04.10.2024

Mounting Guidelines (wall) Sign unit pin mounts to wall surface with VHB foam tape and silicone

University of Houston Program Sign Interior

Advancement.

A 1/4" acrylic panels with 1/8" square channels between panel. Channels created by spaced application

of face panels to backer panel. Panels painted [MP32071 White Wonder, satin]

Header text cut aluminum letters 3/16" thick, painted [MP10124 Gloomy Grey] Font - Helvetica Neue Medium, upper and lower case

C Donor listings screen printed to match [MP10124 Gloomy Grey] Font - Helvetica Neue Regular, upper and lower case

Fabrication Notes

1/2" acrylic backer panel with painted face and edges [MP32071 White Wonder, satin]

Sign unit pin mounts to wall surface with VHB foam tape and silicone

Light Gray to match Matthews MP03340 Grey Fog, satin

Paint Colors

(P2) Dark Gray to match Matthews MP10124 Gloomy Grey, satin

Red to match Matthews MP12602 Scarlata, satin

(P4) Black to match Matthews MP33764 Black Indigo, satin

(P5) White to match Matthews MP32071 White Wonder, satin (P6) Blue to match Matthews MP00359 Belize Blue, satin

Grey Metallic to match Matthews MP18145 Lead Grey Metallic

M1 Painted Acrylic

M2 Aluminum

M3 Vinyl

Material

M4 Thermoform Acrylic

M5 Stainless Steel

Sign Type **R5**

Standard Donor Wall

Sheet



Type R6Donor Story Plaque

Masonry, Sheetrock or Wood **Side View**

OWNER/DESIGNER TO PROVIDE

☐ Digital files for all artwork (Adobe Illustrator CC)

CONTRACTOR TO PROVIDE:

- Shop drawings
- Face layouts for all signs
- Location Plan
- Paint and Material samples 3-1/2x3-1/2" (Quantity 4)
- Prototype(s) for approval of all sign types

CONTRACTOR TO VERIFY FIELD CONDITIONS

UNIVERSITY of HOUSTON

GERALD D. HINES COLLEGE OF ARCHITECTURE and DESIGN



UNIVERSITY of HOUSTON



ISSUE	DATE
BEFERENCE SET	04 10 2024

Mounting Guidelines (wall)
Plaque to pin mount with VHB foam
tape and silicone



University of Houston

A 1/2" aluminum plate painted to match [MP18145 Lead Gray Metallic]

B Copy screen printed white

Fabrication Notes

c Photo digital printed on white 1/16" aluminum panel and applied to plate

Panel to pin mount with VHB tape and silicone to wall surface

Font - Helvetica Neue Regular and Bold

Paint Colors

Light Gray to match Matthews MP03340 Grey Fog, satin

(P2) Dark Gray to match Matthews MP10124 Gloomy Grey, satin

B II / / M III MD40000 0 II II

(P3) Red to match Matthews MP12602 Scarlata, satin

(P4) Black to match Matthews MP33764 Black Indigo, satin

(P5) White to match Matthews MP32071 White Wonder, satin

P6 Blue to match Matthews MP00359 Belize Blue, satin

Grey Metallic to match Matthews MP18145 Lead Grey Metallic

Material

M1 Painted Acrylic

M2 Aluminum

M3 Vinyl

M4 Thermoform Acrylic

M5 Stainless Steel

Sign Type **R6**

Donor Story Plaque

Sheet

