

# **User Registration Guide**

You will receive a welcome email from Business@Amazon.com

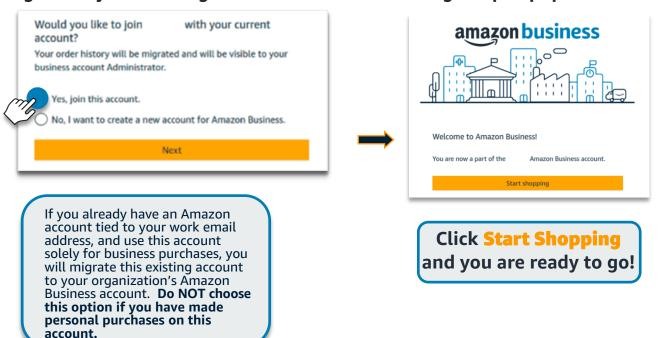
Click Sign In or Get Started to begin registration. Find the scenario below that applies to you and follow the steps provided to complete registration.

### Scenario 1 Email Address is New to Amazon amazon business amazon business amazon business Password assistance Authenticating your Create new password Enter the email address or mobile phone number request associated with your Amazon account. We'll ask for this password whenever you Sign-In. Email or mobile phone number One Time Password will be sent to you via email Passwords must be at least 6 characters. Re-enter password Enter email address that Save changes and Sign-In welcome email was sent to Resend OTP

#### Scenario 2

Email address is currently tied to an Amazon.com account Convert existing account to an Amazon Business account

Sign in to your existing Amazon.com account using the pre-populated email

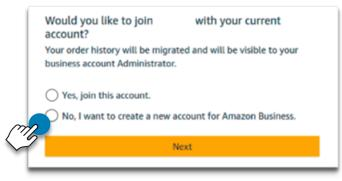




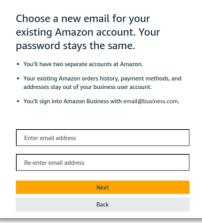
### Scenario 3

# Email address is currently tied to an Amazon.com account **Create a separate business user account**

## Sign in to your existing Amazon.com account using the pre-populated email



If you have an existing Amazon account tied to your work email and use this account for business and personal purchases, we will separate your personal order history from your work email. The email you designate at this time will be used to access your previous account moving forward, including order history, saved payments, and shipping addresses.





### Scenario 4

# Existing Single User Amazon Business Account

